



WFP'S KEY ACHIEVEMENTS TOWARDS ZERO HUNGER




WFP's impact on the 795 MILLION* undernourished people in the world

The most vulnerable were assisted directly by WFP...

76.7 MILLION PEOPLE in 81 countries

1.6 MILLION through Trust-fund projects



...and more people **benefitted** from this **assistance**...

For example, we can estimate that

1.8 MILLION PEOPLE


were trained in areas of nutrition and food security or were connected to local markets



..while our work to **help national governments** will impact many more..

in countries such as India and Peru for example, WFP participated in the design of programmes expected to benefit more than

30 MILLION PEOPLE



WFP'S KEY ACHIEVEMENTS TOWARDS ZERO HUNGER

Focus on women and children

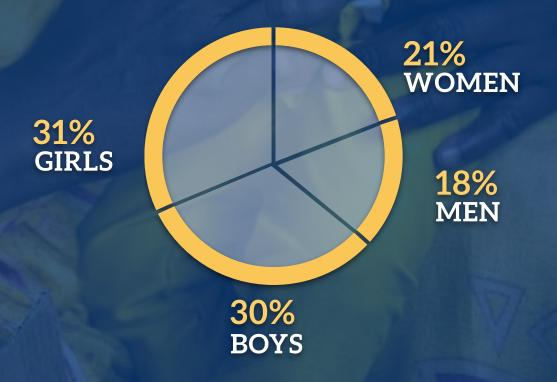
Children remained the primary focus of WFP's support, accounting for

61%

of total recipients of food assistance.

Women and children together accounted for

82%



WFP'S KEY ACHIEVEMENTS TOWARDS ZERO HUNGER

Key outcomes



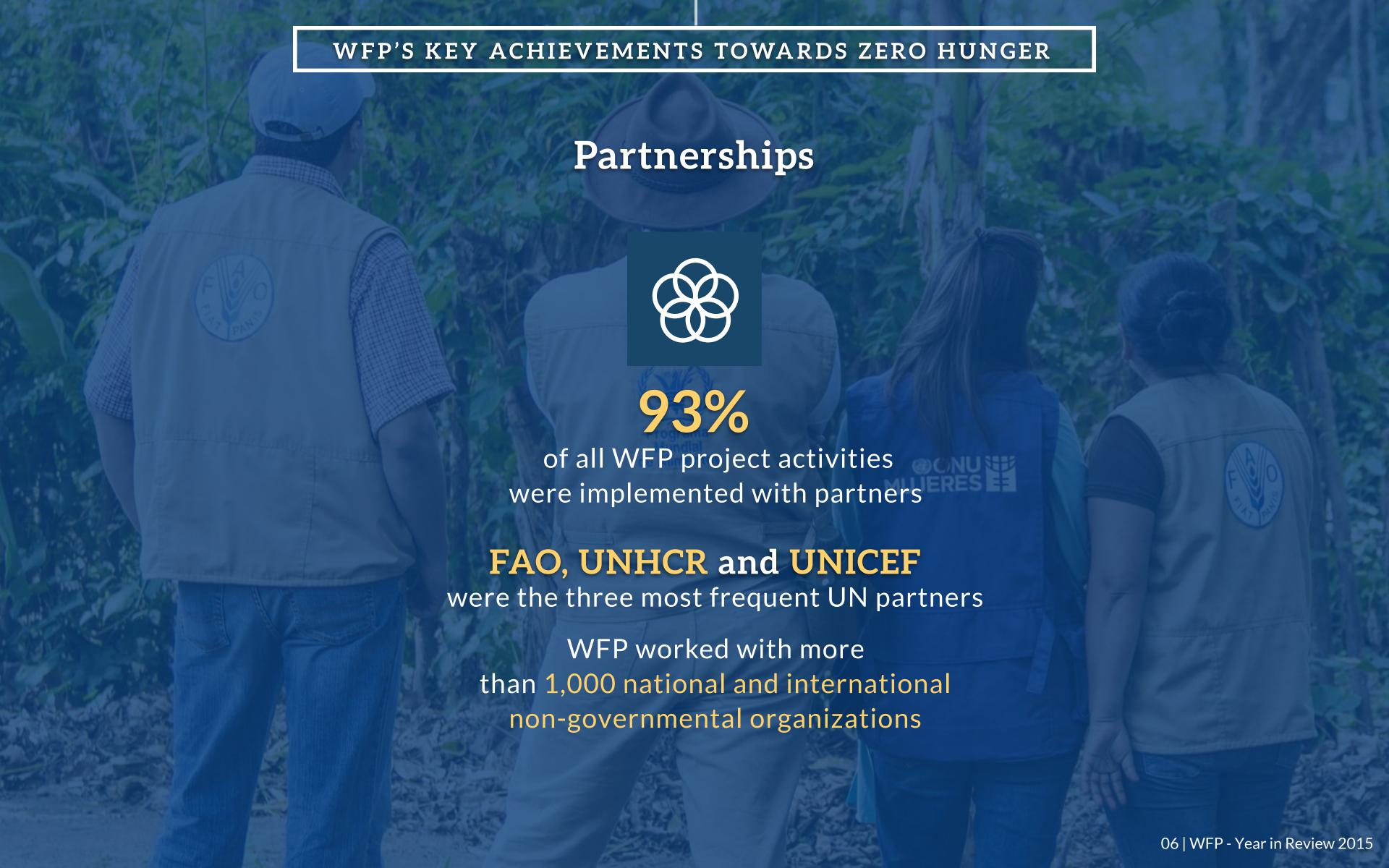
In emergencies, more than 50 million people were reached in order to improve their nutrition and food security.



School meals were provided to 17.4 million children helping retain children in schools, supporting uninterrupted access to education.



WFP contributed to increasing women's decision-making over the use of food and cash in their homes in 55 countries





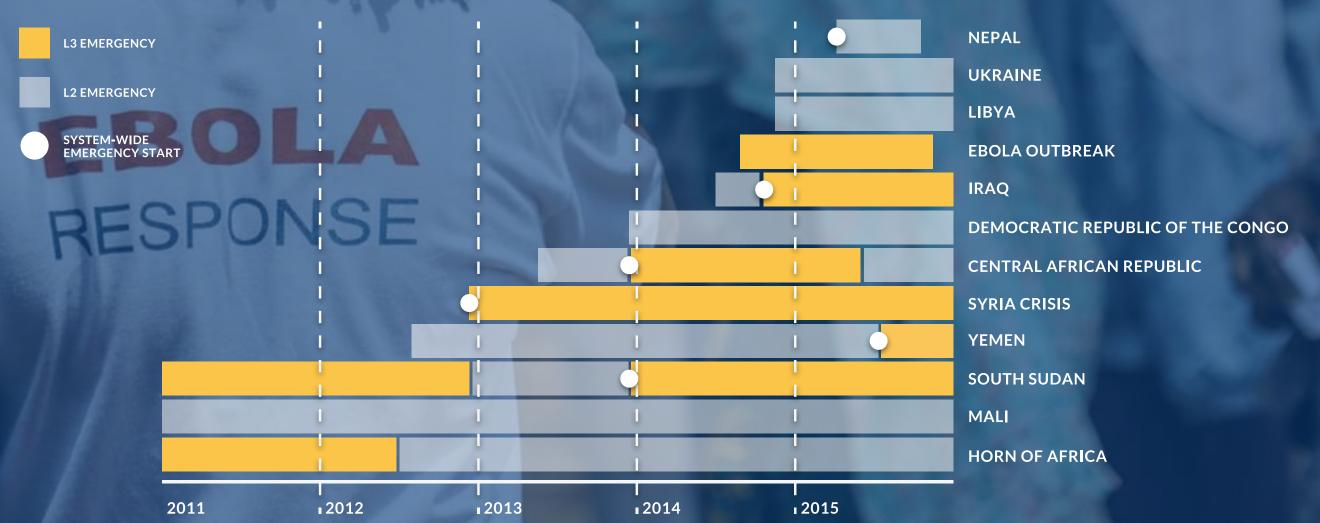


EMERGENCIES

In 2015, WFP worked on six Level 3 emergencies

Level 3, the Inter-Agency Standing Committee's highest category of emergency, requires mobilisation of a WFP global, corporate response. Level 2 emergency response operations require regional augmentation of country level response capabilities.

The graph highlights the increasing length of major emergencies active during 2015.



EMERGENCIES

















PEOPLE WHO RECEIVED WFP FOOD ASSISTANCE

WFP assisted

76.7 MILLION PEOPLE

in 2015





62.6 MILLION

Women and children of which

16.1 MILLION WOMEN

46.4 MILLION CHILDREN

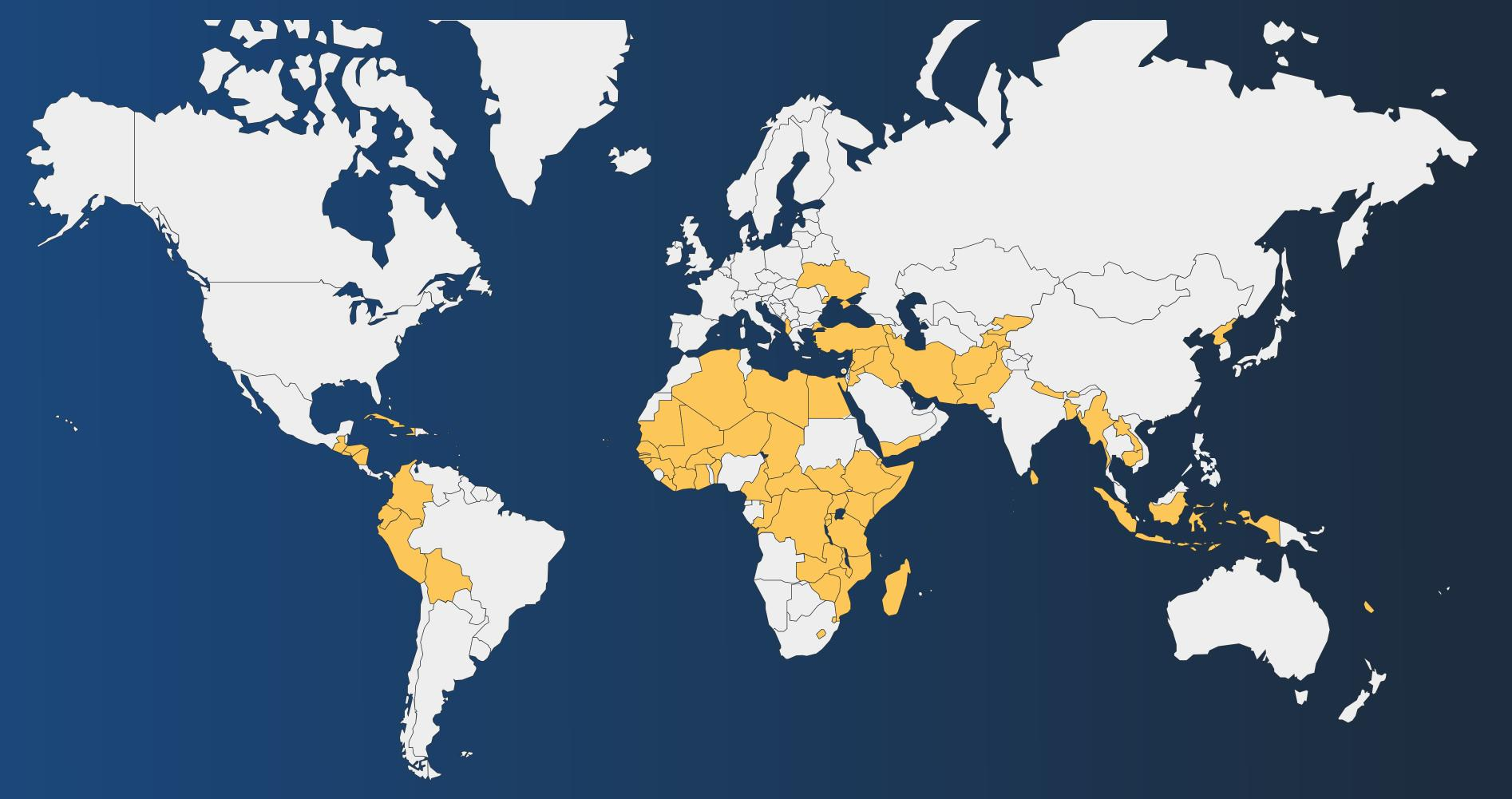
of which girls: 23.3 million of which boys: 23.1 million



16.4 MILLION

Internally displaced people

PEOPLE WHO RECEIVED WFP FOOD ASSISTANCE



PEOPLE WHO RECEIVED WFP FOOD ASSISTANCE

3,650,084	Afghanistan	260,416	Ghana	1,912,018	Niger
8,997	Albania	225,300	Greece	3,642,570	Pakistan
124,960	Algeria	741,234	Guatemala	589,635	Palestine, State of
68,544	Armenia	1,678,114	Guinea	344,273	Philippines
647,340	Bangladesh	183,363	Guinea-Bissau	185,001	Rwanda
107,411	Benin	768,694	Haiti	12,480	S. Tome & Principe
24,437	Bhutan	370,827	Honduras	663,636	Senegal
83,336	Bolivia	54,152	Indonesia	1,714,377	Sierra Leone
467,949	Burkina Faso	29,002	Iran	1,794,985	Somalia
790,944	Burundi	1,963,097	Iraq	2,908,637	South Sudan
466,100	Cambodia	983,326	Jordan	450,365	Sri Lanka
563,659	Cameroon	2,585,679	Kenya	3,308,909	Sudan
923,032	Central African Republic	178,594	Kyrgyzstan	102,598	Swaziland
1,240,311	Chad	232,359	Laos	4,950,933	Syria
203,034	Colombia	925,294	Lebanon	436,748	Tajikistan
1,372,067	Congo, Democratic Republic of	303,292	Lesotho	670,198	Tanzania, United Republic of
135,761	Congo, Republic of	565,415	Liberia	4,138	Timor-Leste
555,439	Côte d'Ivoire	73,222	Libya	237,199	Turkey
110,068	Cuba	601,811	Madagascar	879,203	Uganda
106,881	Djibouti	2,567,100	Malawi	341,109	Ukraine
1,084,770	DPR Korea	1,112,599	Mali	108,526	Vanuatu
63,824	Ecuador	425,738	Mauritania	8,866,057	Yemen
1,142,864	Egypt	414,048	Mozambique	852,581	Zambia
29,045	El Salvador	1,154,966	Myanmar	376,053	Zimbabwe
6,196,996	Ethiopia	2,486,444	Nepal		
143,610	Gambia	172,014	Nicaragua		



NUTRITION

3.5 MILLION

Pregnant women and nursing mothers received additional nutrition support





0.6 MILLION

People affected by HIV/AIDS received WFP assistance



26

Countries received assistance for tuberculosis and HIV/AIDS prevention activities





29,629

Health centres and clinics received WFP assistance



FOOD ASSISTANCE QUANTITIES



73%

The percentage of food procured in developing countries



2.2 MILLION METRIC TONS

The amount of food procured in 97 countries











FUNDING

Funding sources and total confirmed contributions in 2015 (US\$ thousand)



FUNDING

2,000	African Development Bank	446	Guinea-Bissau	11	Organization for security &
48	Andorra	24,170	Honduras		cooperation in Europe
55	Argentina	339	Hungary	80,627	Pakistan
101	Armenia	975		376	Panama
72,482	Australia	1,361	India	288	Peru
6,075	Austria	3,959	Iran	991	Poland
4,128	Bangladesh	593	Iraq	148	Portugal
17,034	Belgium	29,631	Ireland	98,438	Private Donors
323	Bolivia (Plurinational state of)	20	Israel	1,255	Qatar
6,093	Brazil	26,232	Italy	110	Romania
113	Bulgaria	196,773	Japan	48,723	Russian Federation
3,866	Burundi	47	Jordan	151,556	Saudi Arabia
1,227	Cambodia	30	Kazakhstan	6,000	Sierra Leone
912	Cameroon	613	Kenya	329	Slovakia
261,646	Canada	37,315	Republic of Korea	65	Slovenia
7,221	Chad	45,000	Kuwait	4,110	South Sudan
316	Chile	56	Latvia	7,621	Spain
10,466	China	3,665	Lesotho	18	Sri Lanka
2,446	Colombia	2,430	Liberia	2,096	Swaziland
2,880	Republic of Congo	401	Liechtenstein	91,182	Sweden
26	Cyprus	79	Lithuania	83,216	Switzerland
1,128	Czech Republic	11,409	Luxembourg	337	Tanzania
57,045	Denmark	781	Madagascar	136	Thailand
385	Egypt	17,772	Malawi	17	Togo
200	El Salvador	1,000	Malaysia	1,000	Turkey
265	Estonia	79	Malta	159,929	UN CERF
34,626	Ethiopia	206	Monaco	2,163	United Arab Emirates
250,347	European Commission	1,258	Namibia	456,823	United Kingdom
34,451	Finland	101,464	Netherlands	76,969	UN Other Funds and Agencies
40,799	France	4,823	New Zealand	0.045.500	(excluding CERF)
329,192	Germany	20	Nicaragua	2,015,509	United States of America
5,215	Guatemala	92,546	Norway	1,507	Zambia
3,713	Guinea			1,246	Zimbabwe



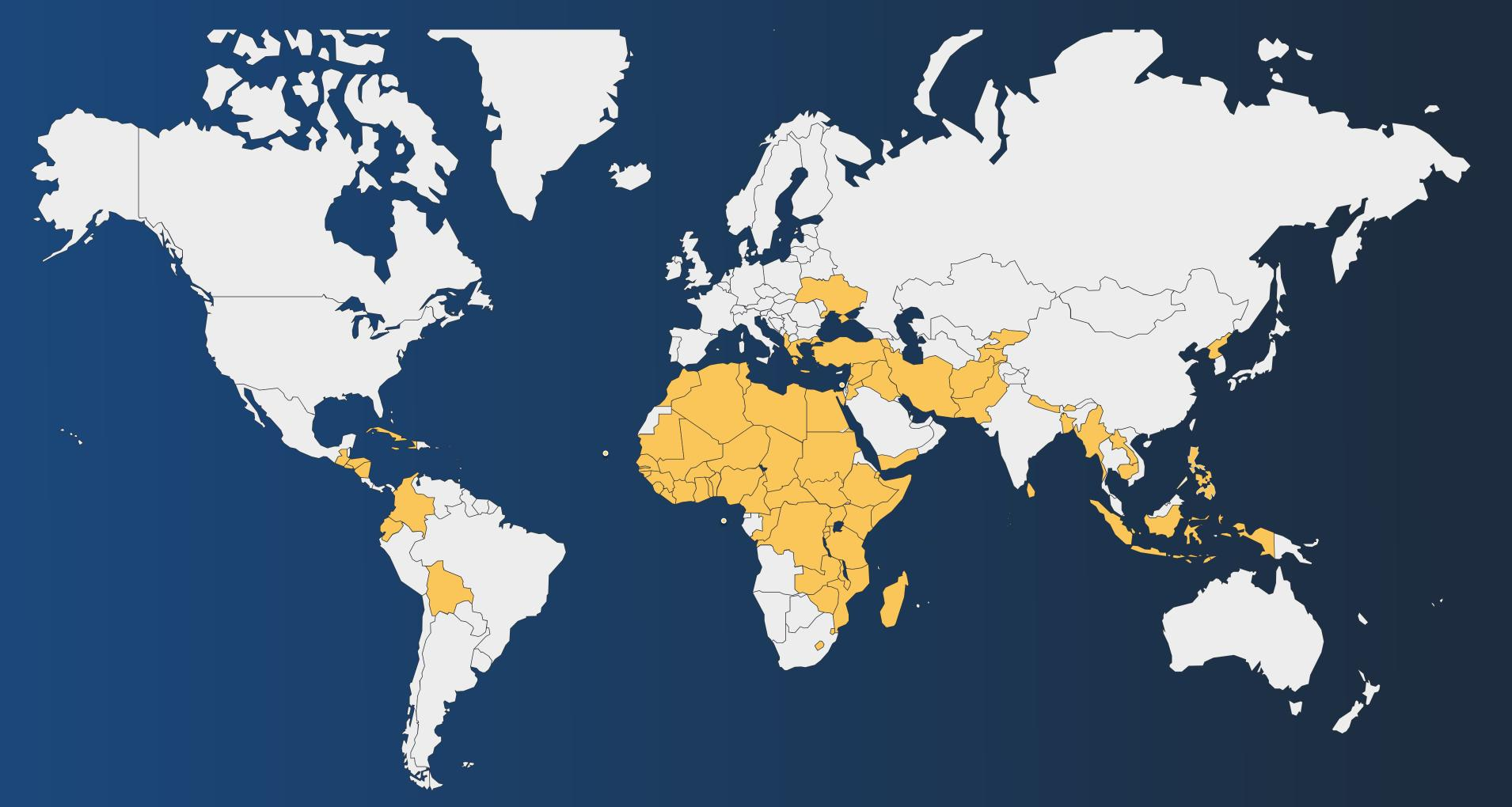


32

emergency operations (EMOPs)



PROJECTS



PROJECTS













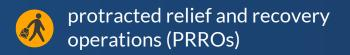


Cape Verde





PROJECTS

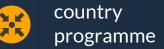












Laos	**
Lebanon	
Lesotho	(=) (*)
Liberia	
Libya	
Madagascar	
Malawi	
Mali	
Mauritania	
Morocco	(=
Mozambique	♦ ♦
Myanmar	
Nepal	
Nicaragua	⋘

Niger 🕠

	Nigeria
	Pakistan
	State of Palestine
	Panama RB
	Philippines
	Rwanda
(2)	S. Tome & Principe
	Senegal
	Sierra Leone
	Somalia
	South Sudan
	Sri Lanka
	Sudan
(Swaziland
	Syria





SCHOOL MEALS



62,668

Schools received
WFP assistance

50% of all schoolchildren who received WFP assistance were girls





TRUST FUNDS





In the Plurinational State of Bolivia, WFP's conditional cash-based transfers programme focused on creating assets ranging from erosion management infrastructure to community gardens and reforestation schemes.



In Colombia, WFP reached 60,000 children through programmes providing micronutrient powder and multifortified foods.



In the Dominican Republic, 2,000 community leaders were trained and more than 40,000 children and elderly people received locally produced nutritious foods.



WFP provided capacity development in El Salvador to improve the nutrition status of the most vulnerable population groups.



The Honduras school meal programme reached 1.2 million people.



In India, WFP support to local authorities in Odisha State is expected to benefit 30 million people by improving ,efficiency of the Targeted Public Distribution System through using customized biometric solutions. The introduction of a similar approach in Kerala is expected to assist another 35 million beneficiaries.



The Government of Lesotho assumed full financial ownership of the national school meal programme implemented in partnership with WFP.



Namibian Government agencies conducted a vulnerability analysis and two food and nutrition security monitoring studies. WFP introduced new mobile data collection technologies, facilitating the Government's rapid collection and dissemination of information.



In Peru, WFP contributed to the design of a national school meal programme, implemented through the United Nations Development Programme (UNDP) and reaching 3.6 million students at more than 60,000 schools. WFP and the Government also reduced the prevalence of anaemia by improving access to iron-rich food and promoting healthy eating habits and hygiene.









Ecuador, Guatemala, Nicaragua, Paraguay:

through a regional approach, WFP facilitated workshops in emergency preparedness and response related to food and nutrition security, aimed at improving coordination before and in the aftermath of emergencies.



RESILIENCE BUILDING ACTIVITIES



470,455

hectares of land protected or improved



17,451

kilometres of roads and mountain trails and 87 bridges constructed or repaired



CASH-BASED TRANSFERS 9.6 MILLION people received assistance in the form of cash-based transfers in 84 programmes and 54 countries An 8% increase compared to 2014 2013 2014 2015 43 | WFP - Year in Review 2015



US\$678 MILLION Value of cash-based transfers

distributed



More than

of cash-based transfers were provided within emergency programmes aimed at saving lives and livelihoods.





UNITED NATIONS AND INTERNATIONAL ORGANIZATION PARTNERS

WFP's partnerships seek to: FAO

IFAD

ILO

alleviate hunger through food assistance, nutrition support and social safety nets; eliminate the root causes of hunger and poverty through long-term support to sustainable agricultural development and rural transformation for the most vulnerable people.

International Red Cross and Red Crescent Movement (ICRC, IFRC, National Red Cross and Red Crescent Societies)

IOM

UNAIDS

UNDP

UNEP

UNESCO

UNFPA

UN-HABITAT

UNHCR

UNICEF

UN-Women

WHO

World Bank

OTHER PARTNERS



1,062
non-governmental organization partners

US\$94 MILLION

The amount of cash and in-kind donations from private sector corporate and individual partners





STAFF



43% WOMEN

among international recruits and professional officers



81% locally recruited



