

### Issue No. 7 November 2016



# **YEMEN Market Watch Report**

### Highlights

- Prices of food and fuel commodities generally remained unchanged between October and November 2016, but continued to be significantly higher than the pre-crisis levels.
- The cost of the minimum food basket slightly reduced in November, but 23% higher than the level during the pre-crisis period.
- Despite improved availability of food commodities as result of better supply through informal cross-border overland imports, consumers' demand reportedly declined due to lack of money to buy or diminished purchasing power.
- According to Alert for Price Spikes (ALPS) methodology, in November 2016, normal situation prevailed for vegetable oil and red beans, while wheat flour was on alert status and sugar continued to be at crisis level. The ALPS indicator for the cost of the minimum food basket persistently maintained normal status.

### Contacts

Adham Musallam Deputy Country Director adham.musallam@wfp.org

### Asaka Nyangara

Head of Programme asaka.nyangara@wfp.org

### **Endalkachew Alamnew**

Vulnerability Analysis and Mapping Officer endalkachew.alamnew@wfp.org

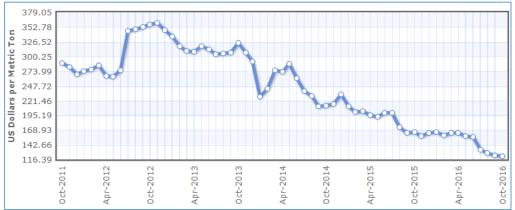
### Macroeconomic Situation

The ongoing conflict-induced crisis is reaching to a catastrophic humanitarian disaster leaving over 80% of the population in Yemen in need of assistance, about half of them in acute need. The conflict is rapidly pushing the country towards social, economic and institutional collapse.<sup>1</sup> Salary payments for public sector employees have been severely disrupted due to funding constraints and the unprecedented liquidity crisis that eroded the capacity of the Central Bank of Yemen (CBY). As a result, the already desperate situation of over quarter of the population who are dependent on salaries has further deteriorated. Moreover, imports are gravely affected by the lack of foreign currencies and continued depreciation of Yemen Riyal (YER) against US Dollar (USD) – with the average exchange rate in November 2016 stood at nearly YER300/USD in parallel market compared to the official rate of YER250/USD.

### **Global Food Prices**

The FAO Food Price Index in October 2016 increased by 0.7% from September and 9.1% higher than the corresponding month last year. The FAO Cereal Price Index also rose by 1% in October compared to the previous month, but 9.6% lower than in same month last year. Although crop harvest and weak buying interest continued to weigh on rice quotations, global wheat prices were slightly increased in October, largely driven by tightening supplies of high quality wheat.<sup>2</sup> However, the trend on the international wheat prices during the past few months has been the record lowest,<sup>3</sup> which may help the domestic prices in Yemen to stabilize further (Figure 1).



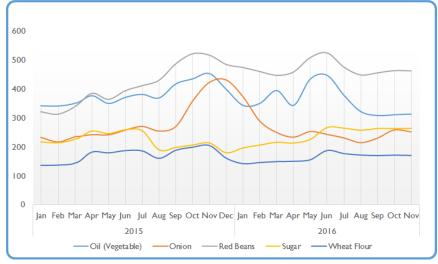


<sup>1</sup>Yemen Humanitarian Needs Overview (HNO), OCHA, November 2016. <sup>2</sup>http://www.fao.org/worldfoodsituation/foodpricesindex/en/ <sup>3</sup>http://www.indexmundi.com/commodities/?commodity=wheat&months=60

### Food and Fuel Market Price Trends

Prices of basic food commodities generally remained stable between October and November 2016, but they are still higher than those recorded during the pre-crisis period. However, prices of red beans, wheat flour, sugar, and onion were 48%, 25% and 24%, and 17% higher in November 2016 than those in the pre-crisis period (Chart 1). In terms of geographic pattern of prices food commodities, many of the governorates under active fighting and airstrikes such as Taiz and Sa'ada continued to suffer from high prices during the period of reporting (Annex 2 and Annex 3).

Chart 1: Price Trend of Main Food Commodities (YER/Unit)



As a result of the stabilization of prices of essential food commodities, the average cost of the minimum food basket slightly declined from YER 2,460 in October to YER 2,445 in November, but 23.3% higher than it was during the precrisis period (Chart 2). The pattern across the governorates remarkably varies due to differences in the prices of food commodities (Annex 2). The minimum and maximum values of the

cost of the minimum food basket are used to assess the level of market integration among the various market locations across all the governorates. The bigger the difference between the minimum and the maximum values the lesser the market integration and vice versa. As shown in Chart 3 below, the magnitude of the difference between the minimum and maximum values of the cost of the minimum food basket is slightly smaller in November than in October indicating better integration of markets during the reporting period as a result of relatively reduced level of conflicts and airstrikes in many parts of the country that improved movements of traders and commodities. However, markets are still more disconnected and disintegrated compared to the precrisis period, and thus significant variation of prices of food commodities across governorates (Annex 2). The minor reduction of the cost of basic food commodities in November is not expected to improve the food security situation of poor households due to disruption of their livelihoods and loss of income as well as continued deterioration of purchasing power which is worsened by depreciation of the local currency against US Dollar.



## WFP wfp.org

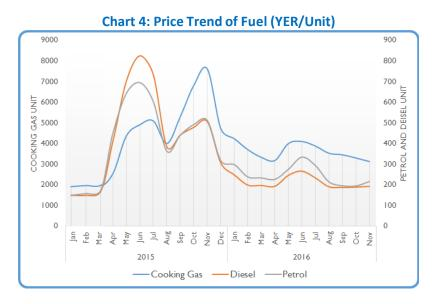
Yemen Market Watch Report

Issue No. 7 No

November 2016

Yemen Market Watch Report

The national average prices of petrol and diesel increased by 11% and 2%, respectively, while that of cooking gas dropped by 5% between October and November 2016. However, the prices of fuel commodities remained substantially higher in November than in pre-crisis time - cooking gas rose by 65%, petrol by 38%, and diesel by 29% compared to the level recorded before the crisis (Chart 4). Governorates under continued conflicts are suffering from the highest prices these commodities (Annex 2 and Annex 3).



### Food and Fuel Availability

In November 2016, availability of basic food commodities has markedly improved in most of the governorates of Yemen while widespread scarcity of fuel commodities reported from almost all markets (Table 1). The low level of imports of fuel during the past several months is among the major reasons for the poor supply and availability in the fuel stations. Despite the low level of imports in the past several months, availability of essential food commodities in local markets continued to markedly improve which indicates the growing level of informal border trades and unregistered overland imports/supplies of goods from Oman and Saudi Arabia. However, traders reported that their customers' demand have continued to drop suggesting the additional impact of the disruption of salary payments for public employees and lack of money to buy which reportedly led to increased number of consumers requesting for purchase on credit.

### Table 1: Availability of basic commodities in November 2016 and previous months

		Curr	ent l	Mont	h						Prev	ious	Mont	h						3 M	onth	s Ag	0			
Commodity / Govenorate	Wheat Flour	Oil (Vegetable)	Onion	Red Beans	Sugar	Cooking Gas	Diesel	Petrol	Commodity / Govenorate	Wheat Flour	Oil (Vegetable)	Onion	Red Beans	Sugar	Cooking Gas	Diesel	Petrol	Commodity / Govenorate	Wheat Flour	Oil (Vegetable)	Onion	Red Beans	Sugar	Cooking Gas	Diesel	Petrol
Abyan	SAV	WAD	AV	AV	WAD	SAV	SAV	SAV	Abyan	SAV	SAV	SAV	SAV	SAV	SAV	SAV	SAV	Abyan	SAV	SAV	SAV	SAV	SAV	SAV	MNA	SAV
Addaleh	SAV	AV	AV	AV	WAD	SAV	SAV	SAV	Addaleh	SAV	SAV	SAV	WAD	SAV	SAV	SAV	SAV	Addaleh	SAV	SAV	SAV	SAV	SAV	SAV	SAV	SA
Aden	WAD	WAD	AV	SAV	WAD	AV	SAV	SAV	Aden	SAV	SAV	WAD	SAV	WAD	SAV	SAV	SAV	Aden	AV	SAV	AV	SAV	AV	SAV	SAV	SA
Al Baidha	SAV	AV	AV	WAD	AV	SAV	SAV	SAV	Al Baidha	SAV	WAD	AV	SAV	SAV	SAV	SAV	SAV	Al Baidha	SAV	SAV	SAV	SAV	SAV	SAV	SAV	SA
Al Hodieda	AV	SAV	WAD	AV	AV	AV	SAV	SAV	Al Hodieda	AV	SAV	SAV	AV	WAD	AV	SAV	SAV	Al Hodieda	AV	SAV	SAV	AV	SAV	SAV	SAV	SA
Al Jawf	SAV	AV	AV	AV	AV	SAV	SAV	SAV	Al Jawf	SAV	AV	AV	AV	AV	SAV	SAV	SAV	Al Jawf	SAV	SAV	SAV	SAV	SAV	SAV	SAV	SA
Al Mahra	AV	AV	AV	AV	AV	WAD	WAD	WAD	Al Mahra	AV	WAD	AV	AV	AV	SAV	WAD	WAD	Al Mahra	A۷	WAD	AV	AV	AV	SAV	AV	A۷
Al Mahweet	AV	AV	AV	AV	AV	SAV	SAV	SAV	Al Mahweet	AV	AV	AV	AV	AV	SAV	SAV	SAV	Al Mahweet	AV	AV	WAD	AV	AV	SAV	SAV	SA
Amran	AV	AV	AV	AV	AV	SAV	SAV	SAV	Amran	WAD	AV	AV	AV	SAV	SAV	SAV	SAV	Amran	AV	SAV	SAV	AV	SAV	SAV	SAV	SA
Dhamar	AV	AV	AV	AV	AV	AV	SAV	SAV	Dhamar	AV	AV	AV	AV	WAD	WAD	SAV	SAV	Dhamar	AV	SAV	SAV	AV	SAV	SAV	SAV	SA
Hadramout	AV	AV	AV	AV	AV	WAD	WAD	WAD	Hadramout	WAD	WAD	AV	AV	WAD	SAV	SAV	SAV	Hadramout	AV	AV	AV	AV	AV	SAV	SAV	SA
Hajja	AV	AV	AV	AV	AV	SAV	SAV	SAV	Hajja	WAD	WAD	AV	AV	SAV	SAV	SAV	SAV	Hajja	AV	SAV	WAD	AV	SAV	SAV	MNA	SA
ІЬЬ	AV	SAV	AV	AV	AV	SAV	SAV	SAV	ІЬЬ	AV	SAV	AV	AV	WAD	SAV	SAV	SAV	ІЬЬ	AV	SAV	SAV	AV	SAV	SAV	SAV	SA
Laheg	SAV	SAV	SAV	SAV	AV	SAV	SAV	SAV	Laheg	SAV	SAV	SAV	SAV	SAV	SAV	SAV	SAV	Laheg	SAV	SAV	SAV	SAV	SAV	SAV	SAV	SA
Mareb	SAV	SAV	AV	SAV	AV	WAD	WAD	WAD	Mareb	SAV	SAV	AV	SAV	WAD	SAV	SAV	SAV	Mareb	SAV	SAV	SAV	SAV	SAV	SAV	SAV	SA
Rayma	SAV	AV	SAV	SAV	SAV	SAV	SAV	SAV	Rayma	SAV	AV	SAV	MNA	SAV	SAV	SAV	SAV	Rayma	SAV	SAV	SAV	MNA	SAV	SAV	SAV	SA
Sa'ada	SAV	SAV	SAV	SAV	SAV	SAV	SAV	SAV	Sa'ada	SAV	SAV	SAV	SAV	SAV	SAV	SAV	SAV	Sa'ada	WAD	SAV	SAV	WAD	SAV	SAV	SAV	SA
Sana'a	AV	AV	AV	AV	A۷	SAV	SAV	SAV	Sana'a	WAD	WAD	AV	AV	WAD	SAV	SAV	SAV	Sana'a	AV	SAV	SAV	AV	SAV	SAV	SAV	SA
Sana'a city	AV	AV	AV	AV	AV	SAV	SAV	SAV	Sana'a city	AV	AV	AV	AV	WAD	SAV	SAV	SAV	Sana'a city	AV	SAV	SAV	AV	SAV	SAV	SAV	SA
Shabwa	SAV	SAV	AV	AV	SAV	AV	SAV	SAV	Shabwa	SAV	SAV	WAD	WAD	SAV	SAV	SAV	SAV	Shabwa	SAV	SAV	SAV	SAV	SAV	SAV	SAV	SA
Soqatra	WAD	WAD	AV	WAD	WAD	WAD	WAD	WAD	Soqatra	MNA	MNA	AV	MNA	MNA	SAV	SAV	SAV	Soqatra	AV	AV	SAV	AV	AV	SAV	SAV	SA
Taiz	SAV	SAV	SAV	SAV	SAV	SAV	SAV	SAV	Taiz	SAV	WAD	SAV	SAV	WAD	SAV	SAV	SAV	Taiz	SAV	SAV	SAV	SAV	SAV	SAV	SAV	SA
	_									_									_							
AV	Availab	le							VA	Availal	ole							VA	Avail	able						
WAD	· ·	Availat							WAD		Availa							WAD		ely Avai						
SAV	Sparse								SAV		rly Avai							SAV		serly A						
MNA	Mostly	Not Av	ailable						MNA	Mostly	Not Av	ailable						MNA	Most	ly Not /	Availab	e				
NA	Not Av	ailable							NA	Not Av	ailable							NA	Not /	Availab	le					



Issue No. 7 November 2016

### Food and Fuel Imports

According to the latest information from Logistics Cluster, a total of 445,119MT of food was imported in November 2016 (both commercial and humanitarian) which is the highest after June 2016 and nearly double compared to that recorded in October (Chart 5). On the other hand, a total of 219,522MT of fuel is imported in November which is similar to the previous month and doubled from the amount reported in September. The quantity of fuel imported in November is expected to cover about 40% of the monthly national fuel requirement which is estimated at 544,000MT<sup>4</sup> (Chart 6). The improved level of food and fuel commodities in November through the different ports of the country coupled with those continued to be informally brought in the country through the cross border overland imports will further improve the availability in local markets.

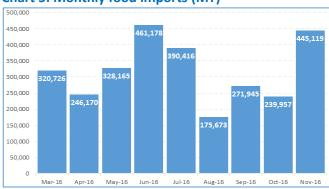


Chart 5: Monthly food imports (MT)



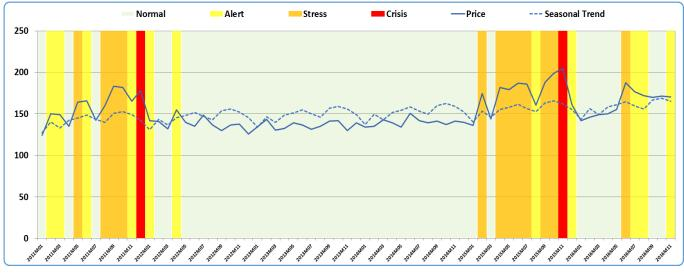


Source: Logistic Cluster, preliminary information for November 2016

### Alert for Price Spikes (ALPS)

Source: Logistic Cluster, preliminary information for November 2016

The Alert for Price Spikes (ALPS) indicator was developed for each of the basic commodities in Yemen using historical market data on the monthly national averages from January 2011 to November 2016. The results of the ALPS analysis reflect the changes in the prices and availability of the essential food commodities as well as the cost of the minimum food basket. During the reporting period, ALPS indicator for wheat flour has deteriorated from a normal situation to an alert status (Chart 7). ALPS indicators for vegetable oil and red beans maintained their normal condition since August (Charts 8 and 10). Similarly, the ALPS indicator for sugar continued to be at a crisis level during the past four months (Chart 9). However, the overall ALPS indicator for the monthly cost of minimum food basket remained at its normal situation since August 2016 (Chart 11).



November 2016

Page 3

Issue No. 7

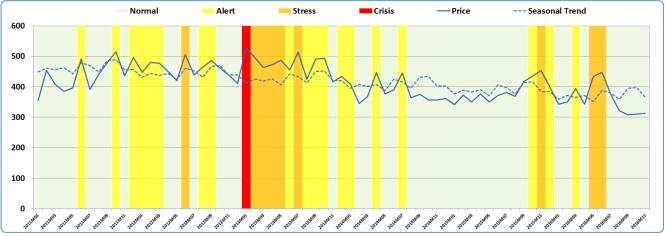
### Chart 7: ALPS for Wheat Flour – November 2016

Yemen Market Watch Report

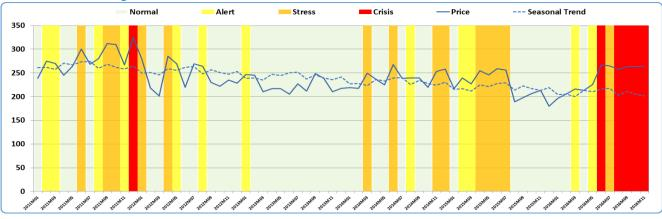
# November 2016 Issue No. 7

# **Yemen Market Watch Report**

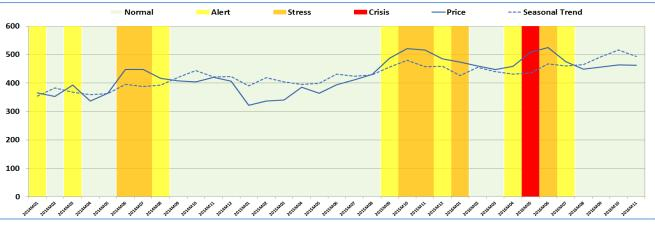












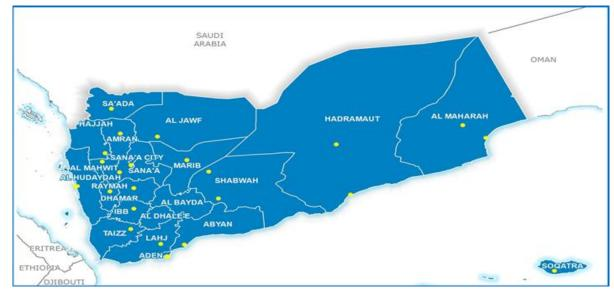




### Annex 1: Methodology

Market information is collected on a weekly basis from all the 22 governorates of Yemen. WFP collects market data remotely through key informants located at capitals of all governorates as well as partners operating in different parts of the country. Data are then cleaned and consolidated. Monthly averages are used for the Yemen Monthly Watch Report. Map 1 shows the locations of the WFP monitored markets (yellow pinned).





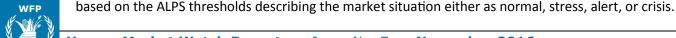
The report is produced based on the Automated Market Analysis Tool (AMAT). The AMAT is an agile market monitoring tool that was developed for Yemen Country Office (CO) and is aimed at storing raw data collected from selected major markets of governorates capitals, and creating contextualized analyses. The tool analyzes trends of main food and fuel commodities, minimum food basket, and provides indications about how much the markets are integrated across governorates. Food and fuel prices are analyzed against previous periods, including key baselines, such as the pre-crisis values of February 2015.

The AMAT also includes information regarding the availability, which is collected by field monitors and key informants. The classification of the availability is based on the monthly averages. A commodity is classified as Available when it is found available at every visit in all markets of a specific governorate; Widely Available when for only one visit the availability is not full; Sparsely Available when in at least half of the visits, the commodity is recorded as rare in the market; a commodity is Mostly Not Available when it was found only in rare cases in a governorate during the analyzed month; finally a commodity is classified as Not Available when it is not found in any market of a governorate at any time.

The minimum food basket monitored by WFP contains five main food commodities. The quantities are adjusted against the survival caloric intake needs. The five commodities are wheat flour, sugar, red beans, vegetable oil and onion. The Alert for Price Spikes (ALPS) is a WFP-developed indicator calculated as follows  $ALPS=(Price_{it} - Season_{it})/\sigma_{\epsilon}$ . It is computed for each month (*t*) by dividing the difference between the observed and

estimated seasonal price (automatically derived from historical data and constantly updated) of a specific commodity (*i*) by the standard deviation of the error term ( $\sigma_{\epsilon}$ ). The results of the analysis are presented in the report in the form of charts using four categories

Situation on a given market:	ALPS thresholds:
Normal	ALPS < 0.25
Stress	0.25 ≤ ALPS < 1
Alert	$1 \le ALPS < 2$
Crisis	$ALPS \ge 2$



Α	nnex 2	: Avera	ge	re	tai	l pri	ces o	of ba	sic c	ommo	odities i	n Nove	ember 20	)16	5 b	y g	over	nora	te		
Governorate	Commodity	Current Month		1	ous P				n of Chan		Governorate	Commodity	Current Month	<u> </u>		ious P				n of Chang	ge
Coremonate	Cooking Gas	3000			6 M		(+/- 5%)	(+/-10%)	(+/-10%) B	(+/-10%)	Governorace	Cooking Gas	3200	1 M 3875		6 M	Pre-Crisis	(+/- 5%) &	(+/-10%) &	(+/-10%) -	(+/-10%)
	Diesel	166	166	93	230	150	-	û	Ŷ	û		Diesel Oil (Vegetable)	195	198 300	149	276	150	-	Ŷ	4	û
an	Oil (Vegetable) Onion	303 260	300 288	213	230	217	-	Ŷ	0 0	↓ ()	<u>a</u>	Onion	210	238	200	260	217	\$	- -	\$ \$	- -
Abyan	Petrol Red Beans	185	185 500	185 400	210 483	158 313	-			1 1 1 1 1	Hajja	Petrol Red Beans	240 275	186 275	198 250	465	158 313	<b>∂</b>	<u>ি</u>	¢ ¢	<u>☆</u> 문
	Sugar Wheat Flour	255	250 153	250 150	230	214	-		<b>û</b>	<u>ি</u>		Sugar Wheat Flour	253	250 173	243 190	237	214 137			-	<u>ት</u>
	Food Basket	2415	2377	2157	2375	1983	-	û	-	Ŷ		Food Basket	2214	2245	2296	2436	1983	-	-	-	Ŷ
	Cooking Gas Diesel	3175	3300	-	4700 273	1925	-	¢	1	Ŷ		Cooking Gas Diesel	3025 204	3050 203	4000	263	1925		₽	\$ \$	۲ ۲
ے ا	Oil (Vegetable)	298	293	308	403	341	-	-	1 1 1	∲ ₽	D	Oil (Vegetable)	293	290	324	426	341	-	-	Ŷ	습 문
Addaleh	Onion Petrol	283 226	200 218		310 325	217	<b>û</b>	<b>∂</b> ₽	0	<u>ጉ</u> ት	qq	Onion Petrol	213 264	183 209	100 235	256	217	ት ጉ	ी रि	-	े ट
Ad	Red Beans Sugar	498 321	500 310	508 250	528 228	313 214	-			<u>ጉ</u>	Re	Red Beans Sugar	428	425 250	413 250	500 221	313 214		-	↓ 企	<u> </u>
	Wheat Flour Food Basket	144 2416	143 2262	138 2193	168 2554	137 1983	-					Wheat Flour Food Basket	179 2365	180 2326	180		137 1983		-	<b>û</b>	<u>ዮ</u>
	Cooking Gas	3000	3500	4000	3700	1925	Ð	÷	Û	Ŷ		Cooking Gas	3025	3300	3775	5 4000	1925		÷	Ŷ	û
	Diesel	240	166	165	181	150	Ŷ	÷ û	Ŷ	û		Diesel Oil (Vegetable)	188	186 300	185	200	150	-	-	- -	Ŷ
E.	Oil (Vegetable) Onion	300 268	298 300	300 200	391 210	341 217	÷	û	4 1	₽ •	eg	Onion	273	300	225	226	217		Û	Ŷ	Ŷ
Aden	Petrol Red Beans	239 413	185 405	185 400	178 488	158 313	<u></u>	<u>û</u>	<u>수</u> 문	<u>ጉ</u>	Laheg	Petrol Red Beans	188 423	186 406	185 463		158 313			4	<u>ጉ</u>
	Sugar Wheat Flour	244	243 176	240 170	240 153	214	-	-		<u>ি</u>		Sugar Wheat Flour	253	253	250	239	214			-	<b>습</b>
	Food Basket	2420		2259		1983	-	-	-	Ŷ		Food Basket	2285	2315	2235	5 2436	1983	-	-	-	Ŷ
	Cooking Gas Diesel	2625	2850	3688 178	4300	1925	-	- <b>₽</b>	û Û	<u>ጉ</u>		Cooking Gas Diesel	2000	2000 150	2000	269	1925	-	-	ት ት	-
ц	Oil (Vegetable)	306	303	315	413	341	-	1 	- ¢-	\$		Oil (Vegetable)	318	313	310	415	341	-	-	\$ \$	-
Baidha	Onion Petrol	293 245	225 183		295 313	217	ি ি	① ①		<u>ি</u>	Mareb	Onion Petrol	300	300 150	300	306	217			\$ 	<b>∂</b>
AIE	Red Beans Sugar	460 268	450 255	413 258	530 227	313 214	-	습 	ひ 分	<u>থি</u>	Σ	Red Beans Sugar	508 260	500 253	500 250	239	313 214		-	-	<u>ት</u>
	Wheat Flour Food Basket	184 2583	178 2411	165 2271	160 2489	137 1983	-	<u>ጉ</u>	û 	<u>ጉ</u>		Wheat Flour Food Basket	164 2498	161 2464	160 2450	161 2463	137 1983	-	-	-	<u>ዮ</u> ৫
	Cooking Gas	3525	3800	4550	4175	1925	_	\$	Ŷ	Ŷ		Cooking Gas	3575	3750	4350	3750	1925	-	Ð	-	ۍ ۲
e.	Diesel Oil (Vegetable)	181 310	190 300	260	288 463	150 341	-	4	1 1	Ŷ		Diesel Oil (Vegetable)	204	210 338	223 334	250	150 341	-	-	Ф Ф	<del>ن</del>
Hodieda	Onion Petrol	210	250	195	259	217	1	-	Û.	-	ma	Onion	300	300	300	265	217		-	企	<u>ि</u>
Р Н	Red Beans	450	450	400	510	313	<u></u>	े रे	û Û	<u>ጉ</u>	Rayma	Petrol Red Beans	221 488	216 503	254 388	505	158 313	-	₽ ₽	- -	<u>ዮ</u> ዮ
A	Sugar Wheat Flour	250 142	255 138	235 148	241 154	214	-	-		<u>↑</u>		Sugar Wheat Flour	300 137	300 148	300 150	153	214		-	1 1	습 
	Food Basket	2153	2188	2092	2424	1983	-	-	Ŷ	-		Food Basket	2378	2464	2380	2362	1983			-	Ŷ
	Cooking Gas Diesel	2225	2000		3550 238	1925	<b>∂</b>	û —	Û Û	<b>∂</b>		Cooking Gas Diesel	4025 250	4050 250	4000	296	1925 150		-	4 -	<u>ዮ</u>
<u> </u>	Oil (Vegetable) Onion	350	350			341	-	-	1 1			Oil (Vegetable) Onion	350 300	350 300	455 300	511	341		\$	4 10	ି 
Al Jawf	Petrol	160	160	155	281	158	-	<u> </u>	÷	-	Sa'ada	Petrol Red Beans	221	223	275		158		1	Ŷ	û
< <	Red Beans Sugar	508 227	500 225		504 239	313 214	-	-		<u> </u>	0,	Sugar	253	250	500 350	239	214	÷	\$ \$	- -	<u>ጉ</u>
	Wheat Flour Food Basket	155 2188	155 2240	150 2112	160 2470	137 1983	-	-	- -	<u>ት</u> በ		Wheat Flour Food Basket	200 2664	200 2707	200 2937		137 1983		-	<b>企</b>	<u>ጉ</u>
	Cooking Gas	2425	2425	2400	3150	1925	-	-	Û	Ŷ		Cooking Gas	2925	3525	3800	4025	1925	Ŷ	₽	Û	습
	Diesel Oil (Vegetable)	175 359	176 369		169 339	150 341	-	- -	-	Ŷ		Diesel Oil (Vegetable)	190 290	201 288	190		150 341		-	4 4	<b>☆</b>
Al Mahra	Onion	248	233 190	200	178	217	-	û	Û	Ŷ	Sana'a	Onion Petrol	218	300 203	200	-	217			4 4	
MΝ	Petrol Red Beans	420	430	190 430	176 450	313	-	-	-	<u>ি</u>	Sar	Red Beans	458	464	500	500	313		-	-	Ŷ
	Sugar Wheat Flour	252	250 170	250 180	179 133	214 137	-	-	① ①	<u>ি</u>		Sugar Wheat Flour	254	258 173	250 180	153	214		-	û	<u>ি</u>
	Food Basket	2304	2385	2422	1952	1983	-	-	Û	Ŷ		Food Basket	2352	2501	2412	2 2421	1983			-	Ŷ
	Cooking Gas Diesel	4000 188	4000 184		3475 206	1925 150	-	-	<b>企</b>	<u>ি</u>		Cooking Gas Diesel	3200 198	196	190		1925 150			\$ \$	<u>ት</u>
veet	Oil (Vegetable) Onion	285 268	280 248	340 250	445 255	341 217			- 1	4 1	city	Oil (Vegetable) Onion	290 218	288 300	285 200		341 217	Ф —		ሳ ሳ	÷
Al Mahweet	Petrol Red Beans	240	185	300	231	158	û	Ţ.		6 6 6	Sana'a o	Petrol Red Beans	238 460	200 469	180	313	158	Û	Ŷ	4 4	<u>ዮ</u>
AIT	Sugar Wheat Flour	249	250	250	203	214	-	-	Û	Ŷ	Sa	Sugar Wheat Flour	253	253	250	235	214	-	-	-	Û
	VVheat Flour Food Basket	2332	151 2276	150 2304	132	137	-	-	<b>企</b>	<u>ት</u>		Food Basket	2348	2497	-	2 2462	137	-	-	<b>企</b>	<u>ት</u>
	Cooking Gas	2975			4250		\$	\$	Û	Ŷ		Cooking Gas	2750			5 3975	1925	-	₽	Ŷ	û
	Diesel Oil (Vegetable)	195 304	198 305	300	515	150 341	-	-	ሳ ተ	<b>∂</b> ₽	_	Diesel Oil (Vegetable)	195 305	188 300	206 298	370	150 341		-	\$ \$	<u>ि</u> क
Amran	Onion Petrol	250 188	250 193	150 225	280 300	217		û ₽	Ф Ф	<u>ጉ</u>	Shabwa	Onion Petrol	250 231	250 199	213	268 306	217 158		Û	- -	<u>ት</u>
An	Red Beans Sugar	400 250	400 250	300 242	520 241	313	-	Û		े के के	Sha	Red Beans Sugar	508 354	500 350	500 325	630	313	-	-	¢	û
	Wheat Flour Food Basket	156	156	150	156	137	-	-	-	Û		Wheat Flour Food Basket	257	248 3084	263	-	137	-	-	① ①	
		2825					-	<u>ن</u>		Ŷ								_		Ŷ	<del>ن</del>
	Cooking Gas Diesel	190	185	188		150	-	- -	- 0- - 0-	û           û		Cooking Gas Diesel	5225	165	150		1925		û û	€ ↓	<u>ት</u>
nar	Oil (Vegetable) Onion	300 250	300 225	250		341 217		-	↓	↓	tra	Oil (Vegetable) Onion	343 303	348 310	330 300		341 217		-	-	
Dhamar	Petrol Red Beans	184 500	185 500	214 500	294 476	158 313	-	- -	- \$	<u>ি</u>	Soqatra	Petrol Red Beans	185 608	185 625	150 600	-	158 313		<b>û</b>	↓ ☆	<u>ት</u>
	Sugar Wheat Flour	260	265 150		203 140	214 137	-	-	û —	û 	0,	Sugar Wheat Flour	270	263 210	250 200	202	214	-	-	0 0 0	े के के
	Food Basket	2318			2134		-	-	-	Ŷ		Food Basket	2810			3 2305	1983	-	-	े र	ប វិ
	Cooking Gas Diesel	2150	2100	2000	3263	1925	-	-	Û Û	<u>ጉ</u>		Cooking Gas	5000 250	4750 250		5 6750 363	1925	-		4	Ŷ
out	Oil (Vegetable)	311	304	308	355	341	-	-	- 0- - 0-			Diesel Oil (Vegetable)	331	333	331	559	341		-	令 令	<b>企</b>
Hadramout	Onion Petrol	175	176		206	158	-	습 		÷	Taiz	Onion Petrol	310 300	350 300	275 331	419	217 158	÷	<b>∂</b>	- -	<u>ት</u>
Had	Red Beans Sugar	454	451 258	450 240	506 199	313	-	-	↓ 介	<u>ি</u>		Red Beans Sugar	513 300	505 300	475 290		313 214	-	-	↓ ☆	<u>ዮ</u> ዮ
	Wheat Flour Food Basket	150 2204	151 2206	150 2097	144 2138	137 1983	-	-	-			Wheat Flour Food Basket	248 3130	255 3235	238	220	137	-	-	<u>0</u>	0 0 0
		kot Wa		-							•		2016								<u> </u>

WFP

Yemen Market Watch Report

Issue No. 7

November 2016

Page 6

### Annex 3: Average retail prices in November 2016 by commodity

	1								inde				_							( 0)	
Commodity	Governorate	Current		Previou	s Period				of Chang (+/-10%)		Commodity	Governorate	Current		Previou	s Period			Direction ( (+/-10%)		
		Month	ім	3 M	6 M	Pre-Crisis	IM	3 M	6 M	Pre-Crisis	Connically	Corcinorate	Month	IM	3 M	6 M	Pre-Crisis	I M	3 M		Pre-Crisis
	Abyan	3000	3000	2950	4150	1925	-	-	Û	Ŷ		Abyan	166	166	93	230	150	-	Û	₽	Ŷ
	Addaleh	3175	3300	4250	4700	1925	-	₽	÷	合		Addaleh	219	215	225	273	150	-	-	₽.	Ŷ
	Aden	3000	3500	4000	3700	1925	Ŷ	₽	÷	Ŷ		Aden	240	166	165	181	150	û	Ŷ	企	Ŷ
	Al Baidha Al Hodieda	2625 3525	2850 3800	3688 4550	4300	1925	- ₽		<u>↓</u>	<b>û</b>		Al Baidha Al Hodieda	199 181	190 190	178 260	268 288	150 150		<u>₽</u>	\$ -	<u> </u>
	Al Hodieda Al Jawf	2225	2000	4550	4175 3550	1925 1925		<u>ि</u>	1 1	1 1		Al Jawf	160	160	155	238	150		*		<u> </u>
	Al Mahra	2425	2425	2400	3150	1925	-	-	÷	Ŷ		Al Mahra	175	176	173	169	150	-	-	-	Ŷ
	Al Mahweet	4000	4000	4000	3475	1925	-	-	Ŷ	Ŷ		Al Mahweet	188	184	250	206	150	-	Ŷ	-	Ŷ
Gas	Amran	2975	3475	3725	4250	1925	₽	-	4	Û		Amran	195	198	195	276	150	-	-	Ŷ	Û
U U	Dhamar Hadramout	2825 2150	3150 2100	3750 2000	3800 3263	1925 1925	₽	₽	1 1	Û	e	Dhamar Hadramout	190 165	185 163	188 160	225 186	150 150	-		- ₽	Û
Cooking (	Hajja	3200	3875	4125	3825	1925	4	4	4	<b>企</b>	Diesel	Hajja	105	105	149	276	150		Ŷ	- ₽	<u>ት</u>
0	Ibb	3025	3050	4000	3763	1925	-	Ŷ	Ŷ	Û		Ibb	204	203	225	263	150	-	-	Ŷ	Ŷ
Ŭ	Laheg	3025	3300	3775	4000	1925	₽	÷	÷	Ŷ		Laheg	188	186	185	200	150	-	-	-	Ŷ
	Mareb	2000	2000	2000	4425	1925	-	-	÷	-		Mareb	150	150	150	269	150	-	-	\$	
	Rayma Sa'ada	3575 4025	3750 4050	4350 4000	3750 4100	1925 1925		₽	-	<u>ি</u>		Rayma Sa'ada	204	210	223 250	250 296	150 150			⊕ ⊕	<b>分</b> 分
	Sana'a	2925	3525	3800	4025	1925	÷	÷	÷	े रि		Sana'a	190	200	190	263	150	₽.	-		े र
	Sana'a city	3200	3525	3800	3950	1925	\$	4	1.	Ŷ		Sana'a city	198	196	190	269	150	-	-	₽.	Ŷ
	Shabwa	2750	2950	3775	3975	1925	Ŷ	₽	Û	Ŷ		Shabwa	195	188	206	281	150	-	-	Ŷ	Ŷ
	Soqatra Taiz	5225 5000	5500 4750	2975	3650	1925 1925		Ŷ	1 L	€ Û		Soqatra Taiz	165	165	150	206	150 150	-	Ŷ	4 4	1 A
	Taiz	5000	4750	5375	6750	1925	Υ		*	ĩ		Tdiz	250	250	275	303	150		-	*	Û
					_											_					
Commedia	Governorate	Current		Previou	s Period				of Chang	e (+/-10%)	Commodity	Governorate	Current		Previou	is Period			Direction (+/-10%)		
Commodity	Governorate	Month	ΙМ	3 M	6 M	Pre-Crisis	(+/- 5%) I M	(+/-10%) 3 M	(+/-10%) 6 M	(+/-10%) Pre-Crisis	Commodity	overnorate	Month	ΙМ	3 M	6 M	Pre-Crisis	(+/- 5%)	(+/-10%) 3 M	(+/-10%) 6 M	(+/-10%) Pre-Crisis
	Abyan	185	185	185	210	158	-	-	Ŷ	Ŷ		Abyan	500	500	400	483	313	-	Ŷ	-	Ŷ
1	Addaleh	226	218	300	325	158	-	Û.	₽.	Ŷ		Addaleh	498	500	508	528	313	-	-	-	Û
1	Aden Al Baidha	239	185 183	185 211	178 313	158 158	仓 仓	<u>ጉ</u>	<u>↑</u> ↓	<b>企</b>		Aden Al Baidha	413 460	405 450	400	488 530	313	-		\$ \$	습 습
1	Al Hodieda	245	193	229	313	158	<u>ប</u>	<u>ឋ</u>	÷	υ Ω		Al Hodieda	450	450	413	510	313	-	۷ ŵ	↓ 	ν ŵ
1	Al Jawf	160	160	155	281	158	-	-	\$			Al Jawf	508	500	500	504	313	-	-	-	Ŷ
1	Al Mahra Al Mahweet	190 240	190 185	190 300	176 231	158 158			-	<b>企</b>		Al Mahra Al Mahweet	420 500	430 475	430 475	450 468	313 313	-			<u>∲</u>
1	Amran	188	193	225	300	158	-			े रि		Amran	400	475	300	520	313	<u>^</u>	Ŷ		<b>企</b>
-	Dhamar	184	185	214	294	158	-	\$	÷	Ŷ	Beans	Dhamar	500	500	500	476	313	-	-	-	合
Petrol	Hadramout Hajja	175 240	176 186	190 198	206 314	158 158		<del>-</del>	1 1		Å	Hadramout Hajja	454	451	450	506 465	313 313	-	-	1) 1)	<b>û</b>
٦ ٩	Ibb	240	209	235	256	158	υ Υ	<u> </u>	-	<u>ি</u>	Red	Ibb	428	425	413	500	313	-	<b>1</b>		
	Laheg	188	186	185	193	158	-	-	-	Ŷ	"	Laheg	423	406	463	550	313	-	-	Ŷ	合
	Mareb Rayma	150 221	150 216	150 254	306 313	158 158	-		1) 1)			Mareb Rayma	508 488	500 503	500 388	493 505	313 313		-		<b>û</b>
	Sa'ada	221	223	275	331	158	-	÷	4	т û		Sa'ada	400	470	500	498	313	Ŷ	<u>↑</u> ₽	4	<u>습</u>
	Sana'a	238	203	180	306	158	û	<u>ن</u>	Ŷ	Ŷ		Sana'a	458	464	500	500	313	-	-	-	Ŷ
	Sana'a city Shabwa	238 231	200	180 225	313 306	158 158	<u>ث</u>	Û	0 0	<u>ث</u>		Sana'a city	460	469	500	513	313	-		<b>₽</b>	<b>û</b>
	Soqatra	185	199	150	235	158	<u>^</u>	Ŷ	÷	<u>습</u>		Shabwa Soqatra	508 608	500 625	500 600	490	313 313				<u>슈</u> 순
	Taiz	300	300	331	419	158	-	-	Ŷ	Ŷ		Taiz	513	505	475	583	313	-	-	\$	Ŷ
				Previou	s Period		ſ	Direction	of Chang						Previou	us Period			Direction	of Chang	e
Commodity	Governorate	Current			s Period				of Chang (+/-10%)		Commodity	Governorate	Current			us Period		(+/- 5%)	Direction (+/-10%)		
Commodity	Governorate	Current Month	IM	Previou 3 M	6 M	Pre-Crisis					Commodity	Governorate	Current Month	I M	Previou 3 M	as Period	Pre-Crisis				
Commodity	Abyan	Month 303	300	3 M 289	6 M 445	341	(+/- 5%)	(+/-10%)	(+/-10%) 6 M	(+/-10%) Pre-Crisis	Commodity	Abyan	<b>Month</b> 255	250	3 M 250	6 M 230	214	(+/- 5%)	(+/-10%) 3 M	(+/-10%) 6 M	(+/-10%) Pre-Crisis 습
Commodity	Abyan Addaleh	Month 303 298	300 293	3 M 289 308	6 M 445 403	341 341	(+/- 5%)	(+/-10%)	(+/-10%) 6 M & &	(+/-10%) Pre-Crisis U	Commodity	Abyan Addaleh	Month 255 321	250 310	<b>3 M</b> 250 250	6 M 230 228	214 214	(+/- 5%)	(+/-10%)	(+/-10%) 6 M	(+/-10%) Pre-Crisis 습
Commodity	Abyan	Month 303 298 300	300 293 298	3 M 289 308 300	6 M 445 403 391	341 341 341	(+/- 5%)	(+/-10%)	(+/-10%) 6 M & & & &	(+/-10%) Pre-Crisis	Commodity	Abyan	<b>Month</b> 255	250	3 M 250	6 M 230	214	(+/- 5%) I M 	(+/-10%) 3 M	(+/-10%) 6 M 습 습	(+/-10%) Pre-Crisis 습 습
Commodity	Abyan Addaleh Aden Al Baidha Al Hodieda	Month 303 298 300 306 310	300 293	3 M 289 308 300 315 290	6 M 445 403	341 341	(+/- 5%)	(+/-10%)	(+/-10%) 6 M & &	(+/-10%) Pre-Crisis U	Commodity	Abyan Addaleh Aden Al Baidha Al Hodieda	Month 255 321 244	250 310 243	<b>3 M</b> 250 250 240	6 M 230 228 240 227 241	214 214 214 214	(+/- 5%)	(+/-10%) 3 M	(+/-10%) 6 M	(+/-10%) Pre-Crisis 습
Commodity	Abyan Addaleh Aden Al Baidha Al Hodieda Al Jawf	Month 303 298 300 306	300 293 298 303	3 M 289 308 300 315 290 350	6 M 445 403 391 413	341 341 341 341 341 341 341 341	(+/- 5%)	(+/-10%)	(+/-10%) 6 M 	(+/-10%) Pre-Crisis	Commodity	Abyan Addaleh Aden Al Baidha Al Hodieda Al Jawf	Month 255 321 244 268 250 227	250 310 243 255 255 225 225	<b>3 M</b> 250 250 240 258 235 220	6 M 230 228 240 227	214 214 214 214 214 214 214 214	(+/- 5%) I M 	(+/-10%) 3 M	(+/-10%) 6 M 습 습	(+/-10%) Pre-Crisis 쇼 쇼 쇼
Commodity	Abyan Addaleh Aden Al Baidha Al Hodieda Al Jawf Al Mahra	Month 303 298 300 306 310	300 293 298 303 300	3 M 289 308 300 315 290 350 409	6 M 445 403 391 413 463 493 339	341 341 341 341 341 341 341 341	(+/- 5%)	(+/-10%) 3 M 	(+/-10%) 6 M & & & & & & & & & & & & & & & & & & &	(+/-10%) Pre-Crisis 장 장 · · ·	Commodity	Abyan Addaleh Aden Al Baidha Al Hodieda Al Jawf Al Mahra	Month 255 321 244 268 250 227 252	250 310 243 255 255 255 225 250	3 M 250 250 240 258 235 220 250	6 M 230 228 240 227 241 239 179	214 214 214 214 214 214 214 214 214	(+/- 5%) I M 	(+/-10%) 3 M	(+/-10%) 6 M 습 습 습 습 습	(+/-10%) Pre-Crisis 1 1 1 1 1 1 1 1 1 1 1 1 1
	Abyan Addaleh Aden Al Baidha Al Hodieda Al Jawf	Month 303 298 300 306 310	300 293 298 303 300	3 M 289 308 300 315 290 350	6 M 445 403 391 413 463	341 341 341 341 341 341 341 341	(+/- 5%)	(+/-10%)	(+/-10%) 6 M & & & & & & & & & & & & & & & & & & &	(+/-10%) Pre-Crisis	Commodity	Abyan Addaleh Aden Al Baidha Al Hodieda Al Jawf	Month 255 321 244 268 250 227	250 310 243 255 255 225	<b>3 M</b> 250 250 240 258 235 220	6 M 230 228 240 227 241	214 214 214 214 214 214 214 214	(+/- 5%) I M 	(+/-10%) 3 M	(+/-10%) 6 M 습 습	(+/-10%) Pre-Crisis 쇼 쇼 쇼
	Abyan Addaleh Aden Al Baidha Al Hodieda Al Jawf Al Mahra Al Mahweet	Month 303 298 300 306 310 350 359 285	300 293 298 303 300 350 369 280	3 M 289 308 300 315 290 350 409 340	6 M 445 403 391 413 463 493 339 445	341 341 341 341 341 341 341 341 341 341	(+/- 5%)	(+/-10%) 3 M 	(+/-10%) 6 M & & & & & & & & & & & & & & & & & & &	(+/-10%) Pre-Crisis		Abyan Addaleh Aden Al Baidha Al Hodieda Al Jawf Al Mahra Al Mahreet	Month 255 321 244 268 250 227 252 249	250 310 243 255 255 255 255 250 250	3 M 250 250 240 258 235 220 250 250	6 M 230 228 240 227 241 239 179 203	214 214 214 214 214 214 214 214 214 214	(+/- 5%) I M 	(+/-10%) 3 M	(+/-10%) 6 M 습 습 습 습 습	(+/-10%) Pre-Crisis 1 1 1 1 1 1 1 1 1 1 1 1 1
	Abyan Addaleh Aden Al Baidha Al Hodieda Al Jawf Al Mahra Al Mahra Al Mahra Dhamar Hadramout	Month 303 298 300 306 310 350 359 285 304 300 311	300 293 298 303 300 350 <b>369</b> <b>280</b> 305 300 304	3 M 289 308 300 315 290 350 409 340 300 285 308	6 M 445 403 391 413 463 493 339 445 515 386 355	341 341 341 341 341 341 341 341 341 341	(+/- 5%)	(+/-10%) 3 M 	(+/-10%) 6 M 공 공 유 유 유 유 유 유 유 유 유 유 유 유 유 유 유 유 유	(+/-10%) Pre-Crisis ↓ ↓ ↓ ↓ ↓ ↓ ↓ ↓ ↓ ↓ ↓ ↓ ↓		Abyan Addaleh Aden Al Baidha Al Hodieda Al Jawf Al Jawf Al Mahrea Al Mahweet Arran Dhamar Hadramout	Month 255 321 244 268 250 227 252 249 250 260 252	250 310 243 255 255 255 255 250 250 250 250 250 265 258	3 M 250 250 240 258 235 220 250 250 242 243 240	6 M 230 228 240 227 241 239 179 203 241 203 199	214 214 214 214 214 214 214 214 214 214	(+/- 5%) I M 	(+/-10%) 3 M	(+/-10%) 6 M 1 1 1 1 1 1 1 1 1 1 1 1 1 1 1 1 1 1 1	(+/-10%) Pre-Crisis
	Abyan Addaleh Aden Al Baidha Al Hodieda Al Jawf Al Mahra Al Mahra Al Mahra Dhamar	Month 303 298 300 306 310 350 <b>359</b> <b>285</b> 304 300 300 359 <b>359</b> <b>359</b> <b>359</b> <b>359</b> <b>359</b> <b>359</b> <b>359</b> <b>359</b> <b>359</b> <b>359</b> <b>359</b> <b>359</b> <b>359</b> <b>359</b> <b>359</b> <b>359</b> <b>359</b> <b>359</b> <b>359</b> <b>359</b> <b>359</b> <b>359</b> <b>359</b> <b>359</b> <b>359</b> <b>359</b> <b>359</b> <b>359</b> <b>359</b> <b>359</b> <b>359</b> <b>359</b> <b>359</b> <b>359</b> <b>359</b> <b>359</b> <b>359</b> <b>359</b> <b>359</b> <b>359</b> <b>359</b> <b>304</b> <b>300</b> <b>300</b> <b>300</b> <b>300</b> <b>300</b> <b>300</b> <b>300</b> <b>300</b> <b>300</b> <b>300</b> <b>300</b> <b>300</b> <b>300</b> <b>300</b> <b>300</b> <b>300</b> <b>300</b> <b>300</b> <b>300</b> <b>300</b> <b>300</b> <b>300</b> <b>300</b> <b>300</b> <b>300</b> <b>300</b> <b>300</b> <b>300</b> <b>300</b> <b>300</b> <b>300</b> <b>300</b> <b>300</b> <b>300</b> <b>300</b> <b>300</b> <b>300</b> <b>300</b> <b>300</b> <b>300</b> <b>300</b> <b>300</b> <b>300</b> <b>300</b> <b>300</b> <b>300</b> <b>300</b> <b>300</b> <b>300</b> <b>300</b> <b>300</b> <b>300</b> <b>300</b> <b>300</b> <b>300</b> <b>300</b> <b>300</b> <b>300</b> <b>300</b> <b>300</b> <b>300</b> <b>300</b> <b>300</b> <b>300</b> <b>300</b> <b>300</b> <b>300</b> <b>300</b> <b>300</b> <b>300</b> <b>300</b> <b>300</b> <b>300</b> <b>300</b> <b>300</b> <b>300</b> <b>300</b> <b>300</b> <b>300</b> <b>300</b> <b>300</b> <b>300</b> <b>300</b> <b>300</b> <b>300</b> <b>300</b> <b>300</b> <b>300</b> <b>300</b> <b>300</b> <b>300</b> <b>300</b> <b>300</b> <b>300</b> <b>300</b> <b>300</b> <b>300</b> <b>300</b> <b>300</b> <b>300</b> <b>300</b> <b>300</b> <b>300</b> <b>300</b> <b>300</b> <b>300</b> <b>300</b> <b>300</b> <b>300</b> <b>300</b> <b>300</b> <b>300</b> <b>300</b> <b>300</b> <b>300</b> <b>300</b> <b>300</b> <b>300</b> <b>300</b> <b>300</b> <b>300</b> <b>300</b> <b>300</b> <b>300</b> <b>300</b> <b>300</b> <b>300</b> <b>300</b> <b>300</b> <b>300</b> <b>300</b> <b>300</b> <b>300</b> <b>300</b> <b>300</b> <b>300</b> <b>300</b> <b>300</b> <b>300</b> <b>300</b> <b>300</b> <b>300</b> <b>300</b> <b>300</b> <b>300</b> <b>300</b> <b>300</b> <b>300</b> <b>300</b> <b>300</b> <b>300</b> <b>300</b> <b>300</b> <b>300</b> <b>300</b> <b>300</b> <b>300</b> <b>300</b> <b>300</b> <b>300</b> <b>300</b> <b>300</b> <b>300</b> <b>300</b> <b>300</b> <b>300</b> <b>300</b> <b>300</b> <b>300</b> <b>300</b> <b>300</b> <b>300</b> <b>300</b> <b>300</b> <b>300</b> <b>300</b> <b>300</b> <b>300</b> <b>300</b> <b>300</b> <b>300</b> <b>300</b> <b>300</b> <b>300</b> <b>300</b> <b>300</b> <b>300</b> <b>300</b> <b>300</b> <b>300</b> <b>300</b> <b>300</b> <b>300</b> <b>300</b> <b>300</b> <b>300</b> <b>300</b> <b>300</b> <b>300</b> <b>300</b> <b>300</b> <b>300</b> <b>300</b> <b>3</b>	300 293 298 303 300 350 369 280 305 300	<b>3 M</b> 289 308 300 315 290 350 409 340 300 <b>285</b>	6 M 445 403 391 413 463 493 339 445 515 386	341 341 341 341 341 341 341 341 341 341	(+/- 5%)	(+/-10%) 3 M 	(+/-10%) 6 M 공 공 공 공 	(+/-10%)           Pre-Crisis           문           E	Commodity	Abyan Addaleh Aden Al Baidha Al Hodieda Al Jawf Al Jawf Al Mahrea Al Mahrea Al Mahrea Dhamar	Month 255 321 244 268 250 227 252 249 250 250 250 250 250 250 250 250 250 255	250 310 243 255 255 255 255 250 250 250 250 250 265	<b>3 M</b> 250 250 240 258 235 <b>220</b> 250 250 242 242 243	6 M 230 228 240 227 241 239 179 203 241 203	214 214 214 214 214 214 214 214 214 214	(+/- 5%) I M 	(+/-10%) 3 M	(+/-10%) 6 M	(+/-10%) Pre-Crisis
	Abyan Addaleh Adean Al Baidha Al Hodieda Al Jawf Al Mahra Al Mahra Al Mahra Al Mahra Hadramout Hağia Ibb Laheg	Month 303 298 300 306 310 350 285 304 300 311 301	300 293 298 303 300 350 <b>369</b> <b>280</b> 305 300 304 300	3 M 289 308 300 315 290 350 409 340 300 285 308 350	<b>6 M</b> 445 403 391 413 463 493 <b>339</b> 445 515 386 355 500	341 341 341 341 341 341 341 341 341 341	(+/- 5%)	(+/-10%) 3 M 	(+/-10%) 6 M 공 공 유 유 유 유 유 유 유 유 유 유 유 유 유 유 유 유 유	(+/-10%) Pre-Crisis ↓ ↓ ↓ ↓ ↓ ↓ ↓ ↓ ↓ ↓ ↓ ↓ ↓		Abyan Addaleh Aden Al Baidha Al Baidha Al Jawf Al Mahra Al Mahra Al Mahweet Amran Dhamar Hadramout Hajja	Month 255 321 244 268 250 252 249 250 260 252 253	250 310 243 255 255 255 250 250 250 250 265 258 258 250	<b>3 M</b> 250 250 240 258 235 <b>220</b> 250 250 242 242 243 240 243	6 M 230 228 240 227 241 239 179 203 241 203 199 237	214 214 214 214 214 214 214 214 214 214	(+/- 5%) I M 	(+/-10%) 3 M	(+/-10%) 6 M	(+/-10%) Pre-Crisis
Oil (Vegetable)	Abyan Addaleh Aden Al Baidha Al Hodieda Al Jawf Al Mahva Al Mahva Al Mahva Hadramout Hadramout Hajja Ibb Laheg Mareb	Month 303 298 300 306 310 350 285 304 300 311 301 293 308 318	300 293 298 303 300 350 369 280 305 300 304 300 290 300 313	3 M 289 308 300 315 290 350 409 340 300 285 308 350 324 303 310	6 M 445 403 391 413 463 399 445 515 386 355 500 426 430 415	341 341 341 341 341 341 341 341 341 341	(+/- 5%)	(+/-10%) 3 M 	(+/-10%) 6 M 0 0 0 0 0 0 0 0 0 0 0 0 0 0 0 0 0 0 0	(+/-10%)           Pre-Crisis           문           E		Abyan Addaleh Aden Al Baidha Al Baidha Al Baidha Al Jawf Al Jawf Al Mahra Al Mahra Al Mahra Al Mahra Al Mahra Al Mahra Hadramout Hajja Ibb Dhamar Hadramout Hajja Laheg Mareb	Month 255 321 244 268 250 227 252 249 250 260 252 253 247 253 260	250 310 243 255 255 255 250 250 250 265 258 255 255 255 250 250 250 250 253	3 M 250 250 240 258 235 250 250 242 243 243 243 250 250 250 250 250	6 M 230 228 240 227 241 239 179 203 241 203 199 237 221 239 239	214 214 214 214 214 214 214 214 214 214	(+/- 5%) I M 	(+/-10%) 3 M	(+/-10%) 6 M	(+/-10%) Pre-Crisis
	Abyan Addaleh Adean Al Baidha Al Hodieda Al Jawf Al Mahra Al Mahra Al Mahra Al Mahra Hadramout Hağia Ibb Laheg	Month 303 298 300 306 310 350 <b>285</b> <b>285</b> 304 300 311 301 293 308 318 340	300 293 298 303 300 350 369 280 305 300 304 300 290 300 290 300 313 338	3 M 289 308 300 315 290 350 409 340 300 285 300 285 350 324 303	6 M 445 403 391 413 463 493 339 445 515 386 355 500 426 430 415 396	341 341 341 341 341 341 341 341 341 341	(+/- 5%)	(+/-10%) 3 M 	(+/-10%) 6 M 0 0 0 0 0 0 0 0 0 0 0 0 0 0 0 0 0 0 0	(+/-10%)           Pre-Crisis           문           E		Abyan Addaleh Addaleh Al Baidha Al Hodieda Al Hodieda Al Hodieda Al Mahra Al Mahra Al Mahra Maran Ibhamar Hadramout Hajja Ibb Laheg Mareb Rayma	Month 255 321 244 268 250 252 249 250 260 252 253 247 253 247 250 250 260 300	250 310 243 255 255 250 250 250 250 265 258 250 255 258 250 250 253 300	3 M 250 250 240 258 235 250 250 242 243 243 243 250 250	6 M 230 228 240 227 241 203 241 203 199 233 221 239 239 226	214 214 214 214 214 214 214 214 214 214	(+/- 5%) I M 	(+/-10%) 3 M 	(+/-10%) 6 M	(+/-10%)           Pre-Crisis           \$\vee\$
	Abyan Addaleh Aden Al Baidha Al Hodieda Al Jawf Al Mahra Al Mahra Al Mahra Dhamar Hadramout Hajja Ibb Laheg Mareb Rayma	Month 303 298 300 306 310 350 285 304 300 311 301 293 308 318	300 293 298 303 300 350 369 280 305 300 304 300 290 300 313	3 M 289 308 300 315 290 350 409 340 300 285 308 350 324 303 310	6 M 445 403 391 413 463 399 445 515 386 355 500 426 430 415	341 341 341 341 341 341 341 341 341 341	(+/- 5%)	(+/-10%) 3 M 	(+/-10%) 6 M 0 0 0 0 0 0 0 0 0 0 0 0 0 0 0 0 0 0 0	(+/-10%)           Pre-Crisis           문           E		Abyan Addaleh Aden Al Baidha Al Baidha Al Baidha Al Jawf Al Jawf Al Mahra Al Mahra Al Mahra Al Mahra Al Mahra Al Mahra Hadramout Hajja Ibb Dhamar Hadramout Hajja Laheg Mareb	Month 255 321 244 268 250 227 252 249 250 260 252 253 247 253 260	250 310 243 255 255 255 250 250 250 265 258 255 255 255 250 250 250 253	3 M 250 250 240 258 235 250 250 242 243 243 243 250 250 250 250 250	6 M 230 228 240 227 241 239 179 203 241 203 199 237 221 239 239	214 214 214 214 214 214 214 214 214 214	(+/- 5%) I M 	(+/-10%) 3 M	(+/-10%) 6 M	(+/-10%)           Pre-Crisis           \$\phi\$
	Abyan Abayan Addaleh Adaleh Al Baidha Al Hodieda Al Jawf Al Mahra Al Mahra Al Mahra Al Mahra Al Mahra Al Mahra Dhamar Hadramout Hajja Ibb Laheg Rayma Salada Sana'a Sana'a Sana'a	Month 303 298 300 306 310 350 350 350 354 304 300 311 301 293 308 318 340 350 290 290	300 293 298 303 300 350 305 305 300 305 300 300 290 300 313 338 350 288	3 M 289 300 315 290 340 340 300 285 308 350 328 303 310 334 455 285 285	6 M 445 403 391 413 463 493 <b>3391</b> 445 515 <b>386</b> <b>355</b> 500 426 430 415 <b>396</b> 511 498 501	341 341 341 341 341 341 341 341 341 341	(+/- 5%)	(+/-10%) 3 M 	(+/-10%) 6 M 0 0 0 0 0 0 0 0 0 0 0 0 0	(+/-10%) Pre-Crisis 		Abyan Abyan Addaleh Adalah Al Baidha Al Hodieda Al Jawf Al Jawf Al Mahra Al Mahra Al Mahra Al Mahra Al Mahra Al Mahra Al Mahra Hadramout Haija Lube Laheg Mareb Rayma Sa'ada Sana'a Sana'a	Month 255 321 244 268 250 252 249 250 260 252 253 247 253 247 253 263 300 253	250 310 243 255 255 250 250 250 250 250 255 258 250 250 253 300 250	3 M 250 250 258 235 250 250 250 250 243 240 243 240 243 250 250 250 300 250	6 M 230 228 240 227 241 239 179 203 241 203 199 237 221 239 239 226 239 229 239 226	214 214 214 214 214 214 214 214 214 214	(+/- 5%) I M 	(+/-10%) 3 M 	(+/-10%) 6 M	(+/-10%)           Pre-Crisis           \$\vee\$
	Abyan Addaleh Adaleh Al Baidha Al Hodieda Al Hodieda Al Jawf Al Mahra Al Mahra Al Mahra Al Mahra Al Mahra Al Mahra Hadramout Hajja Ibb Laheg Mareb Safada Safada Safada Safada	Month 303 298 300 306 310 350 350 350 369 304 300 311 301 293 308 318 340 350 290 305	300 293 298 303 300 350 <b>369</b> <b>280</b> 305 300 300 300 300 300 300 300 300 300	3 M 289 308 300 315 290 340 340 300 285 308 350 324 303 310 334 455 285 298	6 M 445 403 391 413 463 493 39 445 515 386 355 500 426 430 415 396 511 498 501 370	341 341 341 341 341 341 341 341 341 341	(+/- 5%)	(+/-10%) 3 M 	(+/-10%) 6 M 0 0 0 0 0 0 0 0 0 0 0 0 0	(+/-105) Pre-Crisis 0 0 0 0 0 0 0 0 0 0 0 0 0		Abyan Auklarleh Al Baidha Al Baidha Al Baidha Al Mahra Al Mahra Al Mahra Al Mahra Al Mahra Al Mahra Al Mahra Maran Dhamar Hadramout Halja Ilib Laheg Mareb Rayma Sa'ada Sana'a city Shabwa	Month 2255 321 244 260 250 222 250 260 252 253 260 253 253 247 253 260 300 253 254 253 300	250 310 243 255 255 250 250 250 250 250 258 258 250 250 250 250 253 300 250 253 300	3 M 250 250 240 258 235 250 250 242 242 243 240 243 250 250 300 300 350 250 325	6 M 230 228 240 227 241 239 203 241 203 241 203 241 203 241 203 241 237 221 239 226 239 239 226 239 235 234	214 214 214 214 214 214 214 214 214 214	(+/- 5%) I M 	(+/-10%) 3 M 	(+/-10%) 6 M	(+-10%)           Pre-Crisis           Q
	Abyan Abyan Addaleh Addaleh Al bidida Al Hodieda Al Hodieda Al Mahra Al Mahra Al Mahra Al Mahra Al Mahra Al Mahra Al Mahra Hadramout Hadramout Hadramout Hadramout Bama Sana'a Sana'a Sana'a Sana'a Sana'a Sana'a	Month 303 298 300 306 310 350 285 344 300 311 301 293 308 318 340 350 290 290 290 290 343	300 293 298 303 300 350 <b>369</b> <b>280</b> 305 300 304 300 290 300 304 313 338 350 288 288 350 288 300	3 M 289 308 300 315 290 409 340 350 409 340 300 285 308 350 324 303 310 311 312 285 285 285 285 285 285 285 28	6 M 445 403 391 413 463 493 <b>3391</b> 445 515 <b>386</b> <b>355</b> 500 426 430 415 <b>396</b> 511 498 501	341 341 341 341 341 341 341 341 341 341	(+/- 5%)	(+/-10%) 3 M 	(+/-10%) 6 M 3 3 3 3 3 3 3 3 3 3 3 3 3 3 3 3 3 3 3	(+/-10%) Pre-Crisis 		Abyan Audaleh Al dadeh Al Baidha Al Hadida Al Jawf Al Mahra Al Mahra Al Mahra Al Mahra Al Mahra Al Mahra Al Mahra Al Mahra Hadramout Hajja Ibb Laheg Laheg Laheg Rayma San'a city Shabya Songatra	Month 255 321 244 268 250 227 252 249 250 262 253 245 253 245 253 260 300 253 254 253 254 253 254 253 254 253 254 253 254 253 254 253 254 253 255 255 255 255 255 255 255 255 255	250 310 243 255 255 250 250 250 250 250 255 258 250 253 253 253 300 250 253 253 350 250 258 253 359 263	3 M 250 240 258 235 250 250 250 250 242 243 240 243 240 243 250 250 250 250 250 250 250 250	6 M 230 228 240 227 241 239 179 203 241 203 199 237 221 239 239 226 239 229 239 226	214 214 214 214 214 214 214 214 214 214	(+/- 5%) I M 	(+/-10%) 3 M 	(+/-10%) 6 M	(+-10%)           Pre-Crisis           0
	Abyan Addaleh Adaleh Al Baidha Al Hodieda Al Hodieda Al Jawf Al Mahra Al Mahra Al Mahra Al Mahra Al Mahra Al Mahra Hadramout Hajja Ibb Laheg Mareb Safada Safada Safada Safada	Month 303 298 300 306 310 350 350 350 369 304 300 311 301 293 308 318 340 350 290 305	300 293 298 303 300 350 <b>369</b> <b>280</b> 305 300 300 300 300 300 300 300 300 300	3 M 289 308 300 315 290 340 340 300 285 308 350 324 303 310 334 455 285 298	6 M 445 403 391 413 463 493 39 445 515 386 355 500 426 430 415 396 511 498 501 370	341 341 341 341 341 341 341 341 341 341	(+/- 5%)	(+/-10%) 3 M 	(+/-10%) 6 M 3 4 5 5 5 5 5 5 5 5 5 5 5 5 5	(+/-10%) Pre-Crisis 		Abyan Auklarleh Al Baidha Al Baidha Al Baidha Al Mahra Al Mahra Al Mahra Al Mahra Al Mahra Al Mahra Al Mahra Maran Dhamar Hadramout Halja Ilib Laheg Mareb Rayma Sa'ada Sana'a city Shabwa	Month 2255 321 244 260 250 222 250 260 252 253 260 253 253 247 253 260 300 253 254 253 300	250 310 243 255 255 250 250 250 250 250 258 258 250 250 250 250 253 300 250 253 300	3 M 250 250 240 258 235 250 250 242 242 243 240 243 250 250 300 300 350 250 325	6 M 230 228 240 227 241 239 203 241 203 241 203 241 203 241 203 241 237 221 239 226 239 239 226 239 235 234	214 214 214 214 214 214 214 214 214 214	(+/- 5%) I M 	(+/-10%) 3 M 	(+/-10%) 6 M	(+-10%)           Pre-Crisis           Q
	Abyan Abyan Addaleh Addaleh Al bidida Al Hodieda Al Hodieda Al Mahra Al Mahra Al Mahra Al Mahra Al Mahra Al Mahra Al Mahra Hadramout Hadramout Hadramout Hadramout Bama Sana'a Sana'a Sana'a Sana'a Sana'a Sana'a	Month 303 298 300 306 310 350 285 344 300 311 301 293 308 318 340 350 290 290 290 290 343	300 293 298 303 300 350 <b>369</b> <b>280</b> 305 300 304 300 290 300 304 313 338 350 288 288 350 288 300	3 M 289 308 300 315 290 350 409 340 300 285 308 350 324 303 310 334 455 285 285 285 298 330 331	6 M 445 445 403 391 413 463 493 139 445 515 515 515 515 5386 430 426 430 426 430 426 511 438 555 501 511 515 515 515 515 515	341 341 341 341 341 341 341 341 341 341	(+/- 5%) I M 	(+/-10%) 3 M 	(*/-10%) 6 M 0 0 0 0 0 0 0 0 0 0 0 0 0 0 0 0 0 0 0	(+/-10%) Pre-Crisis & & & & & & & & & & & & &		Abyan Audaleh Al dadeh Al Baidha Al Hadida Al Jawf Al Mahra Al Mahra Al Mahra Al Mahra Al Mahra Al Mahra Al Mahra Al Mahra Hadramout Hajja Ibb Laheg Laheg Laheg Rayma San'a city Shabya Songatra	Month 255 321 244 268 250 227 252 249 250 262 253 245 253 245 253 260 300 253 254 253 254 253 254 253 254 253 254 253 254 253 254 253 254 253 255 255 255 255 255 255 255 255 255	250 310 243 255 255 250 250 250 250 250 255 258 250 253 253 253 300 250 253 253 350 250 258 253 359 263	3 M 250 250 240 258 235 250 250 242 243 250 250 250 250 250 250 250 250	6 M 230 228 240 227 239 241 241 203 199 241 241 241 221 239 239 239 239 239 239 239 239	214 214 214 214 214 214 214 214 214 214	(+/- 5%) I M 	(+/-10%) 3 M 	(+/-10%) 6 M 0 0 0 0 0 0 0 0 0 0 0 0 0 0 0 0 0 0 0	(+-10%)           Pre-Crisis           0
Oil (Vegetable)	Abyan Abayan Addaleh Adaleh Al Bolida Al Hodieda Al Hodieda Al Hodieda Al Mahra Al Mahra Al Mahra Al Mahra Al Mahra Hajia Ubb Laheg Hajia Ubb Laheg Rayma Sa'ada Sana'a city Shabwa Soqatra Taiz	Month           303           298           300           336           310           355           285           304           300           311           301           293           300           311           301           293           308           318           340           350           290           290           305           343           331	300 293 298 300 350 350 300 305 300 304 300 290 304 300 311 338 288 288 288 288 333	3 M 289 308 300 315 290 350 409 340 300 285 308 350 324 303 310 334 455 285 285 285 298 330 331	6 M 445 445 403 391 413 391 463 463 463 463 463 463 465 500 415 500 415 511 498 501 439 601 403 403 405 500 500	341 341 341 341 341 341 341 341 341 341	(+/- 5%) I M 	(+/-10%) 3 M 	(+/-10%) 6 M 8 8 9 8 9 8 8 8 8 8 8 8 8 8 8 8 8 8 8	(+/-10%) Pre-Crisis 	Sugar	Abyan Abyan Abyan Addaleh Aden Al Baidhae Al Hodieda Al Iawf Al Mahra Al Mahra Al Mahra Al Mahra Al Mahra Al Mahran Hadramout Hagia Dhamar Hadramout Hagia Dhamar Sa'ada Sana'a Sana'a Sana'a Sana'a City Shabwa Songatra Taiz	Month 255 321 244 268 250 227 252 249 250 252 260 252 253 247 253 260 300 253 254 253 254 253 354 270 300	250 310 243 255 255 250 250 250 250 250 258 258 250 250 253 253 300 250 253 300 250 253 300	3 M 250 250 240 258 235 250 242 242 243 250 250 250 250 250 250 250 250	6 M 230 228 240 241 239 241 239 241 203 241 203 241 203 241 203 241 203 241 203 241 203 243 208 208 208 208 208 208 208 208	214 214 214 214 214 214 214 214 214 214	(+/- 5%) I M 	(+/-10%) 3 M 	(+/-10%) 6 M 9 9 9 9 9 9 9 9 9 9 9 9 9 9 9 9 9 9 9	(+-10%) Pre-Crisis 0 0 0 0 0 0 0 0 0 0 0 0 0
	Abyan Abyan Addaleh Addaleh Al bidida Al Hodieda Al Hodieda Al Mahra Al Mahra Al Mahra Al Mahra Al Mahra Al Mahra Al Mahra Hadramout Hadramout Hadramout Hadramout Bama Sana'a Sana'a Sana'a Sana'a Sana'a Sana'a	Month 303 298 300 306 310 355 285 304 300 311 301 293 308 318 340 350 290 290 305 343 331	300 293 298 303 300 350 <b>369</b> <b>280</b> 305 300 304 300 290 300 304 313 338 350 288 288 350 288 300	3 M 289 308 300 315 290 350 409 340 300 285 308 350 324 303 310 334 455 285 285 285 298 330 331	6 M 445 445 403 391 413 463 493 139 445 515 515 515 515 515 5386 430 426 430 426 430 426 511 438 555 500 511 438 426 511 515 515 515 515 515 515 51	341 341 341 341 341 341 341 341 341 341	(+/- 5%) I M 	(+/-10%) 3 M 	(+/-10%) 6 M 8 8 9 8 9 8 8 8 8 8 8 8 8 8 8 8 8 8 8	(+/-10%) Pre-Crisis 		Abyan Audaleh Al dadeh Al Baidha Al Hadida Al Jawf Al Mahra Al Mahra Al Mahra Al Mahra Al Mahra Al Mahra Al Mahra Al Mahra Hadramout Hajja Ibb Laheg Laheg Laheg Kayma San'a city Shabya Songatra	Month 255 321 244 268 250 227 249 250 252 249 250 252 249 250 252 249 250 252 249 250 252 253 260 300 253 254 253 254 253 300 253 254 250 300 253 254 250 250 252 253 254 250 255 25 25 25 25 25 25 25 25 25 25 25 25	250 310 243 255 255 250 250 250 250 250 255 258 250 253 253 253 300 250 253 253 350 250 258 253 359 263	3 M 250 250 240 258 235 250 250 242 243 250 250 250 250 250 250 250 250	6 M 230 228 240 227 239 241 241 203 199 241 241 241 221 239 239 239 239 239 239 239 239	214 214 214 214 214 214 214 214 214 214	(+/- 5%) I M 	(+/-10%) 3 M 	(+/-10%) 6 M 9 9 9 9 9 9 9 9 9 9 9 9 9 9 9 9 9 9 9	(+-10%) Pre-Crisis 0 0 0 0 0 0 0 0 0 0 0 0 0
Oil (Vegetable)	Abyan Abyan Addaleh Addaleh Al addida Al Jawf Al Molidida Al Hodieda Al Hodieda Al Mahra Al M	Month           303           298           300           336           310           355           285           304           300           311           301           293           300           311           301           293           308           318           340           350           290           290           305           343           331	300 293 298 300 350 350 300 305 300 304 300 290 304 300 311 338 288 288 288 288 333	3 M 289 308 300 315 290 350 409 340 300 285 308 350 324 303 310 334 455 285 285 285 298 330 331	6 M 445 445 403 391 413 391 463 463 463 463 463 463 465 500 415 500 415 511 498 501 439 601 403 403 405 500 500	341 341 341 341 341 341 341 341 341 341	(+/- 5%) I M 	(*/-10%) 3 M = - - - - - - - - - - - - - - - - - -	(+1-10%) 6 M 3 4 4 5 5 5 5 5 5 5 5 5 5 5 5 5	(+/-105) Pre-Crisis 	Sugar	Abyan Abyan Advaleh Aden Al Baidha Al Hodieda Al Jawf Al Jawf Al Jawf Al Mahweet Anran Dhamar Hadramout Haija Ibb Laheg Mareb Rayma Sal'ada Sana'a city Salada Sana'a city Shabwa Songatra Taiz	Month 255 321 244 268 250 227 252 249 250 252 260 252 253 247 253 260 300 253 254 253 254 253 354 270 300	250 310 243 255 255 250 250 250 250 250 258 258 250 250 253 253 300 250 253 300 250 253 300	3 M 250 250 240 258 235 250 242 242 243 250 250 250 250 250 250 250 250	6 M 230 228 240 241 239 241 239 241 203 241 203 241 203 241 203 241 203 241 203 241 203 243 208 208 208 208 208 208 208 208	214 214 214 214 214 214 214 214 214 214	(+/- 5%) I M 	(+/-10%) 3 M - - - - - - - - - - - - -	(+/-10%) 6 M 9 9 9 9 9 9 9 9 9 9 9 9 9 9 9 9 9 9 9	(+/-10%)           Pre-Crisis
Oil (Vegetable)	Abyan Addaleh Adaleh Al Baidha Al Hodieda Al Jawf Al Mahra Al Mahra Al Mahra Al Mahra Al Mahra Al Mahra Al Mahra Al Mahra Al Mahra Hağamout Hağa Hağa Hağa Hağa Hağa Rama Sand	Month 303 298 300 306 310 350 285 304 300 311 301 293 308 318 308 318 309 309 319 Current Month 164 144	300 293 298 303 300 300 300 300 300 300 300 300 30	3 M 289 308 300 315 290 350 409 340 300 285 308 350 324 303 310 312 285 285 298 330 331 Previot 3 M	6 M 445 403 391 413 391 463 463 463 463 463 463 463 463	341           341	(+/- 5%) I M 	(*/-10%) 3 M = - - - - - - - - - - - - - - - - - -	(*/-10%) 6 M 3 3 3 3 4 3 3 4 3 3 4 3 3 4 3 4 4 5 5 6 4 5 5 5 5 6 6 7 5 7 5 7 5 7 5 7 5 7 5 7 5 7 5 7 7 7 7 7 7 7 7 7 7 7 7 7	(+/-105) Pre-Crisis 	Sugar	Abyan Abyan Adaladeh Al Baidha Al Baidha Al Mahra Al Mahra Al Mahra Al Mahra Al Mahra Al Mahra Al Mahra Al Mahra Hadramout Hadramout Haija Ilibo Laheg Mareb Rayma Sa'ada Sana'a City Shabwa Sogatra Taiz Governorate Abyan Addaleh	Month 255 321 249 250 252 249 250 252 249 250 252 249 250 252 249 253 260 300 253 254 253 260 300 253 254 270 300 253 254 270 300	250 310 243 255 255 250 250 250 250 250 250 250 250	3 M 250 250 240 258 235 200 250 242 243 243 243 250 250 250 300 50 250 300 50 250 300 50 250 300 50 250 300 50 250 300 250 300 250 250 300 250 250 250 250 242 243 250 250 250 250 242 243 250 250 250 250 250 250 242 250 250 250 250 250 242 250 250 250 250 250 250 250 25	6 M 230 228 240 241 239 241 239 241 203 241 203 241 203 237 221 239 237 223 239 237 239 236 239 235 239 235 239 235 239 235 239 235 239 235 239 235 239 235 239 235 239 237 239 237 239 237 239 237 239 237 239 237 239 237 239 237 239 237 239 237 239 237 239 237 239 237 239 237 239 237 239 237 239 237 239 235 239 235 239 235 239 235 235 235 235 235 235 235 235	214 214 214 214 214 214 214 214 214 214	(+/- 5%) I M 	(+/-10%) 3 M - - - - - - - - - - - - -	(+/-10%) 6 M 9 9 9 9 9 9 9 9 9 9 9 9 9	(+/-10%) Pre-Crisis 0 0 0 0 0 0 0 0 0 0 0 0 0
Oil (Vegetable)	Abyan Abyan Addaleh Addaleh Al addida Al Jawf Al Molidida Al Hodieda Al Hodieda Al Mahra Al M	Month           303           298           300           336           310           355           285           304           300           311           301           293           304           300           311           301           293           308           318           340           350           290           290           305           343           311           Current           Month           164           177	300 293 298 303 300 300 300 290 300 300 300 300 300 300 300 300 300 3	3 M 289 308 300 315 290 350 409 340 300 285 308 350 324 303 310 334 455 285 285 285 285 285 285 330 331 Previot 3 M 150	6 M 445 445 445 403 391 413 394 463 463 463 463 463 463 463 46	341 341 341 341 341 341 341 341 341 341	(+/- 5%) I M 	(+/-10%) 3 M  - - - - - - - - - - - - - - - - -	(+/-10%) 6 M 3 4 4 5 5 5 5 5 5 5 5 5 5 5 5 5	(+/-105) Pre-Crisis 	Sugar	Abyan Advaleh Advareh Advaleh Al Hotietda Al Hotietda Al Hotietda Al Hotietda Al Mahweet Amran Dhamar Hadramout Hajja Ub Labeg Mareb Hadramout Hajja Lib Labeg Mareb Mareb Sana'a Sana'a Sana'a Ciy Shabwa Sonatra Taiz	Month           255           321           244           268           250           227           252           249           250           252           249           250           252           253           260           300           253           254           253           354           270           300           Current           Month           260           283           263	250 310 243 255 255 250 250 250 258 250 258 250 253 253 253 253 253 253 250 250 258 253 300 250 258 253 300	3 M 250 250 240 258 235 250 250 242 242 243 250 250 250 250 250 250 250 250	6 M 230 228 240 241 239 241 239 241 203 241 203 241 203 241 203 241 203 241 203 241 203 241 203 241 203 203 203 203 203 203 203 203	214 214 214 214 214 214 214 214 214 214	(+/- 5%) I M 	(+/-10%) 3 M - - - - - - - - - - - - -	(+/-10%) 6 M 9 9 9 9 9 9 9 9 9 9 9 9 9 9 9 9 9 9 9	(+/-10%) Pre-Crisis © © © © © © © © © © © © ©
Oil (Vegetable)	Abyan Abjan Addaleh Adaleh Al addaleh Al Hodieda Al Hodieda Al Hohveet Amran Dhamar Hadramout Halja Db Hadramout Halja Db Laheg Mareb Rayma Sanda Sanda city Shabya Soqatra Taiz	Month 303 298 300 306 310 350 285 304 300 311 301 293 308 318 308 318 309 309 319 Current Month 164 144	300 293 298 303 300 300 300 300 300 300 300 300 30	3 M 289 308 300 315 290 350 409 340 300 285 308 350 324 303 310 312 285 285 298 330 331 Previot 3 M	6 M 445 403 391 413 391 463 463 463 463 463 463 463 463	341           341	(+/- 5%) I M 	(*/-10%) 3 M = - - - - - - - - - - - - - - - - - -	(*/-10%) 6 M 3 3 3 3 4 3 3 4 3 3 4 3 3 4 3 4 4 5 5 6 4 5 5 5 5 6 6 7 5 7 5 7 5 7 5 7 5 7 5 7 5 7 5 7 7 7 7 7 7 7 7 7 7 7 7 7	(+/-105) Pre-Crisis 	Sugar	Abyan Abyan Adaladeh Al Baidha Al Baidha Al Mahra Al Mahra Al Mahra Al Mahra Al Mahra Al Mahra Al Mahra Al Mahra Hadramout Hadramout Haija Ilibo Laheg Mareb Rayma Sa'ada Sana'a City Shabwa Sogatra Taiz Governorate Abyan Addaleh	Month 255 321 249 250 252 249 250 252 249 250 252 249 250 252 249 253 260 300 253 254 253 260 300 253 254 270 300 253 254 270 300	250 310 243 255 255 250 250 250 250 250 250 250 250	3 M 250 250 240 258 235 200 250 242 243 243 243 250 250 250 300 50 250 300 50 250 300 50 250 300 50 250 300 50 250 300 250 300 250 250 300 250 250 250 250 242 243 250 250 250 250 242 243 250 250 250 250 250 250 242 250 250 250 250 250 242 250 250 250 250 250 250 250 25	6 M 230 228 240 241 239 241 239 241 203 241 203 241 203 237 221 239 237 223 239 237 239 236 239 235 239 235 239 235 239 235 239 235 239 235 239 235 239 235 239 235 239 237 239 237 239 237 239 237 239 237 239 237 239 237 239 237 239 237 239 237 239 237 239 237 239 237 239 237 239 237 239 237 239 237 239 235 239 235 239 235 239 235 235 235 235 235 235 235 235	214 214 214 214 214 214 214 214 214 214	(+/- 5%) I M 	(+/-10%) 3 M - - - - - - - - - - - - -	(+/-10%) 6 M 9 9 9 9 9 - - 9 9 - - - 9 9 - - - 9 9 - - - - - - - - - - - - -	(+/-10%) Pre-Crisis 0 0 0 0 0 0 0 0 0 0 0 0 0
Oil (Vegetable)	Abyan Abjan Addaleh Addaleh Al aloidida Al Hodicda Al Hodicda Al Mahra Al Mahra Al Mahra Al Mahra Hadramout Hajja Dba Hadramout Hajja Dba Hadramout Hajja Dba Hadramout Hajja Dba Hadramout Hajja Sana'S Sana'S Sana'S Sana'S Sana'S Sana'S Sana'S Sana'S Sana'S Sana	Month           303           298           300           336           310           350           385           304           300           311           301           393           304           300           311           301           293           308           318           340           350           290           290           305           343           311           305           343           3131           Current           Month           164           177           184           177           184           175	300 293 298 303 300 350 280 300 300 300 300 300 300 300 300 300 3	3 M 289 308 300 315 290 350 409 340 300 285 308 350 324 303 310 331 310 334 455 285 285 285 285 330 331 Previot 3 M 150	6 M 445 445 445 443 391 413 391 463 443 493 393 445 515 500 426 430 445 515 500 426 430 435 551 500 426 430 435 551 500 426 435 555 500 426 435 555 500 426 435 555 500 426 435 555 500 426 435 555 500 426 435 555 500 426 435 555 500 426 435 555 550 430 435 555 550 430 435 555 550 430 435 555 550 430 435 555 550 430 435 555 557 380 555 557 557 380 555 557 557 557 557 557 557 55	341 341 341 341 341 341 341 341 341 341	(+/- 5%) I M 	(+/-10%) 3 M - - - - - - - - - - - - -	(+1-10%) 6 M 3 4 4 5 5 5 5 5 5 5 5 5 5 5 5 5	(+/-105) Pre-Crisis 	Sugar	Abyan Advaleh Advan A Baidha Al Hotileda Al Jawf Al Hotileda Al Jawf Al Mahweet Amran Dhamar Hadramout Hajja Ibb Laheg Mareb Hadramout Hajja Ibb Laheg Sahara Saha	Month 255 321 244 268 250 252 249 250 252 249 250 252 253 247 253 260 300 253 254 253 264 253 254 253 254 253 254 253 260 300	250 310 243 255 255 250 250 250 250 258 253 253 253 253 253 253 253 253 250 250 258 253 300 250 258 253 300 250 258 253 300 250 258 253 300 250 255 255 255 255 255 255 255 255 2	3 M 250 250 240 258 235 250 250 242 242 243 250 250 250 250 250 250 250 250	6 M 230 228 240 241 239 241 239 241 203 241 203 241 203 241 203 241 203 241 203 241 209 239 239 239 239 239 239 239 23	214 214 214 214 214 214 214 214 214 214	(+/- 5%) I M 	(+/-10%) 3 M - - - - - - - - - - - - -	(+/-10%) 6 M 9 9 9 9 9 9 9 9 9 9 9 9 9 9 9 9 9 9 9	(+/-10%) Pre-Crisis © © © © © © © © © © © © ©
Oil (Vegetable)	Abyan Abyan Addaleh Addaleh Al addida Al Hodieda Al Hodieda Al Mahra Al Mahra Laheg Mareb Rayma Sa'ada Sana'a city Shabva Soqatra Talz Covernorate Abyan Addaleh Aden Al Baidha Al Hoideda Al Hoideda Al Hoideda	Month 303 298 300 306 310 350 285 300 311 301 300 311 301 293 308 318 340 350 290 305 343 31 301 305 344 144 177 184 144 177 184 142 156	300 293 298 303 300 350 365 300 300 313 300 280 300 313 380 288 288 333 300 288 288 333 300 211 70 51 51 170	3 M 289 308 300 315 290 350 409 350 300 285 300 300 300 300 300 300 300 30	6 M 445 403 391 413 391 463 463 463 463 463 463 463 465 515 500 426 515 500 615 500 500 500 500 500 500 500 5	341 341 341 341 341 341 341 341 341 341	(+/- 5%) I M 	(+/-10%) 3 M  - - - - - - - - - - - - - - - - -	(*/-10%) 6 M 3 4 4 5 5 5 5 5 5 5 5 5 5 5 5 5	(+/-105) Pre-Crisis 	Sugar	Abyan Ablaleh Adalah Al adalah Al Baidha Al Jawf Al Jawf Al Mahra Al Mahra Al Mahra Bayma Sa'ada Sana'a city Salada Sana'a city Sabaya Sana'a city Sabaya Sana'a city Sabaya Sana'a city Sabaya Sana'a Al Salah Adalah Ad Baidha Al Baidha	Month 255 321 244 268 250 252 249 250 262 253 249 250 260 252 253 247 253 260 300 253 254 253 260 300 253 254 253 260 300 253 254 253 260 300 253 254 253 260 300 253 254 253 260 263 260 263 263 263 263 264 263 263 263 264 263 263 264 263 263 264 263 264 265 263 265 263 265 263 265 263 265 263 265 263 265 263 265 263 265 263 265 265 265 265 265 265 265 265 265 265	250 310 310 243 255 255 250 250 250 250 258 253 300 250 258 253 300 258 253 300 258 253 300 258 253 300 258 253 300 258 253 300 250 258 253 300 255 253 300 255 253 300 255 253 300 255 253 253 253 253 253 253 253 253 253	3 M 250 250 240 258 235 250 250 242 243 243 243 244 243 250 250 250 250 250 250 250 250	6 M 230 228 240 241 239 241 203 241 203 241 203 241 203 241 203 241 203 241 203 241 203 241 208 208 208 208 208 208 208 208	214 214 214 214 214 214 214 214 214 214	(+/- 5%) I M 	(+/-10%) 3 M 	(+/-10%) 6 M 9 9 9 9 9 9 9 9 9 9 9 9 9	(+/-10%) Pre-Crisis © © © © © © © © © © (+/-10%) Pre-Crisis © © © © © © © © © © © © ©
(eldetage) Oil (Commodity	Abyan Abjan Addaleh Addaleh Al aloidida Al Hodicda Al Hodicda Al Mahra Al Mahra Al Mahra Al Mahra Hadramout Hajja Dba Hadramout Hajja Dba Hadramout Hajja Dba Hadramout Hajja Dba Hadramout Hajja Sana'S Sana'S Sana'S Sana'S Sana'S Sana'S Sana'S Sana'S Sana'S Sana	Month           303           298           300           336           310           350           385           304           300           311           301           393           304           300           311           301           293           308           318           340           350           290           290           305           343           311           305           343           3131           Current           Month           164           177           184           177           184           175	300 293 298 303 300 350 280 300 300 300 300 300 300 300 300 300 3	3 M 289 308 300 315 290 350 409 340 300 285 308 350 324 303 310 331 310 334 455 285 285 285 285 330 331 Previot 3 M 150	6 M 445 445 445 443 391 413 391 463 443 493 393 445 515 500 426 430 445 515 500 426 430 435 515 500 426 430 435 555 500 426 435 555 500 426 435 555 500 426 435 555 500 426 435 555 500 426 435 555 500 426 435 555 500 426 435 555 500 426 435 555 557 500 426 430 435 555 557 500 426 430 435 555 557 500 426 430 435 555 557 557 557 557 557 557 5	341 341 341 341 341 341 341 341 341 341	(+/- 5%) I M 	(+/-10%) 3 M - - - - - - - - - - - - -	(+1-10%) 6 M 3 4 4 5 5 5 5 5 5 5 5 5 5 5 5 5	(+/-105) Pre-Crisis 3 4 4 5 	Sugar	Abyan Advaleh Advan A Baidha Al Hotileda Al Jawf Al Hotileda Al Jawf Al Mahweet Amran Dhamar Hadramout Hajja Ibb Laheg Mareb Hadramout Hajja Ibb Laheg Sahara Saha	Month 255 321 244 268 250 252 249 250 252 249 250 252 253 247 253 260 300 253 254 253 264 253 254 253 254 253 254 253 260 300	250 310 243 255 255 250 250 250 250 258 253 253 253 253 253 253 253 253 250 250 258 253 300 250 258 253 300 250 258 253 300 250 258 253 300 250 255 255 255 255 255 255 255 255 2	3 M 250 250 240 258 235 250 250 242 242 243 250 250 250 250 250 250 250 250	6 M 230 228 240 241 239 241 239 241 239 237 221 239 226 239 225 234 239 235 234 239 235 234 239 235 234 6 M 230 310 210 210 237 239 237 239 237 239 237 239 237 239 237 239 237 239 237 239 237 239 237 239 237 239 237 239 239 237 239 237 239 239 237 239 237 239 239 239 239 237 239 239 239 239 239 239 239 239	214 214 214 214 214 214 214 214 214 214	(+/- 5%) I M 	(+/-10%) 3 M - - - - - - - - - - - - -	(+/-10%) 6 M 9 9 9 9 9 9 9 9 9 9 9 9 9 9 9 9 9 9 9	(+/-10%)           Pre-Crisis           Pre-
(eldetage) Oil (Commodity	Abyan Addaleh Adaleh Al Baidha Al Hodieda Al Jawf Al Mahra Al Mahra Al Mahra Dhamar Hadramout Hajja Ibb Laheg Mareb Rayma Sa'ada Sana'a city Shabwa Soqatra Taiz <b>Governorate</b> Abyan Addaleh Adsaleh Adsaleh Al Baidha Al Baidha Al Mahra	Month           303           298           300           306           310           350           285           304           300           311           301           293           308           318           304           350           290           290           290           305           343           311           301           290           290           290           290           305           343           311           312           Wonth           164           144           177           155           155           155           155           155           155           152	300 293 298 303 300 300 300 300 300 300 300 300 30	3 M 289 308 300 315 290 350 409 340 300 285 308 350 331 303 310 331 310 331 310 331 310 331 311 303 310 315 285 288 330 311 315 150 148 150 150	6 M 445 443 391 413 391 443 463 463 463 463 463 463 463	341 341 341 341 341 341 341 341 341 341	(+/- 5%) I M 	(+/-10%) 3 M - - - - - - - - - - - - -	(*/-10%) 6 M 3 4 4 5 5 5 5 5 5 5 5 5 5 5 5 5	(+/-105) Pre-Crisis 	Commodity	Abyan Abyan Addaleh Al Baidha Al Baidha Al Mahra Al Mahra Al Mahra Al Mahra Rayma Hadramout Hadramout Hadramout Hajja Ilub Laheg Mareb Rayma Sa'ada Sana'Sana Sana'S Sana'S Sana'S Sana'S Sana'S Sana'S Sana'S Sana	Month 255 321 249 250 252 249 250 252 249 250 252 249 250 253 260 300 253 260 300 253 264 270 300 253 254 253 268 270 300	250 310 243 255 255 250 250 250 250 258 258 250 253 253 253 253 253 300 255 253 253 300 255 253 253 300 250 253 253 253 300 250 250 250 250 250 250 250 250 250 2	3 M 250 250 240 255 250 250 250 250 250 250 25	6 M 230 228 240 241 239 241 239 241 239 237 239 235 239 239 235 239 235 239 235 239 235 239 235 239 235 239 235 239 235 239 235 239 235 239 235 239 235 239 235 239 235 239 235 239 235 239 239 235 234 239 235 239 235 234 236 236 236 236 236 236 236 236	214           217           217           217           217           217           217           217           217	(+/- 5%) I M 	(+/-10%) 3 M - - - - - - - - - - - - -	(+/-10%) 6 M 9 9 9 9 9 9 9 9 9 9 9 9 9 9 9 9 9 9 9	(+/-10%) Pre-Crisis © © © © © © © © © © (+/-10%) Pre-Crisis © © © © © © © © © © © © ©
(eldetage) Oil (Commodity	Abyan Addaleh Adaleh Al Baidha Al Hodieda Al Jawf Al Mahra Al Mahra Al Mahra Dhamar Hadramout Hajja Ibb Laheg Mareb Rayma Sa'ada Sana'a city Shabwa Soqatra Taiz Governorate Abyan Addaleh Adaleh Al Baidha Al Baidha Al Baidha Al Baidha Al Mahra	Month           303           298           300           350           350           364           300           310           350           304           300           311           301           293           308           318           304           350           290           290           290           305           343           311           164           144           144           177           164           144           142           155           155           155           155           155           150           150	300 293 298 303 300 300 300 300 300 300 300 300 30	3 M 289 308 300 315 290 350 409 340 300 285 308 350 326 308 350 327 308 350 308 350 308 350 308 350 308 350 308 350 308 350 308 350 308 350 308 350 308 350 308 350 308 350 308 350 308 350 308 350 308 350 308 350 350 350 350 350 350 350 350	6 M 445 443 391 413 391 443 463 463 463 463 463 463 463	341 341 341 341 341 341 341 341 341 341	(+/- 5%) I M 	(+/-10%) 3 M - - - - - - - - - - - - -	(*/-10%) 6 M 3 4 4 5 5 5 5 5 5 5 5 5 5 5 5 5	(+/-105) Pre-Crisis 3 4 4 5 	Commodity	Abyan Abyan Adalaleh Al Baidha Al Baidha Al Mahra Al Mahra Al Mahra Al Mahra Al Mahra Sa'ada Sana'a City Shabwa Sana'a City Shabwa Sana'a City Shabwa Sana'a City Shabwa Sana'a City Shabwa Sana'a Abyan Addaleh Adaleh Adaleh Adaleh Adaleh Adaleh Adaleh Adaleh Adaleh Al Baidha Al Baidha Al Mahra	Month 255 321 249 250 252 249 250 252 249 250 252 249 250 253 260 300 253 264 253 260 300 253 254 253 260 300 253 254 253 268 270 300 253 254 253 268 250 260 283 268 250 250 250 255 250 255 250 255 255 255	250 310 243 255 255 250 250 250 250 258 258 250 253 253 253 253 300 255 253 300 255 253 300 255 253 300 255 253 300 250 250 250 250 250 250 250 250 250 2	3 M 250 250 240 255 250 250 250 250 250 250 25	6 M 230 228 240 228 240 241 239 241 239 237 239 235 239 235 239 235 239 235 239 235 239 235 234 202 239 235 234 239 235 234 239 235 234 239 235 236 239 235 234 239 255 255 288 219 215 219 215 219 215 219 215 219 215 219 215 219 215 219 215 219 215 219 215 219 215 219 215 219 215 219 215 219 215 219 215 219 215 219 219 215 219 219 215 219 219 219 219 219 219 219 219	214           217           217           217           217           217           217           217           217           217           217           217           217           217           217	(+/- 5%) I M 	(+/-10%) 3 M - - - - - - - - - - - - -	(+/-10%) 6 M 9 9 9 9 9 9 9 9 9 9 9 9 9 9 9 9 9 9 9	(+/-10%)           Pre-Crisis           Pre-
(alderage) Oil (Commodity	Abyan Abyan Addaleh Addaleh Al Bidida Al Hodieda Al Hodieda Al Mahra Al Mahra Hadramout Hajja Dbb Laheg Mareb Rayma Sana'a Sana'a Sana'a city Shabwa Sana'a city Shabwa Sana'a city Shabwa Sana'a city Shabwa Sana'a city Shabwa Sana'a city Shabwa Sana'a city Shabwa Sana'a city Shabwa Sana'a city Shabwa Sana'a city Shabwa Soqatra Taiz	Month           303           298           300           336           310           350           385           304           300           311           301           393           304           300           311           301           393           308           318           300           290           290           290           305           343           311           40350           290           290           290           305           343           311           4144           177           184           144           177           156           155           156           150           150           150           174	300 293 298 303 300 300 300 290 300 300 300 300 300 300 300 300 300 3	3 M 289 308 300 315 290 350 409 340 300 285 308 350 324 303 310 334 455 285 285 285 285 285 285 285 2	6 M 445 445 403 391 413 394 463 463 463 463 463 463 463 46	341           341      >37	(+/- 5%) I M 	(+/-10%) 3 M - - - - - - - - - - - - -	(*/-10%) 6 M 3 4 4 5 5 5 5 5 5 5 5 5 5 5 5 5	(+/-105) Pre-Crisis 	Sugar	Abyan Advaleh Advaleh Advaleh Aladeh Al Hodieda Al Jawf Al Moliweet Amran Dhamar Hadramout Hajja Lube Sana'a city Shabwa Songatra Taiz Songatra Taiz Songatra Taiz Advan Addaleh Adah Adah Adah Adah Adah Adah Al Hadramout Hajja Adah Al Mahweet Anran Dhamar Hadramout Hajja Alawi A Mahra Al Mahweet Anran Dhamar Hadramout Hajja	Month           255           321           244           268           250           249           252           249           250           252           249           250           252           253           254           253           260           300           253           254           253           254           253           260           300           254           255           260           253           300           260           283           268           293           268           293           210           205           205           205           205           205           210	250 310 310 243 255 250 250 250 250 258 258 253 300 250 258 253 300 250 258 253 300 250 258 253 300 250 258 253 300 250 258 253 300 250 250 250 250 250 250 250 250 250 2	3 M 250 250 240 258 235 250 242 243 243 244 243 250 250 250 250 250 250 250 250	6 M 230 228 240 241 239 241 203 241 203 241 203 241 203 241 203 239 239 239 239 239 239 239 23	214 214 214 214 214 214 214 214 214 214	(+/- 5%) I M 	(+/-10%) 3 M - - - - - - - - - - - - -	(+/-10%) 6 M	(+/-10%) Pre-Crisis © © © © © © © © © © © © ©
Oil (Vegetable)	Abyan Addaleh Adaleh Al Baidha Al Hodieda Al Jawf Al Mahra Al Mahra Al Mahra Dhamar Hadramout Hajja Ibb Laheg Mareb Rayma Sa'ada Sana'a city Shabwa Soqatra Taiz Governorate Abyan Addaleh Adaleh Al Baidha Al Baidha Al Baidha Al Baidha Al Mahra	Month           303           298           300           350           350           364           300           310           350           304           300           311           301           293           308           318           304           350           290           290           290           305           343           311           164           144           144           177           164           144           142           155           155           155           155           155           150           150	300 293 298 303 300 300 300 300 300 300 300 300 30	3 M 289 308 300 315 290 350 409 340 300 285 308 350 326 308 350 327 308 350 308 350 308 350 308 350 308 350 308 350 308 350 308 350 308 350 308 350 308 350 308 350 308 350 308 350 308 350 308 350 308 350 308 350 350 350 350 350 350 350 350	6 M 445 443 391 413 391 443 463 463 463 463 463 463 463	341 341 341 341 341 341 341 341 341 341	(+/- 5%) I M 	(+/-10%) 3 M - - - - - - - - - - - - -	(*/-10%) 6 M 3 4 4 5 5 5 5 5 5 5 5 5 5 5 5 5	(+/-105) Pre-Crisis 3 4 4 5 	Commodity	Abyan Abyan Abyan Aldaleh Aden Al Baidha Al Hodieda Al Jawf Al Mahra Hagrama Sa'ada Sana'a city Salawa Songatra Taiz Songatra Taiz Songatra Addaleh Addah Al Adaleh Addah Al Baidha Al Holigia Ibb	Month 255 321 244 268 250 252 249 250 262 253 249 250 262 253 247 253 260 300 253 254 253 260 300 253 254 253 254 253 254 253 254 253 254 258 258 258 258 258 258 258 258 258 258	250 310 310 243 255 255 250 250 250 250 258 253 253 253 253 253 253 253 253 253 253	3 M 250 250 240 258 235 220 250 242 243 240 243 250 250 250 250 250 250 250 250	6 M 230 228 240 241 239 241 239 241 239 241 239 237 221 239 239 239 239 239 239 239 239	214 214 214 214 214 214 214 214 214 214	(+/- 5%) I M 	(+/-10%) 3 M 	(+/-10%) 6 M 0 0 0 0 0 0 0 0 0 0 0 0 0 0 0 0 0 0 0	(+/-10%)           Pre-Crisis           Q
(eldetage) Oil (Commodity	Abyan Abyan Addaleh Addaleh Al addaleh Al Hodieda Al Hodieda Al Hodieda Al Mahra Dhamar Hadramout Hajja Dbb Laheg Mareb Rayma Sa'ada Sana'a city Shabva Sana'a city Shabva Soqatra Taiz Covernoratto Abyan Addaleh A	Month 303 298 300 306 310 350 285 304 300 311 301 293 308 318 309 311 301 293 308 319 309 311 301 293 308 310 309 311 301 293 308 314 309 309 311 300 311 301 293 308 314 309 309 309 315 340 350 290 305 343 311 301 305 340 350 290 305 343 311 301 305 344 311 301 305 343 311 301 305 343 311 305 344 311 305 345 345 346 350 290 305 343 311 311 307 308 312 311 309 309 305 343 311 311 307 308 312 314 315 317	300 293 298 303 300 350 280 300 350 280 300 313 338 288 288 300 288 288 333 350 288 333 350 288 133 360 288 133 370 288 133 380 153 143 153 170 155 150 150 150 151 173 180	3 M 289 308 300 315 290 350 409 350 350 360 360 370 360 370 380 308 350 324 300 324 300 310 331 331 <b>285</b> 285 285 285 285 285 285 285 285	6 M 445 445 403 391 413 463 463 463 463 463 465 515 500 426 430 445 515 500 405 500 415 500 405 500 405 500 405 500 405 500 405 400 405 500 405 500 405 500 405 500 405 500 405 500 405 500 405 500 405 500 405 500 405 500 405 500 405 500 405 500 405 500 405 500 405 500 405 500 500	341 341 341 341 341 341 341 341 341 341	(+/- 5%) I M 	(+/-10%) 3 M - - - - - - - - - - - - -	(*/-10%) 6 M 3 4 4 5 5 5 5 5 5 5 5 5 5 5 5 5	(+/-105) Pre-Crisis 	Commodity	Abyan Advaleh Advaleh Advaleh Aladeh Al Hodieda Al Jawf Al Moliweet Amran Dhamar Hadramout Hajja Lube Sana'a city Shabwa Songatra Taiz Songatra Taiz Songatra Taiz Advan Addaleh Adah Adah Adah Adah Adah Adah Al Hadramout Hajja Adah Al Mahweet Anran Dhamar Hadramout Hajja Alawi A Mahra Al Mahweet Anran Dhamar Hadramout Hajja	Month           255           321           244           268           250           249           252           249           250           252           249           250           252           253           247           253           260           300           253           254           253           254           253           260           300           254           257           300           260           283           268           293           268           293           268           293           210           205           205           205           205           205           210	250 310 243 255 255 250 250 250 250 258 258 250 253 253 253 253 300 255 253 300 255 253 300 255 253 300 255 253 300 250 250 250 250 250 250 250 250 250 2	3 M 250 250 240 255 250 250 250 250 250 250 25	6 M 230 228 240 241 239 241 203 241 203 241 203 241 203 241 203 239 239 239 239 239 239 239 23	214 214 214 214 214 214 214 214 214 214	(+/- 5%) I M 	(+/-10%) 3 M - - - - - - - - - - - - -	(+/-10%) 6 M 9 9 9 9 9 9 9 9 9 9 9 9 9 9 9 9 9 9 9	(+/-10%)           Pre-Crisis           Pre-
(alderage) Oil (Commodity	Abyan Abyan Addaleh Addaleh Al addaleh Al Hodieda Al Hodieda Al Hodieda Al Mahra Laheg Mareb Rayma Sa'ada Sana'a city Shabva Sana'a city Shabva Sana'a city Shabva Sana'a city Shabva Sana'a city Shabva Sana'a city Shabva Sana'a city Shabva Sana'a city Shabva Soqatra Taiz	Month 303 298 300 306 310 355 285 304 300 311 301 293 308 314 300 311 293 308 314 309 309 311 203 309 311 301 203 308 314 309 309 310 309 311 301 203 308 314 309 309 309 311 300 311 301 203 308 314 309 309 309 308 319 309 311 164 155 155 150 150 150 150 179 151	300 293 298 303 300 350 280 300 300 300 313 300 280 300 313 338 288 288 333 300 280 300 280 313 338 300 280 300 300 300 300 300 300 300 300 300 3	3 M 289 308 300 315 290 350 409 350 350 300 285 300 324 300 324 300 310 334 455 285 285 285 285 285 285 285 2	6 M 445 445 403 391 413 463 463 463 463 463 463 465 515 500 426 425 550 426 445 555 500 415 551 500 415 551 501 500 501 500 500 500 5	341 341 341 341 341 341 341 341 341 341	(+/- 5%) I M 	(+/-10%) 3 M - - - - - - - - - - - - -	(*/-10%) 6 M 3 4 4 5 5 5 5 5 5 5 5 5 5 5 5 5	(+/-10%) Pre-Crisis 	Commodity	Abyan Abyan Abyan Aldaleh Aden Al Baidha Al Hoidida Al Jawf Al Mahra Bayma Sa'ada Sana'a city Siabwa Songtra Taiz <b>Governorate</b> Abyan Addaleh Aden Al Baidha Al Mahra Dhamar Bayma Sana Al Baidha Al Mahra Al Mahra Al Mahra Al Mahra Dhamar Dhamar Dhamar Dhamar Bayma Sana Al Baidha Al Mahra Al Mahra Al Mahra Dhamar Dhamar Dhamar Bayma Sana Al Baidha Al Mahra Al Mahra Al Mahra Dhamar Dhamar Bayma Sana Al Baidha Al Mahra Al Mahra Al Mahra Al Mahra Dhamar Bayma Sana Al Baidha Al Mahra Sana Sana Al Baidha Al Mahra Sana Sana Sana Sana Sana Sana Sana Sa	Month 255 321 244 268 250 252 249 250 252 249 250 252 249 250 252 247 253 260 300 253 247 253 260 300 253 254 250 250 253 254 270 300 253 254 255 210 255 255 210 255 255 255 255 255 255 255 255 255 25	250 310 310 243 255 255 250 250 250 250 258 253 253 253 253 253 253 253 253 253 253	3 M 250 250 240 258 235 220 250 242 243 243 244 243 250 250 250 250 250 250 250 250	6 M 230 228 240 241 239 241 239 241 239 241 239 239 239 239 239 239 239 239	214 214 214 214 214 214 214 214 214 214	(+/- 5%) I M 	(+/-10%) 3 M 	(+/-10%) 6 M 0 0 0 0 0 0 0 0 0 0 0 0 0	(+/-10%)           Pre-Crisis           Q
(alderage) Oil (Commodity	Abyan Addaleh Addaleh Al Baidha Al Hodieda Al Jawf Al Mahra Al Mahra Al Mahra Dhamar Hadramout Hajja Ibb Laheg Mareb Rayma Sana'a city Shabwa Soqatra Taiz Governorate Abyan Addaleh Adaleh Adaleh Al Baidha Al Baidha Al Baidha Al Baidha Al Baidha Al Baidha Al Baidha Al Baidha Al Mahra Al Baidha Al Mahra Al Mahra Sanara Al Baidha Al Baidha Al Baidha Al Mahra Al Baidha Al Mahra Al Mahra Soqatra Taiz	Month 303 298 300 306 310 350 285 304 300 311 301 293 308 311 301 293 308 318 309 319 309 311 301 293 308 318 309 309 318 309 309 319 309 311 301 299 290 290 290 290 290 290 290 290 305 343 340 350 290 305 343 341 144 144 144 155 156 150	300 293 298 303 300 300 300 300 300 300 300 300 30	3 M 289 308 300 315 290 350 409 300 225 308 350 308 350 324 303 310 311 303 310 311 285 285 285 285 285 285 285 285	6 M 445 443 391 413 391 443 463 463 463 463 463 463 463	341           341      341	(+/- 5%) I M 	(+/-10%) 3 M - - - - - - - - - - - - -	(*f-10%) 6 M 3 4 4 5 5 5 5 6 M 5 5 6 8 4 5 5 6 8 6 7 6 8 7 8 8 8 8 8 8 8 8 8 8 8 8 8	(+/-10%) Pre-Crisis & & & & & & & & & & & & &	Commodity	Abyan Abyan Abyan Adalaleh Al Baidha Al Baidha Al Baidha Al Jawf Al Mahra Al Mahra Al Mahra Al Mahra Mran Dhumar Hadramout Haija Itib Laheg Sa'ada Sana'a city Sabava Sana'a city Shabwa Sonjatra Taiz	Month 255 321 249 250 252 249 250 252 249 250 252 249 250 253 260 300 253 264 253 260 300 253 254 253 260 300 253 254 253 268 250 250 260 283 268 293 210 158 248 268 250 250 250 250 210 213 300 300 300 300	250 310 243 255 255 250 250 250 258 250 258 253 253 253 253 253 253 253 253 253 253	3 M 250 250 240 258 225 250 242 240 242 243 250 250 250 250 250 250 250 250	6 M 230 228 240 228 240 237 241 203 241 203 241 203 239 239 239 239 239 239 239 23	214           217           217           217           217           217           217           217           217           217           217           217           217           217           217           217	(+/- 5%) I M 	(+/-10%) 3 M 	(+/-10%) 6 M	(+/-10%) Pre-Crisis © © © © © © © © © © © © ©
(alderage) Oil (Commodity	Abyan Abyan Addaleh Addaleh Al addaleh Al Hodieda Al Hodieda Al Hodieda Al Mahra Laheg Mareb Rayma Sa'ada Sana'a city Shabva Sana'a city Shabva Sana'a city Shabva Sana'a city Shabva Sana'a city Shabva Sana'a city Shabva Sana'a city Shabva Sana'a city Shabva Soqatra Taiz	Month 303 298 300 306 310 355 285 304 300 311 301 293 308 314 300 311 293 308 314 309 309 311 301 293 308 314 309 309 310 309 311 301 293 308 314 309 309 310 309 311 301 293 308 314 309 311 164 155 155 150 150 150 150 179 151	300 293 298 303 300 350 280 300 300 300 313 300 280 300 313 338 288 288 333 300 280 300 280 313 338 300 280 300 300 300 300 300 300 300 300 300 3	3 M 289 308 300 315 290 350 409 350 350 300 285 300 324 300 324 300 310 334 455 285 285 285 285 285 285 285 2	6 M 445 445 403 391 413 463 463 463 463 463 463 465 515 500 426 425 550 426 445 555 500 415 551 500 415 551 501 500 501 500 500 500 5	341 341 341 341 341 341 341 341 341 341	(+/- 5%) I M 	(+/-10%) 3 M - - - - - - - - - - - - -	(*/-10%) 6 M 3 4 4 5 5 5 5 5 5 5 5 5 5 5 5 5	(+/-10%) Pre-Crisis 	Commodity	Abyan Abyan Abyan Aldaleh Aden Al Baidha Al Hoidida Al Jawf Al Mahra Bayma Sa'ada Sana'a city Siabwa Songtra Taiz <b>Governorate</b> Abyan Addaleh Aden Al Baidha Al Mahra Dhamar Bayma Sana Al Baidha Al Mahra Al Mahra Al Mahra Al Mahra Dhamar Dhamar Dhamar Dhamar Bayma Sana Al Baidha Al Mahra Al Mahra Al Mahra Dhamar Dhamar Dhamar Bayma Sana Al Baidha Al Mahra Al Mahra Al Mahra Dhamar Dhamar Bayma Sana Al Baidha Al Mahra Al Mahra Al Mahra Al Mahra Dhamar Bayma Sana Al Baidha Al Mahra Sana Sana Al Baidha Al Mahra Sana Sana Sana Sana Sana Sana Sana Sa	Month 255 321 244 268 250 252 249 250 252 249 250 252 249 250 252 247 253 260 300 253 247 253 260 300 253 254 250 250 253 254 270 300 253 254 255 210 255 255 210 255 255 255 255 255 255 255 255 255 25	250 310 310 243 255 255 250 250 250 250 258 253 253 253 253 253 253 253 253 253 253	3 M 250 250 240 258 235 220 250 242 243 243 244 243 250 250 250 250 250 250 250 250	6 M 230 228 240 241 239 241 239 241 239 241 239 239 239 239 239 239 239 239	214 214 214 214 214 214 214 214 214 214	(+/- 5%) I M 	(+/-10%) 3 M 	(+/-10%) 6 M 0 0 0 0 0 0 0 0 0 0 0 0 0	(+/-10%)           Pre-Crisis           Q
(alderage) Oil (Commodity	Abyan Addaleh Adaleh Al Baidha Al Hadieda Al Jawf Al Mahra Al Mahra Al Mahra Dhamar Dhamar Dhamar Hadramout Hajja Ibb Laheg Mareb Rayma Sana'a Sana'a Sana'a city Shabwa Soqatra Taiz Governorate Adaleh Adaleh Adaleh Al Baidha Al Mahra Dhamar Hadramout Hajja	Month 303 298 300 306 310 350 285 304 300 311 301 299 308 311 301 299 308 318 309 318 309 311 301 299 290 290 290 290 290 290 290 290 290 290 290 305 343 340 350 290 311 164 155 156 150 151 150 150 150 150 151 150 151 150 151 150 151 156 150 150 151 151 156 150 151 151 156 150 151 151 156 150 151 151 156 150 151 151 156 150 151 151 156 150 151 151 156 150 151 151 156 150 151 151 156 150 151	300 293 298 303 300 300 300 300 300 300 300 300 30	3 M 289 308 300 315 290 350 409 340 300 225 308 350 324 303 310 334 285 285 285 285 285 285 285 330 3110 334 285 285 285 285 285 285 285 285	6 M 445 445 443 391 413 396 443 463 463 463 463 463 463 46	341           341      341	(+/- 5%) I M 	(+/-10%) 3 M - - - - - - - - - - - - -	(*/-10%) 6 M 3 4 4 4 5 5 4 4 5 5 6 4 5 5 6 6 7 5 6 7 6 7 7 7 7 7 7 7 7 7 7 7 7 7	(+/-10%) Pre-Crisis & & & & & & & & & & & & &	Commodity	Abyan Abyan Abyan Abialeh Abialeh A Baidha A I baidha Sa'ada Sana'a city Shabwa Soqatra Taiz	Month 255 321 249 250 252 249 250 252 249 250 252 249 250 253 260 253 260 300 253 264 253 264 250 253 264 270 300 253 254 270 300 253 254 258 250 250 250 250 250 250 250 250 250 250	250 310 243 255 255 250 250 250 258 258 253 253 253 253 253 253 253 253 253 253	3 M 250 250 240 253 235 235 250 242 242 243 250 250 250 250 250 250 250 250	6 M 230 228 240 228 240 237 241 239 241 203 241 239 239 239 239 239 239 239 239	214           217           217           217           217           217           217           217           217           217           217           217           217           217           217           217	(+/- 5%) I M 	(+/-10%) 3 M 	(+/-10%) 6 M	(+/-10%)           Pre-Crisis           Q
(eldetage) Oil (Commodity	Abyan Abyan Addaleh Addaleh Al addaleh Al Hodieda Al Hodieda Al Hodieda Al Mahra Dhamar Hadramout Hajja Dib Laheg Mareb Rayma Sa'ada Sana'a city Shabva Sana'a city Shabva Soqatra Taiz Covernoratic Abyan Addaleh Adan Al Baldha Al Hodieda Al Ho	Month           303           298           300           336           310           350           306           310           350           300           311           301           303           300           311           301           323           308           318           300           290           290           290           305           343           311           404           177           184           144           177           184           155           155           155           155           155           150           174           179           164           171	300 293 298 303 300 350 280 300 300 330 280 300 330 300 333 380 288 288 333 300 288 288 333 300 289 288 333 300 280 300 300 300 300 300 300 300 300 300 3	3 M 289 308 300 315 290 350 409 340 300 285 308 350 324 303 310 334 455 285 285 285 285 285 285 285 330 311 334 455 285 285 285 330 311 334 455 285 285 285 330 311 334 455 285 285 285 285 330 311 331 170 165 148 150 150 150 150 150 150 150 150	6 M 445 445 391 413 463 463 463 463 463 463 465 515 500 426 425 550 425 500 415 550 425 40 40 40 40 40 40 40 40 40 40	341           341      341	(+/- 5%) I M 	(+/-10%) 3 M - - - - - - - - - - - - -	(*/-10%) 6 M 3 4 4 5 5 5 5 5 5 5 5 5 5 5 5 5	(+/-10%)       Pre-Crisis       & </td <th>Commodity</th> <td>Abyan Abyan Abyan Aldaleh Aden Al Baidha Al Hodieda Al Jawf Al Mohreat Al Mahreat Al Mah</td> <td>Month 255 321 249 250 252 249 250 252 249 250 252 249 250 252 247 253 260 300 253 254 253 260 300 253 254 253 260 300 253 254 250 250 250 205 210 158 268 250 205 210 158 248 268 250 250 205 210 158 248 268 250 250 213 273 300 300 300 300 300 300 300 300 300 3</td> <td>250 310 310 243 255 255 250 250 250 250 258 253 253 253 253 253 253 253 253 253 253</td> <td>3 M 250 250 240 258 235 220 250 242 243 243 250 250 250 250 250 250 250 250</td> <td>6 M 230 228 240 241 239 241 239 241 239 241 239 239 239 239 239 239 239 239</td> <td>214 214 214 214 214 214 214 214 214 214</td> <td>(+/- 5%) I M </td> <td>(+/-10%) 3 M - - - - - - - - - - - - -</td> <td>(+/-10%) 6 M</td> <td>(+/-10%)           Pre-Crisis           Pre-</td>	Commodity	Abyan Abyan Abyan Aldaleh Aden Al Baidha Al Hodieda Al Jawf Al Mohreat Al Mahreat Al Mah	Month 255 321 249 250 252 249 250 252 249 250 252 249 250 252 247 253 260 300 253 254 253 260 300 253 254 253 260 300 253 254 250 250 250 205 210 158 268 250 205 210 158 248 268 250 250 205 210 158 248 268 250 250 213 273 300 300 300 300 300 300 300 300 300 3	250 310 310 243 255 255 250 250 250 250 258 253 253 253 253 253 253 253 253 253 253	3 M 250 250 240 258 235 220 250 242 243 243 250 250 250 250 250 250 250 250	6 M 230 228 240 241 239 241 239 241 239 241 239 239 239 239 239 239 239 239	214 214 214 214 214 214 214 214 214 214	(+/- 5%) I M 	(+/-10%) 3 M - - - - - - - - - - - - -	(+/-10%) 6 M	(+/-10%)           Pre-Crisis           Pre-

WFP wfp.org

Yemen Market Watch Report

Issue No. 7

November 2016

Page 7