

Issue No. 9 January 2017

YEMEN Market Watch Report

Highlights

- Availability of food and fuel commodities further deteriorated in January 2017 due to reportedly reduced imports and hoarding of essential commodities by opportunistic traders in anticipation of increased prices.
- In-country stocks of wheat and sugar expected to run out by end of April 2017 while rice and vegetable oil merely cover one month national requirement.
- Prices of food and fuel commodities increased in January 2017, and continued to be significantly higher than the precrisis levels.
- The cost of the minimum food basket rose in January by nearly 4% compared to December, and 26% higher than in the pre-crisis period.
- According to Alert for Price Spikes (ALPS) methodology, in January 2017, normal situation prevailed for vegetable oil, while wheat flour was on stress level and red beans on alert status and sugar continued to be at crisis level. The ALPS indicator for the cost of the minimum food basket still remain at normal condition.

Contacts

Adham Musallam Deputy Country Director adham.musallam@wfp.org

Asaka Nyangara Head of Programme asaka.nyangara@wfp.org

Endalkachew Alamnew

Vulnerability Analysis and Mapping Officer endalkachew.alamnew@wfp.org

Macroeconomic Situation

Yemen's Gross Domestic Product (GDP) declined by 32.9% between 2014 and 2015, and according to MoPIC's projection the GDP might have shrunk further by about 12.8% in 2016. The ongoing conflict which adversely affected Yemen's infrastructure, public and private enterprises, including Islamic and commercial banks. disrupted economic activities, such as oil and gas production and exportation, and caused a suspension in donor development support programs and all forced the government to shut down its public service programs, leaving many Yeminis without welfare assistance as well as disruption of salaries that led to rising needs for humanitarian assistance.¹

An estimated 18.8 million people require some kind of assistance or protection in order to meet their basic needs, including 10.3 million who acutely need aid to save or sustain their lives. This represents an increase of almost 20 per cent since late 2014 and is driven by growing needs in all sectors after nearly two years of conflict.²

Imports of essential commodities continue to suffer from lack of foreign currencies and the continued depreciation of Yemen Riyal (YER) against US Dollar (USD) – with the average exchange rate in January 2017 reaching as high as YER330/USD in parallel markets compared to the current official rate of YER250/USD.

Key Facts and Figures

27.5 million	total population of Yemen; majority is suffering from the ongoing complex crisis
17.1 million	food insecure population of which 7.3 million requiring emergency food assistance
3.1 million	displaced population of concern (IDPs and returnees)
30%	of Yemeni population depend on government salaries and pensions
35%	of the population who are dependent on salaries and pensions were already food insecure before the crisis.
1.5 million	Poorest Yemeni households still suspended from the cash assistance they used to get through SWF prior to the crisis
63%	of those poorest families under SWF assistance were already food insecure before the crisis

Source: CSO, OCHA/YHRP 2017, EFSNA Preliminary, TFPM, SWF, CFSS 2014.

¹Yemen Socio-Economic Update, Issue 21 – December 2016, MoPIC, Economic Studies and Forecasting Sector. ²Yemen Humanitarian Response Plan for 2017, OCHA, February 2017.

Food and Fuel Availability in Local Markets

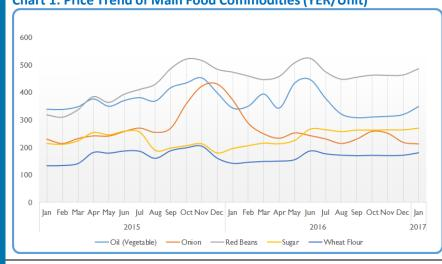
Availability of food and fuel commodities further deteriorated in January 2017 in most of the governorates of Yemen as a result of reduced supplies to the markets (Table 1). Reportedly, hoarding of commodities by some distributers and wholesalers anticipating escalation of prices due to increasing challenges related to imports resulted from the impact of the liquidity crisis. According to the qualitative information from interviewed traders, the volume of commodities supplied through the informal overland imports in January 2017 is much lower than those in previous months. The impact of the ongoing conflict-induced crisis has been devastating for the country, aggravating an already deteriorating pre-conflict economic performance with serious impacts on imports, transportation network and market supply, and hence led to scarcity of commodities in local markets.

Table 1: Availability of basic commodities in January 2017 (current month) and previous months

		Curi	ent l	lont	h						Prev	ious	Mont	h						3 M	onth	s Ago	D			
Commodity / Govenorate	Wheat Flour	Oil (Vegetable)	Onion	Red Beans	Sugar	Cooking Gas	Diesel	Petrol	Commodity / Govenorate	Wheat Flour	Oil (Vegetable)	Onion	Red Beans	Sugar	Cooking Gas	Diesel	Petrol	Commodity / Govenorate	Wheat Flour	Oil (Vegetable)	Onion	Red Beans	Sugar	Cooking Gas	Diesel	Petrol
Abyan	SAV	SAV	SAV	SAV	SAV	SAV	SAV	SAV	Abyan	SAV	SAV	WAD	WAD	SAV	WAD	SAV	SAV	Abyan	SAV	SAV	SAV	SAV	SAV	SAV	SAV	SA\
Addaleh	SAV	SAV	WAD	SAV	SAV	SAV	SAV	SAV	Addaleh	SAV	WAD	WAD	WAD	SAV	SAV	SAV	SAV	Addaleh	SAV	SAV	SAV	WAD	SAV	SAV	SAV	SA\
Aden	SAV	SAV	AV	SAV	WAD	SAV	SAV	SAV	Aden	WAD	SAV	AV	SAV	WAD	WAD	SAV	SAV	Aden	SAV	SAV	WAD	SAV	WAD	SAV	SAV	SA
Al Baidha	SAV	SAV	WAD	SAV	SAV	SAV	SAV	SAV	Al Baidha	SAV	WAD	WAD	SAV	WAD	SAV	SAV	SAV	Al Baidha	SAV	WAD	AV	SAV	SAV	SAV	SAV	SA
Al Hodieda	SAV	SAV	SAV	SAV	SAV	WAD	SAV	SAV	Al Hodieda	AV	SAV	SAV	AV	WAD	WAD	SAV	SAV	Al Hodieda	AV	SAV	SAV	AV	WAD	AV	SAV	SA
Al Jawf	SAV	SAV	WAD	SAV	WAD	SAV	SAV	SAV	Al Jawf	SAV	WAD	WAD	WAD	WAD	SAV	SAV	SAV	Al Jawf	SAV	AV	AV	AV	AV	SAV	SAV	SA
Al Mahra	AV	AV	AV	AV	AV	WAD	SAV	SAV	Al Mahra	AV	AV	AV	AV	AV	SAV	SAV	SAV	Al Mahra	AV	WAD	AV	AV	AV	SAV	WAD	WA
Al Mahweet	AV	WAD	AV	AV	AV	WAD	SAV	SAV	Al Mahweet	AV	AV	WAD	AV	AV	SAV	SAV	SAV	Al Mahweet	AV	AV	AV	AV	AV	SAV	SAV	SA
Amran	AV	SAV	AV	AV	WAD	WAD	SAV	SAV	Amran	AV	WAD	WAD	AV	WAD	SAV	SAV	SAV	Amran	WAD	AV	AV	AV	SAV	SAV	SAV	SA
Dhamar	AV	WAD	WAD	AV	WAD	WAD	SAV	SAV	Dhamar	AV	WAD	WAD	AV	WAD	WAD	SAV	SAV	Dhamar	AV	AV	AV	AV	WAD	WAD	SAV	SA
Hadramout	AV	AV	AV	AV	AV	WAD	SAV	SAV	Hadramout	AV	AV	AV	AV	AV	SAV	SAV	SAV	Hadramout	WAD	WAD	AV	AV	WAD	SAV	SAV	SA
Hajja	SAV	SAV	SAV	SAV	SAV	SAV	SAV	SAV	Hajja	AV	WAD	WAD	AV	WAD	SAV	SAV	SAV	Hajja	WAD	WAD	AV	AV	SAV	SAV	SAV	SA
ьр	AV	SAV	WAD	AV	WAD	WAD	SAV	SAV	ІЬЬ	AV	SAV	WAD	AV	WAD	SAV	SAV	SAV	ІЬЬ	AV	SAV	AV	AV	WAD	SAV	SAV	SA\
Laheg	SAV	SAV	WAD	SAV	WAD	SAV	SAV	SAV	Laheg	SAV	SAV	SAV	SAV	WAD	SAV	SAV	SAV	Laheg	SAV	SAV	SAV	SAV	SAV	SAV	SAV	SA
Mareb	SAV	SAV	WAD	SAV	SAV	SAV	SAV	SAV	Mareb	SAV	SAV	WAD	SAV	WAD	SAV	SAV	SAV	Mareb	SAV	SAV	AV	SAV	WAD	SAV	SAV	SA
Rayma	SAV	SAV	SAV	SAV	SAV	SAV	SAV	SAV	Rayma	SAV	WAD	SAV	SAV	SAV	SAV	SAV	SAV	Rayma	SAV	AV	SAV	MNA	SAV	SAV	SAV	SA
Sa'ada	SAV	SAV	SAV	SAV	SAV	SAV	SAV	SAV	Sa'ada	WAD	SAV	SAV	WAD	SAV	SAV	SAV	SAV	Sa'ada	SAV	SAV	SAV	SAV	SAV	SAV	SAV	SA
Sana'a	AV	SAV	AV	AV	WAD	WAD	SAV	SAV	Sana'a	AV	WAD	WAD	AV	WAD	SAV	SAV	SAV	Sana'a	WAD	WAD	AV	AV	WAD	SAV	SAV	SA
Sana'a city	AV	SAV	AV	AV	WAD	WAD	SAV	SAV	Sana'a city	AV	WAD	WAD	AV	WAD	SAV	SAV	SAV	Sana'a city	AV	AV	AV	AV	WAD	SAV	SAV	SA
Shabwa	SAV	SAV	SAV	SAV	SAV	SAV	SAV	SAV	Shabwa	SAV	SAV	WAD	WAD	SAV	WAD	SAV	SAV	Shabwa	SAV	SAV	WAD	WAD	SAV	SAV	SAV	SA
Soqatra	WAD	SAV	WAD	WAD	WAD	WAD	SAV	SAV	Soqatra	WAD	WAD	WAD	WAD	WAD	SAV	SAV	SAV	Soqatra	MNA	MNA	AV	MNA	MNA	SAV	SAV	SA
Taiz	SAV	SAV	SAV	SAV	SAV	SAV	SAV	SAV	Taiz	SAV	WAD	SAV	SAV	WAD	SAV	SAV	SAV	Taiz	SAV	WAD	SAV	SAV	WAD	SAV	SAV	SA
AV	Availat	de							AV	Availa								AV	Availa	ble						
WAD		Availal	ale						WAD		Availa	ble						WAD		ly Avai	able					
SAV		rly Avai							SAV		rly Avai							SAV		erly Av						
MNA		Not Av							MNA		Not Av							MNA		y Not A		•				
NA	Not Av								NA		ailable							NA		vailabl		-				
DNC		ot Colle	cted						DNC	Data N								DNC			c llected					

Food and Fuel Market Price Trends

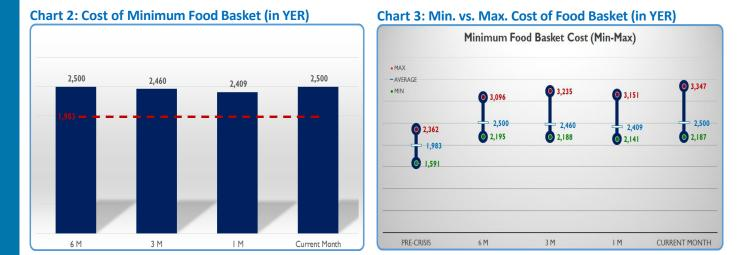
In January 2017, prices of essential food items started to increase after staying stable during the previous four months (Chart 1). Consequently, the national average price of wheat flour was 32% higher in January than in the pre-crisis period. Chart 1: Price Trend of Main Food Commodities (YER/Unit) Similarly, prices of red beans and sugar also



Similarly, prices of red beans and sugar also rose by 55.5% and 26.3%, respectively, during the same comparison periods. (Chart 1). In terms of geographic pattern of prices of food commodities, those governorates which were under active conflict during the reporting month including Taizz, Hodiedah, Shabwa, Mareb, Al Jawf, Hajja and Sa'ada continued to suffer from high prices (Annexes 2 and 3). The increased prices of food

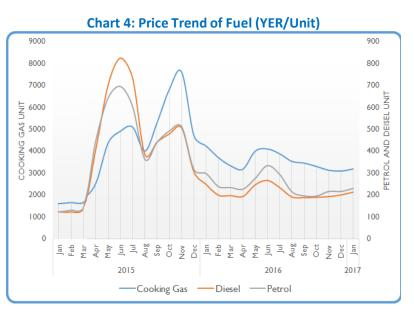
WFP Wfp.org commodities during the reporting period has led to escalation of the cost of the minimum food basket. Accordingly, the average cost of the minimum food basket is estimated at YER 2,500 in January compared to YER 2,409 in December 2016 (rose by 3.8%), and 26.1% higher than in the pre-crisis period (Chart 2). The pattern of the cost of the food basket across the governorates varies due to differences in the prices of food commodities (Annex 2).

The minimum and maximum values of the cost of the minimum food basket are used to assess the level of market integration among the various market locations across all the governorates. The bigger the difference between the minimum and the maximum values, the lesser the market integration and vice versa. As shown in Chart 3 below, the magnitude of the difference between the minimum and maximum values of the cost of basic food basket became wider during the reporting period compared to the previous few months. This clearly shows that the integration of markets has deteriorated due to the ongoing intensified ground fighting and airstrikes in several governorates negatively affecting the movements of traders and commodities.



As markets continued to be less integrated and disconnected each other compared to the pre-crisis period, significant variation of prices of food commodities prevails across governorates (Annex 2). Consequently, the food security situation of poor households is expected to deteriorate due to increasing cost of living and disruption of their livelihoods and loss of income as well as continued weakening of purchasing power.

The persistent scarcity of fuel commodities in the local markets has led to further rising of prices in January 2017. The national average prices of diesel and petrol increased by 6.5% and that of cooking gas rose by 3.3% in January 2017 compared to those reported in December 2016. Moreover, the prices of fuel commodities continued to be significantly higher during the reporting period than in precrisis time – cooking gas rose by 66%, petrol by 42% diesel (Chart 45%, and by 4). Governorates with ongoing conflicts experienced the highest prices (Annex 2 and Annex 3).





Current estimated in-country stock availability of key food commodities

According to most recent consolidated information from various sources including the analysis results from the Food security and Agriculture Cluster (FSAC), as of January 2017, a total of 1,254,450MT of wheat (grain and flour) is estimated to be available in the country. This amount includes 150,000MT of wheat that came into Yemen in January 2017. The current estimated total amount of wheat available in the country is expected to cover the national wheat requirements for about three months (until end of April 2017). The total quantity of sugar currently available in the country is estimated at 88,950MT and expected to meet the total requirement of the population for about three. However, the stock level of vegetable oil and rice is very low that stood at 21,100MT and 46,600MT, respectively, and are expected to run out within a month time unless new imports are made in the coming few weeks.

Figure 1: In-country stock availability of wheat, oil, sugar and rice (MT) – January 2017



Source: FSAC food availability brief released in 2nd week of February 2017; latest information from the big importers; consolidated data from WFP's Procurement Unit

Alert for Price Spikes (ALPS)

The Alert for Price Spikes (ALPS) indicator was developed for each of the basic commodities in Yemen using historical market data on the monthly national averages from January 2011 to January 2017. The results of the ALPS analysis reflect the changes in the prices and availability of the essential food commodities as well as the cost of the minimum food basket. According to the results of the analysis for January 2017, ALPS indicator for wheat flour has deteriorated to stress situation compared to the alert status in December (Chart 5). ALPS indicator for red beans also deteriorated from normal condition to an alert status while that for vegetable oil maintained its normal condition since August (Charts 6 and 8). The ALPS indicator for sugar persistently maintained the crisis level (Chart 7). The overall ALPS indicator for the monthly cost of the minimum food basket continued to show normal situation which prevailed since August 2016 (Chart 9).

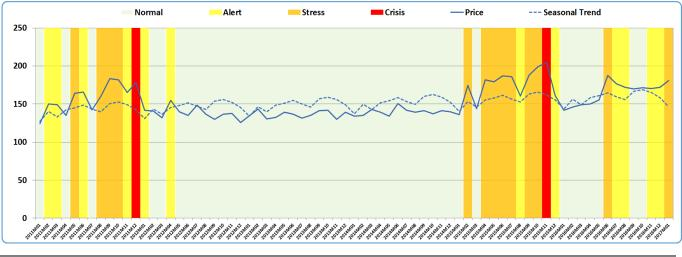
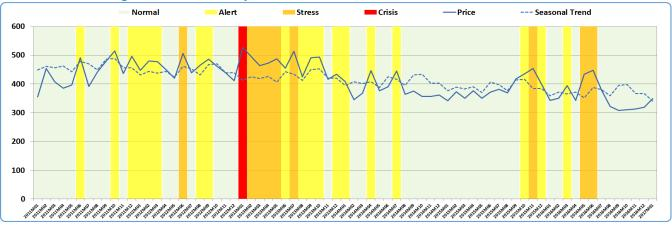


Chart 5: ALPS for Wheat Flour – January 2017

Chart 6: ALPS for Vegetable Oil – January 2017



Yemen Market Watch Report

January 2<u>017</u>

Issue No. 9



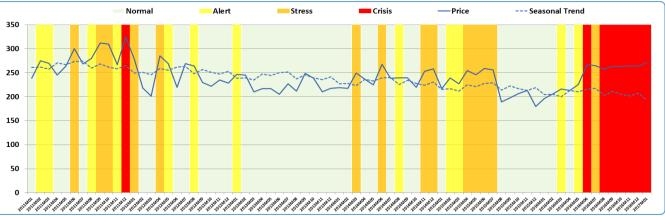
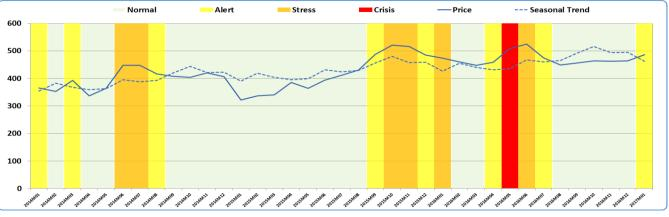
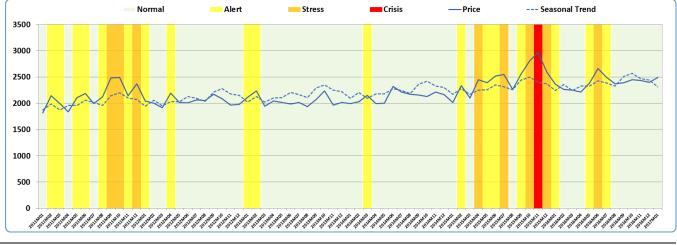


Chart 8: ALPS for Red Beans – January 2017

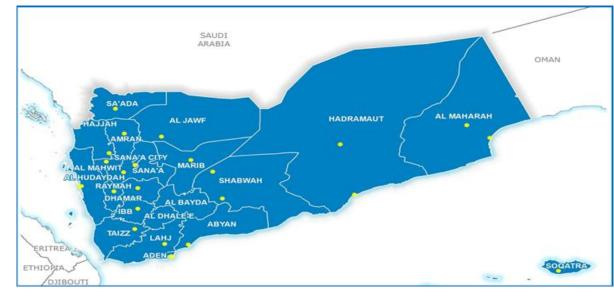






Annex 1: Methodology

Market information is collected on a weekly basis from all the 22 governorates of Yemen. WFP collects market data remotely through key informants located at capitals of all governorates as well as partners operating in different parts of the country. Data are then cleaned and consolidated. Monthly averages are used for the Yemen Monthly Watch Report. Map 1 shows the locations of markets (yellow pinned) current information collected from.



Map 1: Locations of markets monitored by WFP

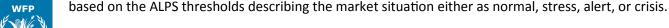
The report is produced based on the Automated Market Analysis Tool (AMAT). The AMAT is an agile market monitoring tool that was developed for Yemen Country Office (CO) and is aimed at storing raw data collected from selected major markets of governorates capitals, and creating contextualized analyses. The tool analyzes trends of main food and fuel commodities, minimum food basket, and provides indications about how much the markets are integrated across governorates. Food and fuel prices are analyzed against previous periods, including key baselines, such as the pre-crisis values of February 2015.

The AMAT also includes information regarding the availability, which is collected by field monitors and key informants. The classification of the availability is based on the monthly averages. A commodity is classified as Available when it is found available at every visit in all markets of a specific governorate; Widely Available when for only one visit the availability is not full; Sparsely Available when in at least half of the visits, the commodity is recorded as rare in the market; a commodity is Mostly Not Available when it was found only in rare cases in a governorate during the analyzed month; finally a commodity is classified as Not Available when it is not found in any market of a governorate at any time.

The minimum food basket monitored by WFP contains five main food commodities. The quantities are adjusted against the survival caloric intake needs. The five commodities are wheat flour, sugar, red beans, vegetable oil and onion. The Alert for Price Spikes (ALPS) is a WFP-developed indicator calculated as follows $ALPS=(Price_{it} - Season_{it})/\sigma_{\epsilon}$. It is computed for each month (*t*) by dividing the difference between the observed and

estimated seasonal price (automatically derived from historical data and constantly updated) of a specific commodity (*i*) by the standard deviation of the error term (σ_{ϵ}). The results of the analysis are presented in the report in the form of charts using four categories

Situation on a given market:	ALPS thresholds:
Normal	ALPS < 0.25
Stress	0.25 ≤ ALPS < 1
Alert	$1 \le ALPS < 2$
Crisis	$ALPS \ge 2$



Annex 2: Average retail prices of basic commodities in January 2017 by governorate Converter Converter </th <th>Δ</th> <th>nnex 2</th> <th>). Avera</th> <th>σρ</th> <th>re</th> <th>otai</th> <th>l nri</th> <th>resi</th> <th>of ha</th> <th>nsic c</th> <th>omm</th> <th>odities i</th> <th>n Ianua</th> <th>ary 2017</th> <th>hv</th> <th>σ</th> <th>JVE</th> <th>rnor</th> <th>ate</th> <th></th> <th></th> <th></th>	Δ	nnex 2). Avera	σρ	re	otai	l nri	resi	of ha	nsic c	omm	odities i	n Ianua	ary 2017	hv	σ	JVE	rnor	ate			
Commodity Current Nom III J M K / K / SD (r/1.05) (r/1.05) <th< th=""><th><u>~</u></th><th></th><th></th><th></th><th></th><th></th><th></th><th></th><th></th><th></th><th></th><th></th><th>- Junior</th><th></th><th></th><th></th><th></th><th></th><th></th><th>Direction</th><th>n of Chan</th><th>70</th></th<>	<u>~</u>												- Junior							Direction	n of Chan	70
Under 100 </th <th>Governorate</th> <th>Commodity</th> <th>Current Month</th> <th></th> <th></th> <th></th> <th></th> <th>(+/- 5%)</th> <th></th> <th></th> <th></th> <th>Governorate</th> <th>Commodity</th> <th>Current Month</th> <th></th> <th></th> <th></th> <th></th> <th>(+/- 5%)</th> <th></th> <th></th> <th></th>	Governorate	Commodity	Current Month					(+/- 5%)				Governorate	Commodity	Current Month					(+/- 5%)			
Unit 100 <td></td> <td>Cooking Gas</td> <td>3000</td> <td>3175</td> <td>3000</td> <td>3625</td> <td>1925</td> <td>-</td> <td></td> <td>÷</td> <td>分</td> <td></td> <td>Cooking Gas</td> <td>3275</td> <td>3200</td> <td>3875</td> <td>4500</td> <td>1925</td> <td>-</td> <td>÷</td> <td>- Ū-</td> <td>Ŷ</td>		Cooking Gas	3000	3175	3000	3625	1925	-		÷	分		Cooking Gas	3275	3200	3875	4500	1925	-	÷	- Ū-	Ŷ
Originaria 123 213 228 217 0 0		Diesel	165	173	166	265	150	-		÷	合		Diesel	198	193	198	206	150			-	<u>ن</u>
Provide 100		Oil (Vegetable)	348	313	300	385	341	Ŷ	Ŷ	-	-		Oil (Vegetable)	338	298	300	391	341	分	仓	÷	-
Sape: 270 285 286 286 214	5	Onion	238	213	288	208	217	Û	Ŷ	Ŷ	-	c9	Onion	163	200	238	209	217	÷	÷	÷	Ð
Sape 270 250 <td>oya</td> <td>Petrol</td> <td>186</td> <td>190</td> <td>185</td> <td>310</td> <td>158</td> <td></td> <td>-</td> <td>÷</td> <td>Ŷ</td> <td>ajj</td> <td>Petrol</td> <td>238</td> <td>211</td> <td>186</td> <td>299</td> <td>158</td> <td>合</td> <td>合</td> <td>4</td> <td>Ŷ</td>	oya	Petrol	186	190	185	310	158		-	÷	Ŷ	ajj	Petrol	238	211	186	299	158	合	合	4	Ŷ
Nome Food Basket 100 (17)	¥.	Red Beans	538	500	500	478	313	-		Ŷ	Ŷ	Т	Red Beans	308	250	275	396	313	分	分	÷	-
From Basket 2200 201 200 mod mod mod Frod Basket 2207 217 247 217 198 mod		Sugar	270	265	250	256	214	-	_		Ŷ		Sugar	253	250	250	258	214		-	-	Ŷ
Image: cooking Gas 3500 3205 300 473 1925 - - 0 0 Image: cooking Gas 3500 3205 320 4475 1925 - - 0 0 Olicesi 226 200 223 224 233 210 223 244 190 - - 0 0 Onion 216 200 203 224 217 - - - 0 <td></td> <td>Wheat Flour</td> <td>171</td> <td>168</td> <td>153</td> <td>172</td> <td>137</td> <td>-</td> <td>Ŷ</td> <td>-</td> <td>Ŷ</td> <td></td> <td>Wheat Flour</td> <td>188</td> <td>174</td> <td>173</td> <td>202</td> <td>137</td> <td>-</td> <td>-</td> <td>-</td> <td>Ŷ</td>		Wheat Flour	171	168	153	172	137	-	Ŷ	-	Ŷ		Wheat Flour	188	174	173	202	137	-	-	-	Ŷ
Operation Operation <t< td=""><td></td><td>Food Basket</td><td>2503</td><td>2388</td><td>2377</td><td>2417</td><td>1983</td><td>-</td><td>-</td><td>-</td><td>Ŷ</td><td></td><td>Food Basket</td><td>2277</td><td>2175</td><td>2245</td><td>2553</td><td>1983</td><td></td><td>-</td><td>÷</td><td>Ŷ</td></t<>		Food Basket	2503	2388	2377	2417	1983	-	-	-	Ŷ		Food Basket	2277	2175	2245	2553	1983		-	÷	Ŷ
Operation Operation <t< td=""><td></td><td></td><td></td><td></td><td></td><td></td><td></td><td></td><td></td><td>-</td><td></td><td></td><td></td><td></td><td></td><td></td><td></td><td></td><td></td><td></td><td></td><td></td></t<>										-												
Perei 224 209 215 246 150 Oil (vigetable) 333 10 293 344 341 0 0 -		Cooking Gas	3500	3250	3300	4475	1925	-	-	÷	Ŷ		Cooking Gas	3675	3000	3050	3825	1925	合	合	-	合
Oli Origensity 333 310 293 284 244 0 0 n n Onion 216 200 202 244 217 0 30 0		Diesel	226	209	215	246	150	-	-	-			Diesel	236	205	203	229	150	습	û	-	Ŷ
Onion 216 200 240 217 - <		Oil (Vegetable)	353	310	293	384	341	ŵ	A		_		Oil (Vegetable)	319	290	290	406	341			Ţ.	-
Sugar 327 324 310 278 214 - - 0 0 Wheat Flour 170 140 143 17 0 0 - 0 Food Basket 2523 2232 1232 1232 1232 1232 1232 123 17 - - 0 0 Consing Gas 20000 2232 230 230 137 - - 0 0 Oli (Vegetable) 131 146 16 150 - 0 0 0 133 17 - - 0 0 Oli (Vegetable) 2325 300 296 341 - - - - 0 0 0 000 300 400 193 14 - - - - 0 0 Oli (Vegetable) 3235 300 225 108 113 0 0 0 0 0	- La	Onion	216	200	200	234	217		-	-	-		Onion	163	138	183	134	217	分	÷	Ŷ	÷
Sugar 327 324 310 278 214 - - 0 0 Wheat Flour 170 140 143 17 0 0 - 0 Food Basket 2523 2232 1232 1232 1232 1232 1232 123 17 - - 0 0 Consing Gas 20000 2232 230 230 137 - - 0 0 Oli (Vegetable) 131 146 16 150 - 0 0 0 133 17 - - 0 0 Oli (Vegetable) 2325 300 296 341 - - - - 0 0 0 000 300 400 193 14 - - - - 0 0 Oli (Vegetable) 3235 300 225 108 113 0 0 0 0 0	al	Petrol	240			-	158		\$	£	\$	PP P	Petrol	281	263	209	265	158		Ŷ	_	Ŷ
Sugar 327 324 310 278 214 - - 0 0 Wheat Flow 170 140 143 174 137 0 0 - 0 Food Basket 2523 2235 2232 2232 2232 223 230 237 334 - - - 0 Cooking Gas 30000 2325 300 242 213 194 166 161 150 - 0 0 0 133 17 - - 0 0 Olicei 213 194 166 150 - 0 0 0 0 133 14 - - - 0 0 Oli Orgenable 3235 300 225 108 131 0 0 0 140 140 - - - 0 0 Patrol 3000 225 300 225 133<	pp											-	Red Beans	483	450	425	498	313		ŵ	_	Ŷ
Wheat Rour 170 140 143 174 137 0 0 - 0 Food Basket 2232 2232 2232 223 233 137 - - - 0 Food Basket 22395 2235 223 233 237 341 -	∢		327			-			_	•			Sugar	253	250	250	247	214		-	_	Ŷ
Food Basket 2523 2232 2232 2232 2330 4500 1983 -						-		4					Wheat Flour	185	180	180	153	137			Ŷ	
Cooking Gas 3000 225 300 150 125 - 0													Food Basket	2395	2278	2326	2195	1983	-	-	_	Ŷ
Lose Job Job <td></td>																						
Diesel 213 194 164 161 150 0 0 0 0 0 190 <		Cooking Gas	3000	2875	3500	4500	1925	-	л	л			Cooking Gas	3000	3000	3300	4200	1925	-	-	Û	Ŷ
Oil (Vagetable) 325 300 29 306 341 - a <td></td> <td>Diesel</td> <td>190</td> <td>190</td> <td>186</td> <td>311</td> <td>150</td> <td></td> <td></td> <td>J.</td> <td>Ŷ</td>													Diesel	190	190	186	311	150			J.	Ŷ
Onion 200 225 300 204 217 0 0 - - Per ol 300 228 185 210 158 0 0 0 0 00 200 300 199 217 - 0 - - - Per ol 300 228 185 210 158 0						-					u		Oil (Vegetable)	345	328	300	375	341		ŵ	_	
Sugar 293 250 250 24 214 Sugar 293 253 277 214 -0 -0 -0 Wheat Flour 187 179 176 165 137 -0 -0 Food Basket 2300 2449 2460 2275 1983 -0 -0 Food Basket 2378 200 216 215 183 -0 Diesel 209 200 100 125 1925						-						0.0	Onion	200	200	300	199	217	_	Û.	_	-
Sugar 293 250 250 24 214 Sugar 293 253 277 214 -0 -0 -0 Wheat Flour 187 179 176 165 137 -0 -0 Food Basket 2300 2449 2460 2275 1983 -0 -0 Food Basket 2378 200 216 215 183 -0 Diesel 209 200 100 125 1925	len					-						he	Petrol	200	193	186	345	158		-	-Q-	Ŷ
Sugar 293 250 253 277 214 1/2 1/2 1/2 1/2 Wheat Flour 187 179 176 165 137 - - 1/2	Ă				_	-		-	-			La	Red Beans	460	450	406	495	313		Ŷ	_	
Operation 107 107 105 117 10 117 10 117 10 117 10 117 10 117 10 117 10 117 10 117 10 117 10 117 10 117 10 117 10 117 107 10 107					-								Sugar	293	250	253	277	214	ŵ			_
Food Basket 2520 244 245 1983 - - 0						-							Wheat Flour	165	150	151	163	137		-	_	
Cooking Gas 2625 2650 4275 1925 - - Image: Cooking Gas 2000 2000 2000 2000 2000 2000 2000 2000 2000 2000 2000 2000 2000 2000 210 150 - - Image: Cooking Gas 2000 2000 2000 210 150 - - Image: Cooking Gas 2000 2000 2000 210 150 - - Image: Cooking Gas 2000													Food Basket	2378	2200	2315	2381	1983			_	
Disel 209 200 190 241 150		FOOD Basket	2320	2447	2400	22/3	1703			U V	v											
Diesel 209 200 190 241 150 Diesel 150 150 150 150 150 150 _ 150		Cooking Gas	2625	2650	2850	4275	1925		-	л			Cooking Gas	2000	2000	2000	3125	1925			1.	-
				_	-	-								150	150			150		-	÷	-
		Oil (Vegetable)	358	315	303	-	341	Ŷ	Ŷ	-			Oil (Vegetable)	360	333	313	383	341		Ŷ	-	-
	ha				-						_	ي ا	Onion	300	300	300	305	217			_	Ŷ
Petrol 150 150 150 158	aid				-	-					\$	Le	Petrol	150	150	150	238	158			÷	
ΔΔ L <thl< th=""> L <thl< th=""> <thl< th=""></thl<></thl<></thl<>	ä								-			9	Red Beans	525	520	500	519	313		-		Ŷ
And Beans 470 468 450 468 313	₹				-	-		-	-	-B-			Sugar	270	265	253	252	214		-	_	

	Cooking Gas	2625	0450	0050	40.75	1925				<u>^</u>
				2850					1	Û
	Diesel	209	200	190	241	150	-	-	÷	Ŷ
e	Oil (Vegetable)	358	315	303	376	341	合	合	-	-
÷.	Onion	231	213	225	276	217	-	-	Û	-
Al Baidha	Petrol	260	244	183	309	158	_	Ŷ	4	Ŷ
B	Red Beans	470	468	450	468	313				
A										Û
	Sugar	280	270	255	315	214	-		÷	<u>ि</u>
	Wheat Flour	190	188	178	182	137	-	-	-	Û
	Food Basket	2585	2500	2411	2661	1983	_	-	-	Ŷ
			1							
	Cooking Gas	3500	3500	3800	3550	1925	-	-	-	Û
	Diesel	190	175	190	219	150	-	-	÷	Û
8	Oil (Vegetable)	359	330	300	376	341		合		-
Al Hodieda	Onion	215	200	250	233	217				
di.								Ŷ		-
ŏ	Petrol	300	285	193	349	158	-	Û	4	Û
Т	Red Beans	458	450	450	453	313			-	合
7	Sugar	265	253	255	246	214	_			
4										Ŷ
	Wheat Flour	158	152	138	163	137	-	Û	-	Û
	Food Basket	2320	2214	2188	2353	1983	-	-	-	Û
									-	
	Cashir Con	2200	2200	2000	2400	1925			-	
	Cooking Gas		_	2000	2600		-	Î	Ŷ	Û
	Diesel	160	160	160	190	150	-	-	4	-
	Oil (Vegetable)	384	369	350	413	341		-	-	Û
ŕ	Onion	150	200	195	169	217	÷	л	÷	
AI Jawf							4	¢		¢
	Petrol	160	160	160	218	158	-	-	1	-
A	Red Beans	523	515	500	500	313	-	-	-	Û
-	Sugar	235	225	225	234	214	-	-	-	
		155			168					
	Wheat Flour		150	155		137				Û
	Food Basket	2222	2238	2240	2331	1983	-	-	-	Û
	Cooking Gas	2500	2275	2425	2600	1925	-	-	-	A
										Û
	Diesel	175	175	176	173	150			-	Û
æ	Oil (Vegetable)	350	350	369	366	341	-	-	-	-
i i	Onion	250	288	233	228	217	Ŷ		-	Ŷ
9	Petrol	191	190	190	191	158	~			
Al Mahra							-	-	-	Û
₹	Red Beans	450	400	430	438	313	Û	-	-	Û
-	Sugar	250	250	250	250	214	-	-	-	Û
	Wheat Flour	163	158	170	180	137	-	-	-	Ŷ
		2370	2358		2447	1983				
	Food Basket	2370	2358	2385	244/	1703	-	-	-	Û
	Cooking Gas	2800	2850	4000	4025	1925	-	÷	\$	1
		2800 235	2850	4000 184	4025 254	1925			-	
ų	Diesel	235	195	184	254	150	- û	Ŷ	-	े टे
eet	Diesel Oil (Vegetable)	235	195 280	184 280	254 383	150 341	企	合 合	÷	<u>ሰ</u>
weet	Diesel Oil (Vegetable) Onion	235 311 150	195 280 238	184 280 248	254 383 263	150 341 217		Ŷ	-	
ahweet	Diesel Oil (Vegetable)	235	195 280	184 280	254 383	150 341	企	合 合	÷	<u>ሰ</u>
Mahweet	Diesel Oil (Vegetable) Onion Petrol	235 311 150	195 280 238	184 280 248 185	254 383 263	150 341 217 158	企	습 습 문	4 4	습
J Mahweet	Diesel Oil (Vegetable) Onion Petrol Red Beans	235 311 150 244 500	195 280 238 234 500	184 280 248 185 475	254 383 263 308 468	150 341 217 158 313	企	습 습 문	4 4	6 0 6 6
Al Mahweet	Diesel Oil (Vegetable) Onion Petrol Red Beans Sugar	235 311 150 244 500 250	195 280 238 234 500 250	184 280 248 185 475 250	254 383 263 308 468 267	150 341 217 158 313 214	企	습 습 문	4 4	↑
Al Mahweet	Diesel Oil (Vegetable) Onion Petrol Red Beans Sugar Wheat Flour	235 311 150 244 500 250 155	195 280 238 234 500 250 150	184 280 248 185 475 250 151	254 383 263 308 468 267 169	150 341 217 158 313 214 137	企	습 습 문	+ + + + + + +	6 0 6 6
Al Mahweet	Diesel Oil (Vegetable) Onion Petrol Red Beans Sugar	235 311 150 244 500 250	195 280 238 234 500 250	184 280 248 185 475 250	254 383 263 308 468 267	150 341 217 158 313 214	企	습 습 문	4 4	↑
Al Mahweet	Diesel Oil (Vegetable) Onion Petrol Red Beans Sugar Wheat Flour	235 311 150 244 500 250 155	195 280 238 234 500 250 150	184 280 248 185 475 250 151	254 383 263 308 468 267 169	150 341 217 158 313 214 137	企	습 습 문	+ + + + + + +	↔
Al Mahweet	Diesel Oil (Vegetable) Onion Petrol Red Beans Sugar Wheat Flour Food Basket	235 311 150 244 500 250 155 2187	195 280 238 234 500 250 150 2273	184 280 248 185 475 250 151 2276	254 383 263 308 468 267 169 2485	150 341 217 158 313 214 137 1983	企		↓ ↓ ↓ -	↑ → ↓ ↑ ↑ ↑ ↑ ↑ ↑ ↑ ↑ ↑
Al Mahweet	Diesel Oil (Vegetable) Onion Petrol Red Beans Sugar Wheat Flour Food Basket	235 311 150 244 500 250 155 2187 2850	195 280 238 234 500 250 150 2273 2800	184 280 248 185 475 250 151 2276 3475	254 383 263 308 468 267 169 2485 4350	150 341 217 158 313 214 137 1983	企	습 습 문	4 4 - - - 4	↑ ↓ <p< td=""></p<>
Al Mahweet	Diesel Oil (Vegetable) Onion Petrol Red Beans Sugar Wheat Flour Food Basket Cooking Gas Diesel	235 311 150 244 500 250 155 2187 2850 190	195 280 238 234 500 250 150 2273 2800 190	184 280 248 185 475 250 151 2276 3475 198	254 383 263 308 468 267 169 2485 4350 248	150 341 217 158 313 214 137 1983 1925 150	企		↓ ↓ ↓ -	↑ → ↓ ↑ ↑ ↑ ↑ ↑ ↑ ↑ ↑ ↑
Al Mahweet	Diesel Oil (Vegetable) Onion Petrol Red Beans Sugar Wheat Flour Food Basket	235 311 150 244 500 250 155 2187 2850	195 280 238 234 500 250 150 2273 2800	184 280 248 185 475 250 151 2276 3475	254 383 263 308 468 267 169 2485 4350	150 341 217 158 313 214 137 1983	企		4 4 - - - 4	↑ ↓ <p< td=""></p<>
	Diesel Oil (Vegetable) Onion Petrol Red Beans Sugar Wheat Flour Food Basket Cooking Gas Diesel Oil (Vegetable)	235 311 150 244 500 250 155 2187 2850 190	195 280 238 234 500 250 150 2273 2800 190 310	184 280 248 185 475 250 151 2276 3475 198	254 383 263 308 468 267 169 2485 4350 248	150 341 217 158 313 214 137 1983 1925 150	企			↑ ↓ <p< td=""></p<>
	Diesel Oil (Vegetable) Onion Petrol Red Beans Sugar Wheat Flour Flour Flour Cooking Gas Diesel Oil (Vegetable) Onion	235 311 150 244 500 250 155 2167 2850 190 324 200	195 280 238 234 500 250 150 2273 2800 190 310 200	184 280 248 185 475 250 151 2276 3475 198 305 250	254 383 263 308 468 267 169 2485 4350 248 400 248	150 341 217 158 313 214 137 1983 1983 1925 150 341 217	企			
	Diesel Oii (Vegetable) Onion Petrol Red Beans Sugar Wheat Flour Food Basket Cooking Gas Diesel Oii (Vegetable) Onion Petrol	235 311 150 244 500 250 155 2187 2850 190 324 200 230	195 280 238 234 500 250 150 2273 2800 190 310 200 218	184 280 248 185 475 250 151 2276 3475 198 305 250 193	254 383 263 308 468 267 169 2485 4350 248 400 248 346	150 341 217 158 313 214 137 1983 1925 150 341 217 158	企			
Amran Al Mahweet	Diesel Oil (Vegetable) Onion Petrol Red Beans Sugar Wheat Flour Flour Flour Cooking Gas Diesel Oil (Vegetable) Onion	235 311 150 244 500 250 155 2167 2850 190 324 200	195 280 238 234 500 250 150 2273 2800 190 310 200	184 280 248 185 475 250 151 2276 3475 198 305 250	254 383 263 308 468 267 169 2485 4350 248 400 248	150 341 217 158 313 214 137 1983 1983 1925 150 341 217	企			
	Diesel Oii (Vegetable) Onion Petrol Red Beans Sugar Wheat Flour Food Basket Cooking Gas Diesel Oii (Vegetable) Onion Petrol	235 311 150 244 500 250 155 2187 2850 190 324 200 230	195 280 238 234 500 250 150 2273 2800 190 310 200 218	184 280 248 185 475 250 151 2276 3475 198 305 250 193	254 383 263 308 468 267 169 2485 4350 248 400 248 346	150 341 217 158 313 214 137 1983 1925 150 341 217 158	企			
	Diesel Die (Vegetable) Oil (Vegetable) Onion Petrol Red Beans Sugar Cooking Gas Diesel Oil (Vegetable) Onion Petrol Red Beans Sugar	235 311 150 244 500 250 155 2187 2850 190 324 200 230 413 233	195 280 238 234 500 250 150 2273 2800 190 310 200 218 400 253	184 280 248 185 475 250 151 2276 3475 198 305 250 193 400 250	254 383 263 308 468 267 169 2485 409 248 400 248 346 466 248	150 341 217 158 313 214 137 1983 1925 150 341 217 158 313 214	企			
	Diseel Oil (Vegetable) Onion Petrol Red Beans Sugar Wheat Flour Food Basket Diseel Oil (Vegetable) Onion Petrol Red Beans Sugar Wheat Flour	235 311 150 244 500 250 155 2187 2850 190 324 200 230 413 223 160	195 280 238 234 500 250 150 2273 2800 190 310 200 218 400 253 150	184 280 248 185 250 151 2276 3475 250 198 305 250 193 400 250 156	254 383 263 308 468 267 169 2485 4350 248 400 248 346 466 248 346 466 248 180	150 341 217 158 313 214 137 1983 1925 150 341 217 158 313 214 137	企			0 0
	Diesel Die (Vegetable) Oil (Vegetable) Onion Petrol Red Beans Sugar Cooking Gas Diesel Oil (Vegetable) Onion Petrol Red Beans Sugar	235 311 150 244 500 250 155 2187 2850 190 324 200 230 413 233	195 280 238 234 500 250 150 2273 2800 190 310 200 218 400 253	184 280 248 185 475 250 151 2276 3475 198 305 250 193 400 250	254 383 263 308 468 267 169 2485 409 248 400 248 346 466 248	150 341 217 158 313 214 137 1983 1925 150 341 217 158 313 214	企			
	Disel Oil (Vegetable) Oilon Petrol Red Beans Sugar Wheat Flour Food Basket Oil (Vegetable) Oil	235 311 150 244 500 250 155 2187 2850 190 324 200 230 413 223 160	195 280 238 234 500 250 150 2273 2800 190 310 200 218 400 253 150	184 280 248 185 250 151 2276 3475 250 198 305 250 193 400 250 156	254 383 263 308 468 267 169 2485 4350 248 400 248 346 466 248 346 466 248 180	150 341 217 158 313 214 137 1983 1925 150 341 217 158 313 214 137	企			0 0
	Disel Oil (Vegetable) Oilon Petrol Red Beans Sugar Wheat Flour Food Basket Oil (Vegetable) Oil	235 311 150 244 500 250 155 2187 2850 190 324 200 230 413 223 160	195 280 238 234 500 250 150 2273 2800 190 310 200 218 400 253 150	184 280 248 185 250 151 2276 3475 250 198 305 250 193 400 250 156	254 383 263 308 468 267 169 2485 4350 248 400 248 346 466 248 346 466 248 180	150 341 217 158 313 214 137 1983 1925 150 341 217 158 313 214 137				
	Disel Oil (Vagetable) Oil (Vagetable) Oil on On Petrol Red Beans Sugar Wheat Flour Food Basket Cooking Gas Disel Oil (Vagetable) Oil (Vagetable) Oil (Vagetable) Viheat Flour Food Basket Cooking Gas	235 311 150 244 500 250 155 2187 2850 190 324 200 230 413 233 160 2235	195 280 238 234 500 250 150 2273 2800 190 200 200 218 400 253 150 2153 2153	184 280 248 185 250 151 2276 3475 198 305 250 193 400 250 156 2264 3150	254 383 263 308 468 267 169 2485 2485 2485 248 400 248 346 466 248 180 2515	150 341 217 158 313 214 137 1983 1925 150 341 217 158 313 214 137 1983	企			0 0
	Diesel Oil (Vegetable) Oil (Vegetable) Oilon Petrol Red Beans Sugar Wheat Flour Food Basket Cooking Gas Diesel Onion Petrol Red Beans Sugar Wheat Flour Food Basket Cooking Gas Diesel	235 311 150 244 500 250 155 2187 2850 190 324 200 230 413 253 160 2335 160 2335 195	195 280 238 234 500 250 150 2273 2273 2273 2273 2273 2273 2273 227	184 280 248 185 250 151 2276 3475 198 305 250 193 400 250 156 2264 3150 185	254 383 263 308 468 267 169 2485 248 4350 248 4450 2515 248 180 2515	150 341 217 158 313 214 137 1963 1925 150 341 217 158 313 214 137 1963 214 137 1963				
	Disel Oil (Vegetable) Onion Petrol Red Beans Sugar Wheat Flour Food Basket Oil (Vegetable) Onion Petrol Red Beans Sugar Wheat Flour Food Basket Cooking Gas Disel Oil (Vegetable) Oil (vegetable) Oil (Vegetable)	235 311 150 244 500 250 155 2107 2850 190 324 200 230 413 253 160 235 160 235 243 243 243 243 243 244 200 230 230 244 235 235 244 235 244 235 244 244 200 250 250 250 250 250 250 250 250 250	195 280 238 234 500 250 150 2273 2800 190 200 218 400 253 150 253 150 253 150 253 150 253 310	184 280 248 185 475 250 151 2276 3475 198 305 250 193 400 250 156 2264 3150 185 300	254 383 263 308 468 267 169 2485 248 4350 248 4450 2515 248 180 2515 248 3350	150 341 217 158 313 214 137 1983 1925 150 341 217 158 313 214 137 1983 214 137 1983				
Amran	Diesel Oil (Vegetable) Oil (Vegetable) Oilon Petrol Red Beans Sugar Wheat Flour Food Basket Cooking Gas Diesel Onion Petrol Red Beans Sugar Wheat Flour Food Basket Cooking Gas Diesel	235 311 150 244 500 250 155 2187 2850 190 324 200 230 413 253 160 2335 160 2335 195	195 280 238 234 500 250 150 2273 2273 2273 2273 2273 2273 2273 227	184 280 248 185 250 151 2276 3475 198 305 250 193 400 250 156 2264 3150 185	254 383 263 308 468 267 169 2485 248 4350 248 4450 2515 248 180 2515	150 341 217 158 313 214 137 1963 1925 150 341 217 158 313 214 137 1963 214 137 1963				0 0
Amran	Disel Oil (Vagetable) Onion Petrol Red Beans Sugar Wheat Flour Food Basket Oil (Vagetable) Onion Petrol Red Beans Sugar Wheat Flour Food Basket Cooking Gas Diseel Oil (Vagetable) Onion	235 311 150 244 500 250 155 2187 2850 190 324 200 230 413 253 160 2235 160 2235 3200 195 349 193	195 280 238 234 500 250 250 2273 2800 190 310 200 2153 2153 2153 2153 2800 2153 310	184 280 248 185 475 250 151 2276 3475 305 250 193 400 250 156 2260 3150 38150 225	254 383 263 308 466 267 169 248 4350 248 400 248 346 466 248 180 2515 4450 223 3350 179	150 341 217 158 313 214 137 1983 1925 341 217 158 313 214 137 1983 1925 1550 341 217				0
Amran	Diesel Oil (Vegetable) Oil (Vegetable) Oil onion Petrol Red Beans Sugar Wheat Flour Food Basket Cooking Gas Diesel Oil (Vegetable) Oisel Cooking Gas Umbasket Cooking Gas Diesel Oil (Vegetable) Oilesel Oil (Vegetable) Oilesel Oil (Petrol Petrol Pet	235 311 150 244 500 250 155 2187 2850 190 324 200 230 413 253 160 2235 160 2235 195 3200 195 349 193 248	195 280 238 234 500 250 150 2273 2800 190 310 200 2153 218 400 253 150 2153 218 2800 2153 193 310	184 280 248 185 475 250 151 2276 3475 198 305 250 193 400 250 156 2264 3150 185 300 225 185	254 383 263 308 468 267 169 2485 4350 248 4450 2515 4450 2515 4450 2515 3350 179 318	150 341 217 158 313 214 137 1983 1925 150 341 217 158 313 214 137 1983 1925 150 341 217 1983				
	Diseel Oil (Vegetable) Onion Petrol Red Beans Sugar Wheat Flour Food Basket Oil (Vegetable) Onion Petrol Red Beans Sugar Wheat Flour Food Basket Cooking Gas Diseel Oil (Vegetable) Onion Diseel Cooking Gas Diseel Cooking Gas Diseel Cooking Gas Diseel Cooking Gas Diseel Cooking Gas Diseel Cooking Gas Diseel Cooking Gas	235 311 150 244 500 250 155 2187 2850 190 324 200 230 413 253 160 2235 160 235 349 193 248 535	195 280 238 234 250 150 2250 150 2273 2800 219 2800 218 400 253 2153 2153 2153 2153 2153 2153 2153	184 280 248 185 475 250 151 2276 3475 198 305 250 193 400 250 156 2264 3150 185 300 225 185 500	254 383 263 308 468 267 169 2485 248 400 2485 248 4400 248 4460 2515 4450 2515 4450 2515 779 318 508	150 341 217 158 313 214 137 1983 1925 150 341 217 158 313 214 137 1983 214 137 1983 214 137 1983 214 137 1983 214 137 1983 341 217 158 33 33 33 33 33 33 33 33				0
Amran	Diesel Oil (Vegetable) Oil (Vegetable) Oil onion Petrol Red Beans Sugar Wheat Flour Food Basket Cooking Gas Diesel Oil (Vegetable) Oisel Cooking Gas Umbasket Cooking Gas Diesel Oil (Vegetable) Oilesel Oil (Vegetable) Oilesel Oil (Petrol Petrol Pet	235 311 150 244 500 250 155 2187 2850 190 324 200 230 413 253 160 2235 160 2235 195 3200 195 349 193 248	195 280 238 234 500 250 150 2273 2800 190 310 200 2153 218 400 253 150 2153 218 2800 2153 193 310	184 280 248 185 475 250 151 2276 3475 198 305 250 193 400 250 156 2264 3150 185 300 225 185	254 383 263 308 468 267 169 2485 4350 248 4450 2515 4450 2515 4450 2515 3350 179 318	150 341 217 158 313 214 137 1983 1925 150 341 217 158 313 214 137 1983 1925 150 341 217 1983				
Amran	Disel Oil (Vagetable) Oil (Vagetable) Oil on Ion Petrol Red Beans Sugar Wheat Flour Food Basket Cooking Gas Disel Oil (Vagetable) Oil on Petrol Red Beans Sugar Wheat Flour Food Basket Cooking Gas Disel Oil (Vagetable) Oil on Red Beans Sugar	235 311 150 244 500 250 155 2187 2850 190 324 200 230 413 253 160 2235 160 235 349 193 248 535	195 280 238 234 250 150 2250 150 2273 2800 219 2800 218 400 253 2153 2153 2153 2153 2153 2153 2153	184 280 248 185 475 250 151 2276 3475 198 305 250 193 400 250 156 2264 3150 185 300 225 185 500	254 383 263 308 468 267 169 2485 248 400 2485 248 4400 248 4460 2515 4450 2515 4450 2515 779 318 508	150 341 217 158 313 214 137 1983 1925 150 341 217 158 313 214 137 1983 214 137 1983 214 137 1983 214 137 1983 214 137 1983 341 217 158 33 33 33 33 33 33 33 33				0 0
Amran	Diseel Oil (Vegetable) Onion Petrol Red Beans Sugar Wheat Flour Food Basket Oil (Vegetable) Onion Petrol Red Beans Sugar Wheat Flour Food Basket Cooking Gas Diseel Oil (Vegetable) Onion Diseel Cooking Gas Diseel Cooking Gas Diseel Cooking Gas Diseel Cooking Gas Diseel Cooking Gas Diseel Cooking Gas Diseel Cooking Gas	235 311 150 244 500 250 155 2187 2850 190 324 200 230 413 253 160 2235 230 195 349 193 248 535 259	195 280 238 234 250 150 2250 150 2273 2800 310 200 218 400 253 150 2215 2800 193 310 188 819 8513 256	184 280 248 185 250 151 2276 3475 198 305 250 193 400 250 156 2264 3150 185 300 225 185 500 265	254 383 263 308 468 267 169 2485 2485 2485 2485 2485 248 4400 2515 4450 223 3500 223 3508 249	150 341 217 158 313 214 137 1983 1925 150 341 217 158 313 214 1925 150 341 217 1983 1925 150 341 217 1983 1925 137 1983 1925 137 1983 137 1983 137 1983 158 158 158 158 158 158 158 158				

企

Ŷ

PartP				1 14	3 M	0 14		((+/-10%)		(+/-10%)
Process <								-	\$	\$	
mm idage mode mode <th< td=""><td></td><td>Diesel</td><td>198</td><td>193</td><td>198</td><td>206</td><td>150</td><td>-</td><td>-</td><td><u> </u></td><td>合</td></th<>		Diesel	198	193	198	206	150	-	-	<u> </u>	合
mm idage mode mode <th< td=""><td></td><td>Oil (Vegetable)</td><td>338</td><td>298</td><td>300</td><td>391</td><td>341</td><td>\$</td><td>\$</td><td>Û.</td><td>_</td></th<>		Oil (Vegetable)	338	298	300	391	341	\$	\$	Û.	_
main main <t< td=""><td>-</td><td></td><td></td><td></td><td></td><td></td><td></td><td></td><td></td><td></td><td>n</td></t<>	-										n
boom cond <	ija										
boom cond <	aj							合	습	4	合
Name is a section of the sec	-	Red Beans	308	250	275	396	313	分	Û	0	-
Image Image <th< td=""><td></td><td>Sugar</td><td>253</td><td>250</td><td>250</td><td>258</td><td>214</td><td>-</td><td>-</td><td>_</td><td>Ŷ</td></th<>		Sugar	253	250	250	258	214	-	-	_	Ŷ
Protecta Partial <				174	173	202		-	-	-	
Image: problem Image: problem Image: problem Image: problem Image: problem Image: problem Image: problem 100										п	
Partial Partial <t< td=""><td></td><td>POOd Basket</td><td>22//</td><td>2175</td><td>2243</td><td>2333</td><td>1763</td><td></td><td></td><td>*</td><td>v</td></t<>		POOd Basket	22//	2175	2243	2333	1763			*	v
Partial Partial <t< td=""><td></td><td>10 JU 7</td><td></td><td></td><td></td><td></td><td>10.55</td><td></td><td></td><td></td><td></td></t<>		10 JU 7					10.55				
Origination								企	Û	-	企
Origenetic Diversity Diversity <thdiversity< th=""> <thdiversity< th=""> <th< td=""><td></td><td>Diesel</td><td>236</td><td>205</td><td>203</td><td>229</td><td>150</td><td>Ŷ</td><td>合</td><td>-</td><td>Ŷ</td></th<></thdiversity<></thdiversity<>		Diesel	236	205	203	229	150	Ŷ	合	-	Ŷ
Ome I al I al <thi al<="" th=""> <thi al<="" th=""> <thi al<="" th=""> I a</thi></thi></thi>		Oil (Vegetable)	319	290	290	406	341		_	L.	-
Partial Sale			163	138	183	134	217	<u>^</u>	п		0
Intering 443 443 45	Ą							U		U U	
Image Image <th< td=""><td>P</td><td></td><td></td><td></td><td></td><td></td><td></td><td></td><td>Û</td><td>-</td><td>Ŷ</td></th<>	P								Û	-	Ŷ
Name from 184 180 100 1		Red Beans						-	습	-	<u></u>
Poore them 2000		Sugar	253	250	250	247	214	-	-	-	습
Part and and and a set of the se		Wheat Flour	185	180	180	153	137	-		企	分
Image: constraint of the second sec		Food Basket	2395	2278	2326	2195	1983	-	_	_	
Dend (mappe) 190 100 100 100 </td <td></td>											
Dend (mappe) 190 100 100 100 </td <td></td> <td>Cashing Cas</td> <td>2000</td> <td>2000</td> <td>2200</td> <td>1000</td> <td>1005</td> <td></td> <td></td> <td></td> <td></td>		Cashing Cas	2000	2000	2200	1000	1005				
Origination 1.94								-			
Onioni Doiso Doiso <t< td=""><td></td><td></td><td></td><td></td><td></td><td></td><td></td><td>-</td><td>-</td><td>4</td><td><u>ل</u>ا</td></t<>								-	-	4	<u>ل</u> ا
Parent Job Job<		Oil (Vegetable)	345	328	300	375	341	-	습	-	-
magnini 1000 1000	50	Onion	200	200	300	199	217	-	÷	-	-
magnini 1000 1000	ц,	Petrol	200	193	186	345	158	-	-	÷	合
jampj	Ľ	Red Beans	460	450	406	495	313	-	介	-	
Name Pair 143 190 191 190 1			293			277	214	4			
Paod Basker 2078 200 215 200 198 0 Cooking Ga 2000 200 200 200 100									U		
rung rung <thrung< th=""> rung rung <thr< td=""><td></td><td></td><td></td><td></td><td></td><td></td><td></td><td>T</td><td></td><td></td><td></td></thr<></thrung<>								T			
Orient 190<		rood Basket	2378	2200	2315	2381	1983	-	-	-	Û
Orient 190<											
Optimin 340 30 <								-	-	Ŷ	-
Optimin 340 30 <		Diesel	150	150	150	211	150	-	-	¢	-
One- 300 <td></td> <td></td> <td>360</td> <td>333</td> <td>313</td> <td>383</td> <td>341</td> <td>-</td> <td>介</td> <td>-</td> <td>-</td>			360	333	313	383	341	-	介	-	-
Partner 190 100	م							-			4
Taylor 270 205 201 202 214 Q Tool Baska 2200 135 11 13 10 20 10<	e									0	
Taylor 270 205 201 202 214 Q Tool Baska 2200 135 11 13 10 20 10<	Jai							-	-	4	-
Weak Poor 200 175 117 118 118 116 117 117 118 118 116 117 117 118 1	2								-	-	
Food Basket 22797 2249 2442 212 1930								-	-	-	Û
Peed Bake 2277 2299 244 202 1930 m m m m m m Cooking Gas 14400 3323 3730 4450 1733 -m -m Mo Mo Cooking Gas 2320 233 380 380 280 275 1730 -m -m Mo Mo <t< td=""><td></td><td>Wheat Flour</td><td>200</td><td>175</td><td>161</td><td>175</td><td>137</td><td>Ŷ</td><td>Ŷ</td><td>Ŷ</td><td></td></t<>		Wheat Flour	200	175	161	175	137	Ŷ	Ŷ	Ŷ	
L L <thl< th=""> L L L</thl<>		Food Basket	2787	2599	2464	2612	1983	-		-	
Open Disk Disk <thdisk< th=""> Disk Disk <thd< td=""><td></td><td></td><td></td><td></td><td></td><td></td><td></td><td></td><td></td><td></td><td></td></thd<></thdisk<>											
Open Disk Disk <thdisk< th=""> Disk Disk <thd< td=""><td></td><td>Cooking Gas</td><td>3450</td><td>3325</td><td>3750</td><td>4450</td><td>1925</td><td></td><td></td><td>л</td><td>A</td></thd<></thdisk<>		Cooking Gas	3450	3325	3750	4450	1925			л	A
Operation 343 34 36								_		~	
Onion 150 240 120 127 121 0.0 0.0 0.0 Red Bann 500 500 500 201 214 0.0 0.0 Worker Flour 177 140 144 147 0.0 0.0 Worker Flour 177 140 144 147 0.0 0.0 Worker Flour 2453 220 244 275 170 0.0 0.0 Otherd 2453 220 244 275 170 0.0 0.0 Otherd 2456 240 173 241 0.0 <								-	-	-	¥.
Sugar 300 300 300 214 300 217 300 300 214 300 </td <td>_</td> <td></td> <td></td> <td></td> <td></td> <td></td> <td></td> <td></td> <td>-</td> <td>-</td> <td></td>	_								-	-	
Sugar 300 300 300 214 300 217 300 300 214 300 </td <td>na</td> <td></td> <td></td> <td></td> <td></td> <td></td> <td></td> <td>-</td> <td>4</td> <td>-</td> <td><u></u></td>	na							-	4	-	<u></u>
Sugar 300 300 300 214 300 217 300 300 214 300 </td <td>1Å</td> <td>Petrol</td> <td>261</td> <td>238</td> <td>216</td> <td>329</td> <td>158</td> <td>合</td> <td>合</td> <td>÷</td> <td>企</td>	1Å	Petrol	261	238	216	329	158	合	合	÷	企
Whene Roave: 197 149 146 137	å	Red Beans	500	500	503	271	313	-		企	合
When Row 197 140 140 141 140 137 0 Uncert Cooking Gan 2453 220 244 225 130 0 Onic (Yagatahle) 236 230 235 130 0 0 Onic (Yagatahle) 236 230 235 131 0 0 Nomion 300 200 227 171 184 0 0 0 Nomion 201 221 220 227 176 1833 0 0 0 0 0 Sugar 277 230 230 242 128 0 <td></td> <td>Sugar</td> <td>300</td> <td>300</td> <td>300</td> <td>300</td> <td>214</td> <td>-</td> <td>-</td> <td>-</td> <td>合</td>		Sugar	300	300	300	300	214	-	-	-	合
Pood Basket 2439 2469 2479 1983 Cacking Gan 4123 4000 105 100 <td></td> <td>Wheat Flour</td> <td>157</td> <td>149</td> <td>148</td> <td>166</td> <td>137</td> <td></td> <td></td> <td>_</td> <td></td>		Wheat Flour	157	149	148	166	137			_	
Function Consisting Gas Consisting Ga			2453	2409	2464	2375	1983		_		
Deset 298 290 295 150 -0 0 Oneon 306 306 306 306 307 10 -0 0 Need Bans 4211 110 202 210 118 -0 0 Sugar 211 210 200 200 121 0 0 Sugar 211 200 200 120 121 0 0 Sugar 2200 1275 1233 4025 1275 0 0 0 0 Oneon 141 200 120 286 281 121 0											5
Deset 298 290 295 150 -0 0 Oneon 306 306 306 306 307 10 -0 0 Need Bans 4211 110 202 210 118 -0 0 Sugar 211 210 200 200 121 0 0 Sugar 211 200 200 120 121 0 0 Sugar 2200 1275 1233 4025 1275 0 0 0 0 Oneon 141 200 120 286 281 121 0		Cooking Gas	4125	4000	4050	4000	1925				_
Ori Ori <thori< th=""> <thori< th=""> <thori< th=""></thori<></thori<></thori<>											
Onion 300 300 200 200 210 211 211 211 211 211 211 211 211 211 211 211 211 211 211 211 211 210 211 210 </td <td></td> <td></td> <td></td> <td></td> <td></td> <td></td> <td></td> <td>-</td> <td>-</td> <td>-</td> <td>Ŷ</td>								-	-	-	Ŷ
Percel 211 212 212 311 198 90 Red Bans 444 400 470 506 313 0 0 Sugar 273 120 120 120 120 121 0 0 0 Wheak Flour 211 200 120 129 121 0 0 Ureast 2101 2200 1295 1225 1225 1225 123 100 0								-	-	¢	
Sign: 275 280 190 214 0 0 0 Wheat Flour 211 200 200 197 137 0 Cooking Gas 2819 2202 1276 1983 0 Disel 2000 195 201 284 341 0 0 0 0 0 Olisel 200 195 201 284 341 0 0 0	da							-	-	企	습
Sign: 275 280 190 214 0 0 0 Wheat Flour 211 200 200 197 137 0 Cooking Gas 2819 2202 1276 1983 0 Disel 2000 195 201 284 341 0 0 0 0 0 Olisel 200 195 201 284 341 0 0 0	a'a	Petrol	211	213	223	311	158	-	-	0	û
Vinas Finur Food Basket 211 200 200 199 197	Š	Red Beans	464	400	470	506	313	分	-	-	Ŷ
Vinas Finur Food Basket 211 200 200 199 197		Sugar	275	250	250	309	214	Ŷ	Ŷ	÷	合
Food Basket 2819 250 2707 2776 1983		Wheat Flour	211	200	200	199	137		_	_	
Cooking Gas 2900 2875 3525 4025 125 - 0 </td <td></td> <td></td> <td></td> <td>2650</td> <td>2707</td> <td>2776</td> <td>1983</td> <td>_</td> <td>_</td> <td>_</td> <td></td>				2650	2707	2776	1983	_	_	_	
Pere 200 195 201 238 190 Oft (Vagetable) 361 300 288 384 311 ·O ·O											
Pere 200 195 201 238 190 Oft (Vagetable) 361 300 288 384 311 ·O ·O		Cooking Gas	2900	2075	2525	4025	1925		п	п	^
Oil (Vagetable) 361 300 286 344 411 Q Q Onion 16.3 205 300 246 127 30 40 <									4		
Onion 143 205 300 246 127 40 43 40 40 Perol 245 221 203 296 156 40										4	Û
Petrol 245 221 203 296 156 \bigcirc \bigcirc \bigcirc \bigcirc Red Bann 473 450 444 500 313 \bigcirc \bigcirc Wheat Flour 172 170 173 175 137 \bigcirc \bigcirc Food Basket 23224 2322 250 233 1983 \bigcirc \bigcirc Cooking Gas 2775 2700 355 4100 1925 $𝔅$ $𝔅$ \bigcirc $𝔅$ \bigcirc $𝔅$ \bigcirc $О$ \bigcirc O \bigcirc O \bigcirc O <td< td=""><td></td><td></td><td></td><td></td><td></td><td></td><td></td><td></td><td></td><td>-</td><td>-</td></td<>										-	-
Sugar 251 250 258 251 214	-a-	Onion	163	205	300	266	217	4	4	4	4
Sugar 251 250 258 251 214	ů	Petrol	245	221	203	296	158	分	û	÷	合
Sugar 221 250 250 251 214 Q Wheat Flour 172 170 173 175 137 Q Good Basket 2222 2202 2201 2214 1983 Q Diesel 190 186 192 246 150 Q Q Oli (Vegetable) 333 300 283 281 113 Q Q Q Q <td< td=""><td>Sa</td><td>Red Beans</td><td>475</td><td>450</td><td>464</td><td>500</td><td>313</td><td>-</td><td>-</td><td>-</td><td>Ŷ</td></td<>	Sa	Red Beans	475	450	464	500	313	-	-	-	Ŷ
Wheak Flour 172 172 173 173 173 173 173 173 174 175 137 <		Sugar	251	250	258	251	214		_	_	
Food Basket 2326 2322 2501 2534 1983 </td <td></td> <td></td> <td></td> <td></td> <td></td> <td>_</td> <td></td> <td>-</td> <td>-</td> <td></td> <td></td>						_		-	-		
Cooking Gas 2773 2700 3525 4100 1925 4.0 4.0 4.0 Diesel 190 186 196 246 150 -0 4.0											
Consert 190 166 196 246 150 0.0 Oil (Vegetable) 333 300 288 385 341 0 0 0	_	. oou basket	2320	2322	2301	2034	1703	-			v
Consert 190 166 196 246 150 0.0 Oil (Vegetable) 333 300 288 385 341 0 0 0		10 Jun 7					10.7.7				
Oil (Vegetable) 353 300 288 385 141 Q Q Image Image </td <td></td> <td></td> <td>22</td> <td></td> <td>_</td> <td></td> <td></td> <td></td> <td>4</td> <td></td> <td></td>			22		_				4		
Onion 163 213 200 263 217 30 33 40 60 Perol 215 214 200 305 158 40 40 40 Sugar 223 214 200 305 158 40 40 40 Sugar 233 250 253 258 214 40 Wheat Flour 178 170 173 180 137 40 Onion 250 233 247 291 193 40								-	-	Ŷ	Ŷ
Onion 143 213 300 243 217 4b 4b 4b 4b Perol 235 214 200 305 158 4b 4b Sugar 233 250 253 258 214 4b 4b Wheat Flour 178 170 173 180 17- 4b 4b Ocolaing Gas 2780 230 2477 291 1983 4b 4b Onion 250 230 2477 291 1983 4b 4b Olicegabio 345 318 300 361 341 4b	<u>≻</u>							分		-	-
Wheat Flour 178 170 173 180 137	CI.	Onion	163	213	300	263	217	¢		¢	\$
Wheat Flour 178 170 173 180 137	-a	Petrol	235	214	200	305	158	-			
Wheat Flour 178 170 173 180 137	na		489		469	521	313		-	-	
Wheat Flour 178 170 173 180 137	Sa							-	-	-	
Food Basket 2370 238 2497 291 1983 <td></td> <td></td> <td></td> <td></td> <td></td> <td></td> <td></td> <td></td> <td>-</td> <td></td> <td></td>									-		
Cooking Gas 3738 3000 2950 4300 1925 Q </td <td></td>											
Clessel 2.98 189 186 2.44 150 ϕ	_	. oog basket	2370	2330	£47/	2391	. 763	-			v
Clessel 2.98 189 186 2.44 150 ϕ		Cashing		2011	0011	40.00	1000				
Oil (Vegetable) 345 318 300 361 941 \bigcirc Onion 250 252 250 200 217 \bigcirc \bigcirc \bigcirc Red Bans 519 500 500 500 313 \bigcirc \bigcirc What Flour 260 260 244 120 137 \bigcirc \bigcirc Food Basket 322.0 315 3004 300 137 \bigcirc \bigcirc Oli (Vegetable) 3200 310 300 141 \bigcirc \bigcirc Vihat Flour 260 260 248 260 137 \bigcirc \bigcirc IOI (Vegetable) 350 300 1000 1903 \bigcirc \bigcirc \bigcirc Obiesi 375 375 165 141 150				3000							
Onion 250 225 250 210 217 \odot $$ $$ \odot Perol 308 223 199 214 136 \odot		Diesel		1.07							Ŷ
Sugar 360 360 350 302 214							150		介	合	
Sugar 360 360 350 302 214	-		345	318	300	361	150 341		介	企	-
Sugar 360 360 350 302 214	wa	Onion	345 250	318 225	300 250	361 230	150 341 217	<u>ሰ</u>	介	介 一 一	
Sugar 360 360 350 302 214	abwa	Onion	345 250 308	318 225	300 250	361 230	150 341 217	ት 	<u>ሰ</u> ሰ		
Wheat Flour 260 240 240 250 137	Shabwa	Onion Petrol	345 250 308	318 225 225	300 250 199	361 230 294	150 341 217 158	ት 	<u>ሰ</u> ሰ		Ŷ
Food Basket 3220 3151 3084 3096 1983	Shabwa	Onion Petrol Red Beans	345 250 308 519	318 225 225 500	300 250 199 500	361 230 294 580	150 341 217 158 313	ት 	<u>ሰ</u> ሰ		<u>ት</u>
Cooking Gas 5000 5500 3000 1925 Q Q Diesel 375 165 181 150 Q Q Q Oil (Vegetable) 358 350 348 361 341 Q Q Onion 300 300 310 300 217 Q Q Red Beans 600 600 625 345 313 Q Q Wheet Flour 160 160 210 154 157 Q Q Food Basket 2573 2569 292 2270 1983 Q	Shabwa	Onion Petrol Red Beans Sugar	345 250 308 519 360	318 225 225 500 360	300 250 199 500 350	361 230 294 580 302	150 341 217 158 313 214	ት 	<u>ሰ</u> ሰ		<u>ት</u> ት ት
Diesel 375 375 165 181 150 ··< ··< ··< ··< ··< ··< ··< ··< ··< ··< ··< ··< ··< ··< ··< ··< ··< ··< ··< ··< ··< ··< ··< ··< ··< ··< ··< ··< ··< ··< ··< ··< ··< ··< ··< ··< ··< ··< ··< ··< ··< ·· ··< ··<	Shabwa	Onion Petrol Red Beans Sugar Wheat Flour	345 250 308 519 360 260	318 225 225 500 360 260	300 250 199 500 350 248	361 230 294 580 302 250	150 341 217 158 313 214 137	ት 	<u>ሰ</u> ሰ		2 2 2 2 2
Diesel 375 375 165 181 150 ··< ··< ··< ··< ··< ··< ··< ··< ··< ··< ··< ··< ··< ··< ··< ··< ··< ··< ··< ··< ··< ··< ··< ··< ··< ··< ··< ··< ··< ··< ··< ··< ··< ··< ··< ··< ··< ··< ··< ··< ··< ·· ··< ··<	Shabwa	Onion Petrol Red Beans Sugar Wheat Flour	345 250 308 519 360 260	318 225 225 500 360 260	300 250 199 500 350 248	361 230 294 580 302 250	150 341 217 158 313 214 137	ት 	<u>ሰ</u> ሰ		2 2 2 2 2
Coll (Vegetable) 358 350 346 341 341 Onion 300 300 300 300 217	Shabwa	Onion Petrol Red Beans Sugar Wheat Flour Food Basket	345 250 308 519 360 260 3220	318 225 225 500 360 260 3151	300 250 199 500 350 248 3084	361 230 294 580 302 250 3096	150 341 217 158 313 214 137 1983	ት 	<u>ሰ</u> ሰ		û û û û û û
Onion 300 300 300 200 217	Shabwa	Onion Petrol Red Beans Sugar Wheat Flour Food Basket Cooking Gas	345 250 308 519 360 260 3220	318 225 225 500 360 260 3151 5000	300 250 199 500 350 248 3084 5500	361 230 294 580 302 250 3096 3000	150 341 217 158 313 214 137 1983	ት 			2 2 2 2 2 2 2 2 2 2 2 2 2 2 2 2 2 2 2
Sugar 2.60 26.3 22.2 21.4 Q Q Wheat Flour 160 160 160 154 137 Q Q Food Basket 2573 2569 292 2270 1983 Q Q Q Diesel 2589 259 250 190 175 Q Q Q Oli (Vegetable) 380 338 333 443 341 Q Q Q Q Onion 279 275 380 254 217 Q Q Q Red Bans 5068 500 519 158 Q Q Q Q Sugar 300 315 300 519 158 Q Q Q Wheat Flour 285 258 219 137 Q Q Q Q	Shabwa	Onion Petrol Red Beans Sugar Wheat Flour Food Basket Cooking Gas Diesel	345 250 308 519 360 260 3220 5000 375	318 225 500 360 260 3151 5000 375	300 250 199 500 350 248 3084 5500 165	361 230 294 580 302 250 3096 3000 181	150 341 217 158 313 214 137 1983 1925 150	ት 			2 2 2 2 2 2 2 2 2 2 2 2 2 2 2 2 2 2 2
Sugar 2.60 26.3 22.2 21.4 Q Q Wheat Flour 160 160 160 154 137 Q Q Food Basket 2573 2569 292 2270 1983 Q Q Q Diesel 2589 259 250 190 175 Q Q Q Oli (Vegetable) 380 338 333 443 341 Q Q Q Q Onion 279 275 380 254 217 Q Q Q Red Bans 5068 500 519 158 Q Q Q Q Sugar 300 315 300 519 158 Q Q Q Wheat Flour 285 258 219 137 Q Q Q Q		Onion Petrol Red Beans Sugar Wheat Flour Food Basket Cooking Gas Diesel Oil (Vegetable)	345 250 308 519 360 260 3220 5000 375 358	318 225 500 360 260 3151 5000 375 350	300 250 199 500 350 248 3084 3084 5500 165 348	361 230 294 580 302 250 3096 3096 3000 181 361	150 341 217 158 313 214 137 1983 1983 1925 150 341	ት 			2 2 2 2 2 2 2 2 2 2 2 2 2 2 2 2 2 2 2
Sugar 2.60 26.3 22.2 21.4 Q Q Wheat Flour 160 160 160 154 137 Q Q Food Basket 2573 2569 292 2270 1983 Q Q Q Diesel 2589 259 250 190 175 Q Q Q Oli (Vegetable) 380 338 333 443 341 Q Q Q Q Onion 279 275 380 254 217 Q Q Q Red Bans 5068 500 519 158 Q Q Q Q Sugar 300 315 300 519 158 Q Q Q Wheat Flour 285 258 219 137 Q Q Q Q		Onion Petrol Red Beans Sugar Wheat Flour Food Basket Cooking Gas Diesel Oil (Vegetable)	345 250 308 519 360 260 3220 5000 375 358	318 225 500 360 260 3151 5000 375 350	300 250 199 500 350 248 3084 3084 5500 165 348	361 230 294 580 302 250 3096 3096 3000 181 361	150 341 217 158 313 214 137 1983 1983 1925 150 341	ት 			0 0 0 0 0 0 0 0 0 0 0 0 0 0
Sugar 2.60 26.3 22.2 21.4 Q Q Wheat Flour 160 160 160 154 137 Q Q Food Basket 2573 2569 292 2270 1983 Q Q Q Diesel 2589 259 250 190 175 Q Q Q Oli (Vegetable) 380 338 333 443 341 Q Q Q Q Onion 279 275 380 254 217 Q Q Q Red Bans 5068 500 519 158 Q Q Q Q Sugar 300 315 300 519 158 Q Q Q Wheat Flour 285 258 219 137 Q Q Q Q		Onion Petrol Red Beans Sugar Wheat Flour Food Basket Cooking Gas Diesel Oil (Vegetable) Onion	345 250 308 519 360 260 3220 5000 375 358 300	318 225 225 500 360 260 3151 5000 375 350 300	300 250 199 500 350 248 3084 5500 165 348 310	361 230 294 580 302 250 3096 3000 181 361 300	150 341 217 158 313 214 137 1983 1983 1925 150 341 217	ት 			0 0 0 0 0 0 0 0 0 0 0 0 0 0
Wheat Flour 160 160 160 154 137 33 9 Food Basket 2573 280 292 220 193 33 40 60 60 Food Basket 2573 280 292 270 193 33 40 60		Onion Petrol Red Beans Sugar Wheat Flour Food Basket Cooking Gas Diesel Onion Petrol	345 250 308 519 360 260 3220 5000 375 358 300 210	318 225 500 360 260 3151 5000 375 350 300 199	300 250 199 500 350 248 3084 5500 165 348 310 185	361 230 294 580 302 250 3096 3000 181 361 300 193	150 341 217 158 313 214 137 1983 1925 150 341 217 158	ት 			0 0 0 0 0 0 0 0 0 0 0 0 0 0 0 0 0 0 0
Food Basket 2573 2569 292 220 1983 3 0 0 0 Cooking Gas 5300 5000 4750 5100 1925 0 0 Diesel 268 263 250 389 150 0 0 0 Oil (Vegetable) 380 338 333 443 341 0 <t< td=""><td></td><td>Onion Petrol Red Beans Sugar Wheat Flour Food Basket Oil (Vegetable) Onion Petrol Red Beans</td><td>345 250 308 519 360 260 3220 5000 375 358 300 210 600</td><td>318 225 500 360 260 3151 5000 375 350 300 199 600</td><td>300 250 199 500 350 248 3084 5500 165 348 310 185 625</td><td>361 230 294 580 302 250 3096 3000 181 361 361 300 193 345</td><td>150 341 217 158 313 214 137 1983 1925 150 341 217 158 313</td><td>ት </td><td></td><td></td><td>û û</td></t<>		Onion Petrol Red Beans Sugar Wheat Flour Food Basket Oil (Vegetable) Onion Petrol Red Beans	345 250 308 519 360 260 3220 5000 375 358 300 210 600	318 225 500 360 260 3151 5000 375 350 300 199 600	300 250 199 500 350 248 3084 5500 165 348 310 185 625	361 230 294 580 302 250 3096 3000 181 361 361 300 193 345	150 341 217 158 313 214 137 1983 1925 150 341 217 158 313	ት 			û û
Cooking Gas 5300 5000 4750 5100 1925 Q Q Diesel 288 263 250 399 150 Q <td></td> <td>Onion Petrol Red Bens Sugar Wheat Flour Food Basket Diesel Onion Petrol Red Bens Sugar</td> <td>245 250 308 519 360 260 3220 5000 375 358 300 210 600 260</td> <td>318 225 500 360 260 3151 5000 375 350 300 199 600 260</td> <td>300 250 199 500 350 248 3084 3084 5500 165 348 310 185 625 263</td> <td>361 230 294 580 302 250 3096 3000 181 361 300 193 345 222</td> <td>150 341 217 158 313 214 137 1983 1925 150 341 217 158 313 214</td> <td>ት </td> <td></td> <td></td> <td>0 0 0 0 0 0 0 0 0 0 0 0 0 0 0 0 0 0 0 0</td>		Onion Petrol Red Bens Sugar Wheat Flour Food Basket Diesel Onion Petrol Red Bens Sugar	245 250 308 519 360 260 3220 5000 375 358 300 210 600 260	318 225 500 360 260 3151 5000 375 350 300 199 600 260	300 250 199 500 350 248 3084 3084 5500 165 348 310 185 625 263	361 230 294 580 302 250 3096 3000 181 361 300 193 345 222	150 341 217 158 313 214 137 1983 1925 150 341 217 158 313 214	ት 			0 0 0 0 0 0 0 0 0 0 0 0 0 0 0 0 0 0 0 0
Diesel 268 263 250 389 150 \bigcirc \bigcirc \bigcirc Oli (Vegetable) 380 38 33 43 341 \bigcirc \bigcirc \bigcirc \bigcirc Onion 279 275 350 254 217 \bigcirc \bigcirc \bigcirc Petrol 338 315 300 519 158 \bigcirc \bigcirc Red Beans 506 500 510 313 \bigcirc Sugar 300 283 203 204 214 \bigcirc What Flour 285 258 219 137 \bigcirc \circlearrowright \bigcirc \bigcirc		Onion Petrol Red Beans Sugar Wheat Flour Food Basket Oil (Vegetable) Onion Petrol Red Beans Sugar Wheat Flour	345 250 308 519 360 260 3220 5000 375 358 300 210 600 260 160	318 225 500 360 260 3151 5000 375 350 300 199 600 260 160	300 250 199 500 350 248 3084 3084 5500 165 348 310 185 625 263 210	361 230 294 580 302 250 3096 3000 181 361 361 361 300 193 345 222 154	150 341 217 158 313 214 137 1983 1925 150 341 217 158 313 214 137	ት 			0 0
Diesel 268 263 250 389 150 \bigcirc \bigcirc \bigcirc Oli (Vegetable) 380 38 33 43 341 \bigcirc \bigcirc \bigcirc \bigcirc Onion 279 275 350 254 217 \bigcirc \bigcirc \bigcirc Petrol 338 315 300 519 158 \bigcirc \bigcirc Red Beans 506 500 510 313 \bigcirc Sugar 300 283 203 204 214 \bigcirc What Flour 285 258 219 137 \bigcirc \circlearrowright \bigcirc \bigcirc		Onion Petrol Red Beans Sugar Wheat Flour Food Basket Oil (Vegetable) Onion Petrol Red Beans Sugar Wheat Flour	345 250 308 519 360 260 3220 5000 375 358 300 210 600 260 160	318 225 500 360 260 3151 5000 375 350 300 199 600 260 160	300 250 199 500 350 248 3084 3084 5500 165 348 310 185 625 263 210	361 230 294 580 302 250 3096 3000 181 361 361 361 300 193 345 222 154	150 341 217 158 313 214 137 1983 1925 150 341 217 158 313 214 137	ት 			0 0
Oil (Vegetable) 380 338 433 441 941 9 9 8/3 9 Onion 279 237 350 217 8/3 9/4 Petrol 338 315 300 519 156 9/4 9/4 Red Bans 506 505 551 313 9/4 9/4 Sugar 200 293 200 200 214 9/4 9/4 Wheat Flour 285 258 258 219 1137 9/4 9/4 9/4		Onion Petrol Red Beans Sugar Wheat Flour Food Basket Cooking Gas Dis (Vegetable) Onion Petrol Red Beans Sugar Wyheat Flour Food Basket	345 250 308 519 360 260 3220 5000 375 358 300 210 600 260 160 160 2573	318 225 500 360 260 3151 5000 375 350 300 199 600 260 160 2569	300 250 199 500 350 248 3084 5500 165 348 310 185 625 263 210 2932	361 230 294 580 250 3002 250 3096 3000 181 361 361 300 193 345 222 154 2270	150 341 217 158 313 214 137 1983 1925 150 341 217 158 313 214 137 1983	ት 			0 0 0 0 0 0 0 0 0 0 0 0 0 0 0 0 0 0
Onion 279 275 350 254 217		Onion Petrol Red Beans Sugar Wheat Flour Food Basket Oil (Vegetable) Onion Petrol Red Beans Sugar Wheat Flour Food Basket Cooking Gas	345 250 308 519 360 220 3220 5000 375 338 300 210 600 220 160 160 160 2573	318 225 500 360 260 3151 5000 375 350 300 199 600 260 160 2569 5000	300 250 199 500 350 248 3084 5500 165 348 310 185 625 263 210 2932 24750	361 230 294 580 302 250 3096 3000 181 361 361 361 300 193 345 222 154 2270 5100	150 341 217 158 313 214 137 1983 1925 341 217 158 341 217 158 313 214 137 1983	ት 			
Onion 279 275 350 254 217		Onion Petrol Red Beans Sugar Wheat Flour Food Basket Oil (Vegetable) Onion Petrol Red Beans Sugar Wheat Flour Food Basket Diesel	245 250 308 519 360 220 3220 375 358 300 210 600 240 160 2573 5300 288	318 225 500 360 3151 5000 375 350 300 199 600 260 160 2569 5000 263	300 250 199 500 350 248 3084 5500 165 348 310 185 625 263 210 2932	361 230 294 580 302 250 3096 8 3000 181 361 300 193 345 2222 154 2270 5100 389	150 341 217 158 313 214 137 1983 1983 1983 1925 150 341 217 158 313 214 137 1983	ት 			
Perol 338 315 300 519 158 ·O Up Red Beans 508 500 501 511 313 ·O yugar 300 293 300 300 214 ·O Wheat Flour 285 258 219 137 ·O ·O ·O ·O		Onion Petrol Red Beans Sugar Wheat Flour Food Basket Oil (Vegetable) Onion Petrol Red Beans Sugar Wheat Flour Food Basket Diesel	345 250 308 519 360 260 3220 375 358 300 210 600 260 160 2573 5300 288 380	318 225 500 360 260 3151 5000 375 350 300 199 600 260 160 2569 5000 263 338	300 250 199 500 350 248 3084 5500 165 348 310 185 625 263 210 2932 210 2932	361 230 294 580 302 250 3096 8 3000 181 361 361 300 193 345 2154 222 154 2270 5100 389 443	150 341 217 158 313 214 137 1983 1925 150 341 217 158 313 214 137 1983 214 137 1983				• •
Red Bans 508 505 51 313 Q Sugar 300 293 300 300 214 Q Wheat Flour 285 258 219 1137 Q- Q- Q- Q-	Soqatra	Onion Petrol Red Beans Sugar Wheat Flour Food Basket Cooking Gas Diseel Oil (Vegetable) Onion Petrol Red Beans Sugar Wheat Flour Food Basket Oilseel Oil (Vegetable)	345 250 308 519 360 260 3220 375 358 300 210 600 260 160 2573 5300 288 380	318 225 500 360 260 3151 5000 375 350 300 199 600 260 160 2569 5000 263 338	300 250 199 500 350 248 3084 5500 165 348 310 185 625 263 210 2932 210 2932	361 230 294 580 302 250 3096 8 3000 181 361 361 300 193 345 2154 222 154 2270 5100 389 443	150 341 217 158 313 214 137 1983 1925 150 341 217 158 313 214 137 1983 214 137 1983				• •
Sugar 300 293 300 300 214	Soqatra	Onion Petrol Red Beans Sugar Wheat Flour Food Basket Oil (Vegetable) Onion Petrol Red Beans Sugar Wheat Flour Food Basket Cooking Gas Diesel Oil (Vegetable) Onion	345 250 308 519 360 260 3220 5000 375 338 300 210 600 250 160 160 160 2573 5300 288 3300 229	318 225 500 360 260 3151 5000 375 350 300 199 600 260 2569 5000 263 338 275	300 250 199 500 350 248 3084 5500 165 348 310 185 625 263 210 2932 210 2932 250 333 350	361 230 294 580 302 250 3096 8 3000 181 361 361 300 193 345 222 154 2270 5100 389 443 2254	150 341 217 158 313 214 137 1983 1925 150 341 217 158 313 214 137 1983 214 137 1925 150 341 227				• • • • • • • • • • • • • • • • • • • • • • • • • • • • • • • • • • • • • •
Wheat Flour 285 258 255 219 137 1 <th1< th=""> 1 <th1< th=""> 1</th1<></th1<>	Soqatra	Onion Petrol Red Beans Sugar Wheat Flour Food Basket Cooking Gas Diesel Oil (Vegetable) Onion Petrol Red Beans Sugar Wheat Flour Food Basket Cooking Gas Diesel Oil (Vegetable) Onion Petrol	245 250 308 519 360 260 3220 375 358 300 210 600 260 160 2573 288 3300 2279 338	318 225 500 360 260 3151 5000 375 350 300 199 600 260 160 2569 5000 263 338 275 315	300 250 199 500 350 248 3084 5500 5500 185 348 310 185 625 263 210 2932 2932 2932 2932 2933 333 350 300	361 230 294 580 302 250 3096 3000 193 345 222 154 2270 5100 389 443 254 519	150 341 217 158 313 214 137 1983 1925 150 341 217 158 313 214 137 1983 214 137 1983 217 158 313 214 217 158 313 214 217 158 313 214 217 158 313 214 217 158 313 217 1983 318 217 1983 218 217 1983 218 217 1983 218 217 1983 218 217 1983 218 217 1983 218 217 1983 218 217 1983 218 217 217 218 217 217 217 217 217 217 217 217				• •
	Soqatra	Onion Petrol Red Beans Sugar Wheat Flour Food Basket Cooking Gas Diesel Onion Petrol Red Beans Sugar Wheat Flour Food Basket Cooking Gas Diesel Oni (Vegetable) Onion Petrol Red Beans	345 250 308 519 360 260 3220 375 358 300 210 600 260 160 2573 5300 288 380 277 288 380 279 338	318 225 500 360 260 3151 350 300 199 600 260 160 2569 5000 263 338 275 315 500	300 250 199 500 350 248 3084 5500 5500 185 348 310 185 625 263 210 2932 2932 2932 2932 2932 2932 2932 293	361 230 294 580 302 250 3096 3000 193 345 222 154 2270 5100 389 443 254 519 551	150 341 158 313 214 137 1983 1925 150 341 217 1983 214 137 1983 214 137 1983 1983 1983 341 217 1983 341 217 1983 341 217				• •
FOOD DASKEE 334/ 3123 3235 2950 1983	Soqatra	Onion Petrol Red Beans Sugar Wheat Flour Food Basket Oil (Vegetable) Onion Petrol Red Beans Sugar Wheat Flour Food Basket Cooking Gas Diesel Oil (Vegetable) Onion Petrol Red Beans Sugar	245 250 308 519 260 220 375 358 300 210 600 260 160 2573 5300 288 380 2573 5300 288 380 277 338 300	318 225 500 360 260 3151 5000 375 350 300 199 600 260 260 260 260 260 260 260 260 260	300 250 199 500 350 248 3084 5500 165 348 310 185 625 243 210 2932 263 210 2932 250 250 333 350 350 505 300	361 230 294 580 302 250 3096 181 361 361 300 193 345 222 154 2222 154 2222 5100 389 443 3254 519 551 300	150 341 313 217 158 313 214 137 1983 1983 341 217 158 313 214 1983 137 1983 137 1983 214 217 158 333 221 217				• •
	Soqatra	Onion Petrol Red Beans Sugar Wheat Flour Food Basket Cooking Gas Diesel Oil (Vegetable) Onion Petrol Red Beans Sugar Wheat Flour Food Basket Oil (Vegetable) Onion Petrol Red Beans Sugar Wheat Flour	245 250 308 519 360 220 3220 375 358 300 210 600 260 160 260 160 260 160 2873 288 300 279 338 300 279 338 300 279 338	318 225 500 360 260 3151 5000 375 350 300 199 600 260 260 260 260 260 263 338 275 338 275 315 5000 263 2338	300 250 199 500 350 248 3084 5500 165 348 310 185 625 263 310 2932 210 2932 210 2932 255	361 230 294 580 302 250 3096 181 361 361 361 361 345 222 5100 389 443 254 2519 551 300 219	150 341 217 158 313 214 137 1983 1925 150 341 217 1983 1925 150 341 217 158 313 214 137 1983				• •



Cooking Gas Diesel Oil (Vegetable) Onion Petrol Red Beans Sugar

Sugar Wheat Flo Food Bask

Hadramout

Issue No. 9

January 2017

Page 6

Annex 3: Average retail prices in January 2017 by commodity

	nnex 3												L								
Commodity	Governorate	Current			s Period			Direction (+/-10%)			Commodity	Governorate	Current			s Period			Direction ((+/-10%)		
,		Month	IM	3 M	6 M	Pre-Crisis	I M	3 M		Pre-Crisis	····,		Month	IM	3 M	6 M	Pre-Crisis	IM	3 M		Pre-Crisis
	Abyan	3000	3175	3000	3625	1925	₽	-	₽	Û		Abyan	165	173	166	265	150	-		₽	^
	Addaleh Aden	3500 3000	3250 2875	3300 3500	4475 4500	1925 1925	Ŷ		₽ ₽	<u>ጉ</u>		Addaleh Aden	226 213	209 194	215 166	246	150 150	<u>企</u>			<u>ሰ</u> ሰ
	Al Baidha	2625	2650	2850	4275	1925	-	-	÷	ر ان ا		Al Baidha	209	200	190	241	150	-	-	÷	Ŷ
	Al Hodieda	3500	3500	3800	3550	1925	-	-	-	Û		Al Hodieda	190	175	190	219	150	Û	-	\$	Ŷ
	Al Jawf Al Mahra	2200 2500	2200 2275	2000		1925 1925		Ŷ	÷	<u> </u>		Al Jawf Al Mahra	160 175	160 175	160 176	190 173	150 150				<u>م</u>
	Al Mahweet	2800	2850	4000	4025	1925	-	÷	Ŷ	ر ان ا		Al Mahweet	235	195	184	254	150	仓	û	-	Ŷ
as	Amran	2850	2800	3475	4350	1925	-	¢	₽	Û		Amran	190	190	198	248	150	-	-	₽.	<u>ث</u>
Cooking Gas	Dhamar Hadramout	3200 2500	2800 2800	3150 2100	4450 3088	1925 1925			- ₽	<u> </u>	e	Dhamar Hadramout	195 168	193 160	185 163	223 192	150 150	-		\$ {}	企
kin	Hajja	3275	3200	3875	4500	1925	-	4	÷	ŵ	Diesel	Hajja	198	193	198	206	150	-		-	Ŷ
8	Ibb	3675	3000	3050	3825	1925	Ŷ	Ŷ	-	Ŷ		Ibb	236	205	203	229	150	Ŷ	û	-	<u></u>
0	Laheg Mareb	3000	3000	3300	4200 3125	1925 1925	-	-	1	Û		Laheg Mareb	190 150	190	186	311 211	150	-		0 O	<u>ث</u>
	Rayma	3450	3325	3750	4450	1925		-	₽.	Ŷ		Rayma	225	223	210	229	150	-	-	-	Û
	Sa'ada	4125	4000	4050	4000	1925	-	-	-	Ŷ		Sa'ada	258	250	250	285	150	-	-	-	Ŷ
	Sana'a Sana'a city	2900 2775	2875 2700	3525 3525	4025 4100	1925 1925	-	1) ()	⊕ ⊕	企		Sana'a Sana'a city	200 190	195 186	201 196	238 246	150 150	-		₽ ₽	仓 仓
	Shabwa	3738	3000	2950	4300	1925	Ŷ	Ŷ	↓ ↓	Û		Shabwa	298	180	190	240	150	Ŷ	Ŷ	Ŷ	T T
	Soqatra	5000	5000	5500	3000	1925	-	-	Ŷ	Ŷ		Soqatra	375	375	165	181	150	-	Û	Ŷ	Ŷ
	Taiz	5300	5000	4750	5100	1925	Ŷ	Ŷ	-	Û		Taiz	288	263	250	389	150	Ŷ	Ŷ	₽	Ŷ
		C		Previou	s Period		ſ	Direction	of Change	0			Current		Previou	s Period			Direction		
Commodity	Governorate	Current Month	ім	3 M	6 M	Pre-Crisis	(+/- 5%)	(+/-10%)	(+/-10%)	(+/-10%)	Commodity	Governorate	Month	ім	3 M	6 M	Pre-Crisis	(+/- 5%)	(+/-10%)		
	Abyan	186	190	185	310	158	IM	3 M	6 M	Pre-Crisis		Abyan	538	500	500	478	313	IM 企	3 M	6 M	Pre-Crisis
	Addaleh	240	235	218	310	158	-	Ŷ	- ↓	<u>፡</u>		Addaleh	500	450	500	540	313	Ŷ	-	-	۵ ۵
	Aden	193	225	185	210	158	Ŷ	-	-	Ŷ		Aden Al Baidha	550 470	500 468	405 450	463 468	313 313	Ŷ	Ŷ	Ŷ	∂
	Al Baidha Al Hodieda	260 300	244 285	183 193	309 349	158 158	<u>ጉ</u>	습 습	⊕ ⊕	<u>ጉ</u>		Al Baidna Al Hodieda	470	468	450	468	313	-	-	-	1 1 1
	Al Jawf	160	160	160	218	158	-	-	\$	-		Al Jawf	523	515	500	500	313	-	-	-	Ŷ
	Al Mahra Al Mahweet	191 244	190 234	190 185	191 308	158 158	-			Ŷ		Al Mahra Al Mahweet	450 500	400 500	430 475	438 468	313 313	û			<u>ি</u>
	Amran	244	234	185	308 346	158	Ŷ	습 습	\$ \$	企	s	Amran	413	400	400	466	313	-	-	₽	Ŷ
0	Dhamar	248	198	185	318	158	Ŷ	Ŷ	÷	Ŷ	Beans	Dhamar Hadramout	535 464	513 450	500 451	508 485	313 313	-	-	-	<u></u>
Petrol	Hadramout Hajja	183 238	175 211	176 186	222 299	158 158	ر		\$ •	<u> </u>	B	Hadramout Hajja	308	250	451	485 396	313	Ŷ			습
<u> </u>	Ibb	281	263	209	265	158	Ŷ	Ŷ	-	Ŷ	Red	Ibb	483	450	425	498	313	企	Ŷ	-	Ŷ
	Laheg Mareb	200	193	186	345	158	-	-	-0-	Û		Laheg Mareb	460 525	450 520	406 500	495 519	313 313	-	<u></u>	-	<u>ጉ</u>
	Rayma	261	238	216	238 329	158 158	Ŷ		- ⊕			Rayma	500	500	503	271	313	-	-	Û	े रि
	Sa'ada	211	213	223	311	158	-	-	Ŷ	Ŷ		Sa'ada	464	400	470	506	313	Ŷ	-	-	Û
	Sana'a Sana'a city	245 235	221 214	203	296 305	158 158	<u> </u>	企	⊕ ⊕	企 企		Sana'a Sana'a city	475	450 453	464 469	500 521	313	① ①			습 습
	Shabwa	308	225	199	294	158	Ŷ	ن	-	ŵ		Shabwa	519	500	500	580	313	-	-	Ð	Ŷ
	Soqatra Taiz	210	199	185	193	158 158	Û	습 수	- -	Ŷ		Soqatra Taiz	600 508	600 500	625 505	345 551	313 313	-	-	Ŷ	企
	Taiz	330	515	300	519	138	Û	۲.	\$	Û		- une	500	500	505	551	010				U
		C		Previou	s Period			Direction	of Change	e			C		Previou	us Period			Direction	of Chang	e
Commodity	Governorate	Current Month	ім	Previou 3 M	s Period	Pre-Crisis	(+/- 5%)	(+/-10%)	(+/-10%)	(+/-10%)	Commodity	Governorate	Current	I M	Previou 3 M	as Period	Pre-Crisis	(+/- 5%)	(+/-10%)	(+/-10%)	(+/-10%)
Commodity	Governorate					Pre-Crisis	(+/- 5%) I M	(+/-10%) 3 M			Commodity	Governorate	Month		3 M	6 M	Pre-Crisis				
Commodity		Month	I M 313 310	3 M	6 M		(+/- 5%)	(+/-10%)	(+/-10%)	(+/-10%)	Commodity			I M 265 324				(+/- 5%)	(+/-10%)	(+/-10%)	(+/-10%)
Commodity	Abyan Addaleh Aden	Month 348 353 325	313 310 300	3 M 300 293 298	6 M 385 384 306	341 341 341	(+/- 5%) I M 습 습	(+/-10%) 3 M 습 습	(+/-10%)	(+/-10%)	Commodity	Abyan Addaleh Aden	Month 270 327 250	265 324 250	3 M 250 310 243	6 M 256	214 214 214 214	(+/- 5%)	(+/-10%)	(+/-10%) 6 M 	(+/-10%) Pre-Crisis 企 企
Commodity	Abyan Addaleh	Month 348 353	313 310	3 M 300 293	6 M 385	341 341	(+/- 5%) IM 企	(+/-10%) 3 M 企	(+/-10%)	(+/-10%)	Commodity	Abyan Addaleh	Month 270 327	265 324	3 M 250 310	6 M 256 278	214 214	(+/- 5%)	(+/-10%)	(+/-10%) 6 M	(+/-10%) Pre-Crisis 企 企
Commodity	Abyan Addaleh Aden Al Baidha Al Hodieda Al Jawf	Month 348 353 325 358 359 384	313 310 300 315 330 369	3 M 300 293 298 303	6 M 385 384 306 376 376 413	341 341 341 341 341 341 341 341	(+/- 5%) IM 企 企 企	(+/-10%) 3 M 企 企 企	(+/-10%)	(+/-10%)	Commodity	Abyan Addaleh Aden Al Baidha Al Hodieda Al Jawf	Month 270 327 250 280 265 235	265 324 250 270 253 225	3 M 250 310 243 255 255 225 225	6 M 256 278 234 315 246 234	214 214 214 214 214	(+/- 5%)	(+/-10%)	(+/-10%) 6 M 	(+/-10%) Pre-Crisis 企 企
Commodity	Abyan Addaleh Aden Al Baidha Al Hodieda Al Jawf Al Mahra	Month 348 353 325 358	313 310 300 315	3 M 300 293 298 303 300	6 M 385 384 306 376 376 413 366	341 341 341 341 341 341 341 341 341	(+/- 5%) IM	(+/-10%) 3 M 1 1 1 1 1 1 1 1 1 1 1 1 1 1 1 1 1 1 1	(+/-10%) 6 M 	(+/-10%) Pre-Crisis	Commodity	Abyan Addaleh Aden Al Baidha Al Hodieda Al Jawf Al Mahra	Month 270 327 250 280 265 235 250	265 324 250 270 253 225 250	3 M 250 310 243 255 255 255 255 250	6 M 256 278 234 315 246 234 234 250	214 214 214 214 214 214 214 214 214	(+/- 5%)	(+/-10%)	(+/-10%) 6 M 	(+/-10%) Pre-Crisis 1 1 1 1 1 1 1 1 1 1 1 1 1
	Abyan Addaleh Aden Al Baidha Al Hodieda Al Jawf	Month 348 353 325 358 359 384	313 310 300 315 330 369	3 M 300 293 298 303 300	6 M 385 384 306 376 376 413	341 341 341 341 341 341 341 341	(+/- 5%) IM 企 企 企	(+/-10%) 3 M 企 企 企	(+/-10%)	(+/-10%) Pre-Crisis	Commodity	Abyan Addaleh Aden Al Baidha Al Hodieda Al Jawf	Month 270 327 250 280 265 235	265 324 250 270 253 225	3 M 250 310 243 255 255 225 225	6 M 256 278 234 315 246 234	214 214 214 214 214 214 214 214	(+/- 5%)	(+/-10%)	(+/-10%) 6 M 	(+/-10%) Pre-Crisis 企 企
	Abyan Addaleh Aden Al Baidha Al Hodieda Al Jawf Al Mahra Al Mahra Al Mahra Dhamar	Month 348 353 325 358 359 384 350 311 324 349	313 310 300 315 330 369 350 280 310 310	3 M 300 293 298 303 300 350 369 280 305 300	6 M 385 384 306 376 413 366 383 400 350	341 341 341 341 341 341 341 341 341 341	(+/- 5%) IM 0 0 0 0 0 0 0 0 0 0 0 0 0	(+/-10%) 3 M	(+/-10%) 6 M 	(+/-10%) Pre-Crisis		Abyan Addaleh Aden Al Baidha Al Hodieda Al Jawf Al Jawf Al Mahwat Amran Dhamar	Month 270 327 250 280 265 250 250 250 250 250 250 253 259	265 324 250 270 253 253 250 250 250 253 255	3 M 250 310 243 255 255 255 250 250 250 250 250 265	6 M 256 278 234 315 246 234 250 267 248 249	214 214 214 214 214 214 214 214 214 214	(+/- 5%)	(+/-10%)	(+/-10%) 6 M 	(+/-10%) Pre-Crisis ŵ ŵ ŵ ŵ ŵ ŵ ŵ ŵ ŵ ŵ ŵ ŵ ŵ
	Abyan Addaleh Aden Al Baidha Al Hodieda Al Jawf Al Mahra Al Mahra Al Mahweet Amran	Month 348 353 325 358 359 384 350 311 324	313 310 300 315 330 369 350 280 310	3 M 300 293 298 303 300 350 369 280 305	6 M 385 384 306 376 376 413 366 383 400	341 341 341 341 341 341 341 341 341 341	(+/- 5%) IM	(+/-10%) 3 M \$ \$ \$ \$ \$ \$ \$ \$ \$ \$ \$ \$ \$ \$ \$ \$ \$ \$ \$	(+/-10%) 6 M 	(+/-10%) Pre-Crisis		Abyan Addaleh Aden Al Baidha Al Hodieda Al Jawf Al Mahra Al Mahweet Anran Dhamar Hadramout	Month 270 327 250 280 265 280 265 250 250 250 250 253 259 257	265 324 250 270 253 255 250 250 255 255 256 250	3 M 250 310 243 255 255 255 255 250 250 250 250 265 258	6 M 256 278 234 315 246 234 250 267 248 249 268	214 214 214 214 214 214 214 214 214 214	(+/- 5%)	(+/-10%)	(+/-10%) 6 M 	(+/-10%) Pre-Crisis
	Abyan Addaleh Aden Al Baidha Al Hodieda Al Hodieda Al Mahra Al Mahra Al Mahra Al Mahran Dhamar Hadramout Hajja Ibb	Month 348 353 325 358 359 384 350 311 324 349 339 338 319	313 310 300 315 330 369 350 280 310 310 310 314 298 290	3 M 300 293 298 303 300 350 3 50 3 60 3 50 3 60 3 05 300 304 300 290	6 M 385 384 306 376 376 413 366 383 400 350 339 391 406	341 341 341 341 341 341 341 341 341 341	(+/- 5%) IM 0 0 0 0 0 0 0 0 0 0 0 0 0 0 0 0 0 0	(+/-10%) 3 M 2 2 3 4 2 3 4 2 3 4 3 4 3 4 5 4 5 4 5 4 5 4 5 4 5 4 5 4	(+/-10%) 6 M 	(+/-10%) Pre-Crisis	Commodity	Abyan Addaleh Aden Al Baidha Al Hodieda Al Jawf Al Jawf Al Mahwat Amran Dhamar	Month 270 327 250 280 265 250 250 250 250 250 250 253 259	265 324 250 270 253 253 250 250 250 253 255	3 M 250 310 243 255 255 255 250 250 250 250 250 265	6 M 256 278 234 315 246 234 250 267 248 249	214 214 214 214 214 214 214 214 214 214	(+/- 5%)	(+/-10%)	(+/-10%) 6 M 	(+/-10%) Pre-Crisis ŵ ŵ ŵ ŵ ŵ ŵ ŵ ŵ ŵ ŵ ŵ ŵ ŵ
Commodity Oii (Vegetable)	Abyan Addaleh Aden Al Baidha Al Hodieda Al Hodieda Al Mahra Al Mahra Al Mahra Al Mahra Dhamar Hadramout Hajja libb Laheg	Month 348 353 325 358 359 384 350 311 324 349 338 319 345	313 310 300 315 330 369 350 280 310 310 310 314 298 290 328	3 M 300 293 298 303 300 350 369 280 305 300 300 300 290 300	6 M 385 384 306 376 376 413 366 383 400 350 339 391 406 375	341 341 341 341 341 341 341 341 341 341	(+/- 5%) IM	(+/-10%) 3 M 0 0 0 0 0 0 0 0 0 0 0 0 0 0 0 0 0 0 0	(+/-10%) 6 M 	(+/-10%) Pre-Crisis 		Abyan Addaleh Aden Al Baidha Al Hodieda Al Hodieda Al Jawf Al Mahra Al Mahra Al Mahra Al Mahra Dhamar Hadramout Hajja Ibb Laheg	Month 270 327 280 280 265 250 250 253 259 257 253 257 253 253	265 324 250 250 253 250 250 250 253 256 250 250 250 250 250	3 M 250 310 243 255 225 250 250 250 250 265 255 255 250 250 255 255 250 250	6 M 256 278 234 315 246 234 250 267 248 249 268 249 268 258 247 277	214 214 214 214 214 214 214 214 214 214	(+/- 5%)	(+/-10%)	(+/-10%) 6 M 	(+/-10%) Pre-Crisis
	Abyan Addaleh Aden Al Baidha Al Hodieda Al Hodieda Al Mahra Al Mahra Al Mahra Al Mahran Dhamar Hadramout Hajja Ibb	Month 348 353 325 358 359 384 350 311 324 349 339 338 319	313 310 300 315 330 369 350 280 310 310 311 314 298 290	3 M 300 293 298 303 300 350 3 50 3 60 3 50 3 60 3 05 300 304 300 290	6 M 385 384 306 376 376 413 366 383 400 350 339 391 406	341 341 341 341 341 341 341 341 341 341	(+/- 5%) IM 0 0 0 0 0 0 0 0 0 0 0 0 0 0 0 0 0 0	(+/-10%) 3 M 2 2 3 4 2 3 4 2 3 4 3 4 3 4 5 4 5 4 5 4 5 4 5 4 5 4 5 4	(+/-10%) 6 M 	(+/-10%) Pre-Crisis 		Abyan Addaleh Aden Al Baidha Al Baidha Al Baidha Al Jawf Al Jawf Al Mahra Al Mahra Al Mahra Al Mahra Al Mahra Hadramout Hajja Ibb Laheg Mareb	Month 2270 327 250 280 265 250 250 250 253 259 257 253 259 253 259 253 259 253 259 253 253 259 253 253 259 253 253 259 253 253 253 253 259 253 253 253 253 253 253 253 253 253 253	265 324 250 270 253 255 250 250 250 255 250 250 250 250	3 M 250 310 243 255 255 255 255 250 250 250 265 258 250 250 250	6 M 256 278 234 315 246 234 250 267 248 249 268 249 268 258 247	214 214 214 214 214 214 214 214 214 214	(+/- 5%) I M 	(+/-10%) 3 M 	(+/-10%) 6 M 	(+/-10%) Pre-Crisis
	Abyan Addaleh Adan Al Baidha Al Hadida Al Jawf Al Mahra Al Mahra Al Mahra Al Mahra Al Mahra Al Mahra Dhamar Hadramout Hajja Laheg Laheg Mareb Rayma Sa'ada	Month 348 353 325 358 359 384 350 311 324 349 339 338 319 345 360 363 366	313 310 300 315 330 369 350 280 310 310 310 311 314 298 290 328 333 336 350	3 M 300 293 298 303 300 350 280 305 300 304 300 290 300 313 338 350	6 M 385 384 306 376 376 413 366 383 400 350 339 391 406 375 383 383 380 415	341 341 341 341 341 341 341 341 341 341	(+/- 5%) I M	(+/-10%) 3 M 0 0 0 0 0 0 0 0 0 0 0 0 0	(+/-10%) 6 M 	(+/-10%) Pre-Crisis 		Abyan Addaleh Adan Al Baidha Al Baidha Al Jawf Al Mahra Al Mahra Al Mahra Al Mahra Al Mahra Dhamar Dhamar Hadramout Hajja Laheg Mareb Bayma Sa'ada	Month 270 327 250 280 265 250 250 250 253 259 257 253 253 253 253 253 253 253 253	265 324 250 270 253 250 250 250 250 250 250 250 250 250 250	3 M 250 310 243 255 255 255 250 250 250 250 250	6 M 256 278 234 315 246 234 250 267 248 249 268 258 247 275 300 309	214 214 214 214 214 214 214 214 214 214	(+/- 5%) I M 	(+/-10%) 3 M 	(+/-10%) 6 M 	(+/-10%) Pre-Crisis ŵ ŵ ŵ ŵ ŵ ŵ ŵ ŵ ŵ ŵ ŵ ŵ ŵ
	Abyan Addaleh Addaleh Al baidha Al Isolieda Al Jawf Al Mahweet Anran Dhamar Hadramout Hajja Ibb Laheg Mareb Rayma Sana'a	Month 348 353 325 358 359 384 350 311 324 349 339 338 319 345 360 366 361	313 310 300 315 330 350 280 310 310 310 310 314 298 290 328 333 336 350 350	3 M 300 293 303 300 350 369 280 305 300 300 300 290 300 300 300 290 300 300 288	6 M 385 384 306 376 376 376 376 376 383 400 350 359 391 406 375 383 380 415 384	341 341 341 341 341 341 341 341 341 341	(*/- 5%) I M $^{\circ}$	(+/-10%) 3 M \$ \$ \$ \$ \$ \$ \$ \$ \$ \$ \$ \$ \$ \$ \$ \$ \$ \$ \$	(+/-10%) 6 M 	(+/-10%) Pre-Crisis 		Abyan Addaleh Addaleh Al badieda Al Iadieda Al Iadieda Al Mahveet Anran Dhamar Hadramout Hajja Ibb Laheg Mareb Rayma Sana'a	Month 270 327 250 265 265 250 253 250 253 259 257 253 253 253 253 253 253 253 253 253 253	265 324 250 270 253 250 250 250 250 250 250 250 250 250 250	3 M 250 310 243 255 255 255 250 250 250 250 250	6 M 256 278 234 315 246 234 250 267 248 249 268 249 268 247 277 252 300 309 251	214 214 214 214 214 214 214 214 214 214	(+/- 5%) I M 	(+/-10%) 3 M 	(+/-10%) 6 M 	(+i-10%) Pre-Crisis 0
	Abyan Addaleh Adan Al Baidha Al Hadida Al Jawf Al Mahra Al Mahra Al Mahra Al Mahra Al Mahra Al Mahra Dhamar Hadramout Hajja Laheg Laheg Mareb Rayma Sa'ada	Month 348 353 325 358 359 384 350 311 324 349 339 338 319 345 360 363 366	313 310 300 315 330 369 350 280 310 310 310 311 314 298 290 328 333 336 350	3 M 300 293 298 303 300 350 280 305 300 304 300 290 300 313 338 350	6 M 385 384 306 376 376 413 366 383 400 350 339 391 406 375 383 383 380 415	341 341 341 341 341 341 341 341 341 341	(+/- 5%) I M	(+/-10%) 3 M 0 0 0 0 0 0 0 0 0 0 0 0 0	(+/-10%) 6 M 	(+/-10%) Pre-Crisis 		Abyan Addaleh Adan Al Baidha Al Baidha Al Jawf Al Mahra Al Mahra Al Mahra Al Mahra Al Mahra Dhamar Dhamar Hadramout Hajja Laheg Mareb Bayma Sa'ada	Month 270 327 250 280 265 250 250 250 253 259 257 253 253 253 253 253 253 253 253	265 324 250 270 253 250 250 250 250 250 250 250 250 250 250	3 M 250 310 243 255 255 255 250 250 250 250 250	6 M 256 278 234 315 246 234 250 267 248 249 268 258 247 275 300 309	214 214 214 214 214 214 214 214 214 214	(+/- 5%) I M 	(+/-10%) 3 M 	(+/-10%) 6 M 	(+/-10%) Pre-Crisis © © © © © © © © © © © © ©
	Abyan Abyan Addaleh Addaleh Al Idoileda Al Idoileda Al Idoileda Al Idoileda Al Idoileda Al Mahweet Anran Dhamar Hadramout Hajja Ibb Laheg Mareb Rayma Sana'a Sana'a Sana'a Sana'a Sana'a Sana'a	Month 348 353 325 359 384 359 385 350 311 324 349 349 339 338 319 345 360 361 353 366 361 353 365 361 355 358	313 310 300 315 350 280 350 280 310 310 310 314 298 290 328 333 336 350 300 300 318	3 M 300 293 298 303 300 350 369 280 300 305 300 304 300 304 300 313 350 288 288 288 288 288 288 288 28	6 M 385 386 376 376 413 366 376 413 383 400 350 339 391 406 375 383 380 415 384 385	341 341 341 341 341 341 341 341 341 341	(+/- 5%) I M 0 0 0 0 0 0 0 0 0 0 0 0 0	(*/-10%) 3 M 0 0 0 0 	(+/-10%) 6 M 	(+i-10%) Pre-Crisis 		Abyan Addaleh Addaleh Al aludieda Al Isodieda Al Isodieda Al Mahveet Anran Dhamar Hadramout Hajja Ibb Laheg Mareb Rayma Sana'a Sana'a Sana'a Sana'a Sana'a Sana'a Sana'a Sana'a Sana'a	Month 270 327 250 280 265 239 250 250 259 257 253 259 257 253 259 257 253 259 257 253 259 257 253 259 257 253 259 257 255 255 255 255 255 255 255	265 324 250 273 253 250 253 255 250 250 250 250 250 250 250 250 250	3 M 250 310 243 255 255 250 250 250 265 258 250 253 253 300 250 253 253 350 258 255 255 255 255 255 255 255	6 M 256 278 234 115 248 249 268 248 249 268 259 268 254 247 277 252 300 309 251 251 251 251 251 251 251 252 302 222	214 214 214 214 214 214 214 214 214 214	(+/- 5%) I M 	(+/-10%) 3 M 	(+/-10%) 6 M 	(+/-10%) Pre-Crisis © © © © © © © © © © © © ©
	Abyan Addaleh Adan Al Baidha Al Hodieda Al Jawf Al Mahra Al Mahra Al Mahra Al Mahra Al Mahra Al Mahra Al Mahra Hadramout Hajja Ibb Laheg Mareb Rayma Sa'ada Sana'a Sana'a city Shabwa	Month 348 353 325 358 359 384 350 311 324 349 338 319 345 360 361 363 366 361 353 345	313 310 300 315 350 280 310 310 314 298 290 328 333 336 350 300 300 318	3 M 300 293 298 303 300 350 369 283 305 300 305 300 304 300 290 300 300 300 300 300 300 300 3	6 M 385 384 306 376 376 376 383 400 350 339 391 406 375 383 380 415 384 385 361	341 341 341 341 341 341 341 341 341 341	(*/- 5%) I M $^{\circ}$	(+/-10%) 3 M 0 0 - - 0 0 - - 0 0 0 0 0 0 0 0 0 0 0 0 0	(+/-10%) 6 M 	(+/-10%) Pre-Crisis 		Abyan Abyan Addaleh Addaleh Al Baidha Al Baidha Al Jawf Al Jawf Sada Sada Sada Sada Sada Sada Sada Sad	Month 2270 327 250 265 250 250 250 250 250 253 259 253 253 253 253 253 253 253 253 253 253	265 324 250 270 253 250 250 250 250 250 250 250 250 250 250	3 M 250 310 243 255 255 255 250 250 250 250 250	6 M 256 278 234 315 246 234 257 248 249 268 257 248 249 268 247 277 252 300 309 251 258	214 214 214 214 214 214 214 214 214 214	(+/- 5%) I M 	(+/-10%) 3 M 	(+/-10%) 6 M 	(+/-10%) Pre-Crisis © © © © © © © © © © © © © © © © © ©
	Abyan Abyan Addaleh Addaleh Al Idoileda Al Idoileda Al Idoileda Al Idoileda Al Idoileda Al Mahweet Anran Dhamar Hadramout Hajja Ibb Laheg Mareb Rayma Sana'a Sana'a Sana'a Sana'a Sana'a Sana'a	Month 348 353 325 359 384 359 385 350 311 324 349 349 339 338 319 345 360 361 353 366 361 353 365 361 355 358	313 310 300 315 350 280 350 280 310 310 310 314 298 290 328 333 336 350 300 300 318	3 M 300 293 298 303 300 350 369 280 305 300 305 300 304 300 300 300 300 311 338 288 288 288 288 288 288 288	6 M 385 384 306 376 413 366 337 413 366 383 391 406 350 339 391 406 400 400 400 400 400 400 400	341 341 341 341 341 341 341 341 341 341	(+/- 5%) I M © © © © © © © © © © © © ©	(+/-10%) 3 M 0 0 0 0 0 0 0 0 0 0 0 0 0	(+/-10%) 6 M 	(+/-10%) Pre-Crisis 		Abyan Addaleh Addaleh Al aludieda Al Isodieda Al Isodieda Al Mahveet Anran Dhamar Hadramout Hajja Ibb Laheg Mareb Rayma Sana'a Sana'a Sana'a Sana'a Sana'a Sana'a Sana'a Sana'a Sana'a	Month 270 327 250 280 265 239 250 250 259 257 253 293 270 300 275 251 251 253 360 260 300	265 324 250 270 253 250 250 250 250 250 250 250 250 250 250	3 M 250 310 243 255 225 250 250 250 250 250 255 258 250 253 300 253 300 258 253 300 258 253 300	6 M 256 278 234 234 246 234 257 248 249 268 258 247 252 300 309 251 258 302 251 258 300	214 214 214 214 214 214 214 214 214 214	(+/- 5%) I M 	(+/-10%) 3 M 	(+/-10%) 6 M - - - - - - - - - - - - - - - - - - -	(+/-10%) Pre-Crisis © © © © © © © © © © © © ©
	Abyan Abyan Addaleh Addaleh Al Idoileda Al Idoileda Al Idoileda Al Idoileda Al Idoileda Al Mahweet Anran Dhamar Hadramout Hajja Ibb Laheg Mareb Rayma Sana'a Sana'a Sana'a Sana'a Sana'a Sana'a	Month 348 353 325 388 359 381 320 311 324 339 338 339 338 360 366 361 355 388 386 366 361 358 380	313 310 300 315 330 350 280 310 310 310 314 298 290 328 333 336 350 300 300 300 300 318	3 M 300 293 298 300 300 350 360 300 305 300 304 300 300 300 313 338 350 288 288 300 348 333 Previou	6 M 385 384 306 376 413 366 413 383 383 383 380 391 391 406 405 355 383 380 391 391 405 355 383 380 415 361 415 361 423 84 423 85 84 425 85 84 86 85 86 86 86 86 86 86 86 86 86 86 86 86 86	341 341 341 341 341 341 341 341 341 341	(+/-5%) I M © 0 0 0 0 0 0 0 0 0 0 0 0 0	(+/-10%) 3 M 0 0 0 0 0 0 0 0 0 0 0 0 0	(+/-10%) 6 M 	(+/-10%) Pre-Crisis 		Abyan Addaleh Addaleh Al Bailha Al Hodieda Al Jawf Al Mahra Al Mahra Al Mahra Al Mahra Al Mahra Al Mahra Al Mahra Hadramout Hadramout Hagia Ibb Laheg Hagia Ibb Laheg Rayma Sa'ada Sana'a city Shabwa Soqatra Taiz	Month 270 327 250 280 265 239 250 250 259 257 253 259 257 253 259 257 253 259 257 253 259 257 253 259 257 253 259 257 253 259 260 300 Current	265 324 250 253 253 255 250 250 250 250 250 250 250 250 250	3 M 250 310 243 255 255 250 250 250 250 255 250 250	6 M 256 278 234 246 247 247 247 247 248 249 247 248 249 249 249 249 249 249 249 249	214 214 214 214 214 214 214 214 214 214	(+/- 5%) I M 	(+/-10%) 3 M 	(+/-10%) 6 M = - - - - - - - - - - - - - - - - - -	(+/-10%) Pre-Crisis © © © © © © © © © © © © ©
Oil (Vegetable)	Abyan Abyan Addaleh Addaleh Al Idoileda Al Idoileda Al Idoileda Al Idoileda Al Idoileda Al Mahweet Amran Dhamar Haldramout Haldramout Haldramout Haldramout Haldramout Haldramout San'a cithy Shabva Soala cithy Shabva Soala cithy Shabva	Month 348 353 325 358 359 384 330 311 324 339 388 363 366 361 355 388 380	313 310 300 315 330 350 350 350 310 310 314 298 290 328 333 336 350 300 300 300 318 350 338	3 M 300 293 298 303 300 350 369 280 305 300 305 300 304 300 300 300 300 311 338 288 288 288 288 288 288 288	6 M 385 384 306 376 413 366 337 413 366 383 391 406 350 339 391 406 400 400 400 400 400 400 400	341 341 341 341 341 341 341 341 341 341	(+/-5%) I M © 0 0 0 0 0 0 0 0 0 0 0 0 0	(+/-10%) 3 M 0 0 0 0 0 0 0 0 0 0 0 0 0	(+/-10%) 6 M 	(+/-10%) Pre-Crisis 	Sugar	Abyan Abyan Addaleh Addaleh Al Idolieda Al Idolieda Al Idolieda Al Idolieda Al Idolieda Al Mahweet Amran Dhamar Hadramout Hajja Ibb Laheg Mareb Rayma Sana'a Sana'a Sana'a Sana'a Coquertorate Governorate	Month 270 327 250 280 265 239 250 250 259 257 253 259 257 253 259 257 253 259 257 253 259 257 253 259 257 253 259 260 300 Current Month	265 324 250 253 253 250 250 250 250 250 250 250 250 250 250	3 M 250 310 243 255 225 250 250 250 250 250 255 250 250	6 M 278 278 278 278 278 278 278 278	214 214 214 214 214 214 214 214 214 214	(+/- 5%) I M 	(+/-10%) 3 M 	(+/-10%) 6 M - - - - - - - - - - - - - - - - - - -	(+/-10%) Pre-Crisis © © © © © © © © © © © © ©
Oil (Vegetable)	Abyan Abyan Addaleh Aldaleh Al Hodieda Al Hodieda Al Hodieda Al Hodieda Al Mahra Al	Month 348 353 325 388 359 384 350 311 324 349 339 338 319 338 319 338 319 338 360 361 353 366 361 358 380 Current Month 171	313 310 300 315 330 350 280 310 310 310 314 298 290 328 333 336 350 300 300 300 300 318	3 M 300 293 298 303 300 350 360 305 300 305 300 304 300 290 313 338 350 288 288 288 300 344 333 Previot 3 M 153	6 M 385 384 206 376 413 376 413 383 400 350 383 391 400 350 383 391 400 350 383 391 405 383 391 405 383 391 405 413 383 400 400 400 400 400 400 400 40	341 341 341 341 341 341 341 341 341 341	(+/- 5%) I M © 0 0 0 0 0 0 0 0 0 0 0 0 0	(+/-10%) 3 M 0 0 0 0 0 0 0 0 0 0 0 0 0	(+/-105) 6 M - - - - - - - - - - - - - - - - - - -	(+/-10%) Pre-Crisis 	Sugar	Abyan Addaleh Addaleh Al Bailha Al Hodieda Al Jawf Al Mahra Al Mahra Al Mahra Al Mahra Al Mahra Al Mahra Al Mahra Hadramout Hadramout Hagia Ibb Laheg Hagia Ibb Laheg Hagia Bibb Laheg Rayma Sa'ada Sana'a city Shabwa Soqatra Taiz	Month 270 327 280 280 280 280 250 250 250 259 257 253 253 253 293 270 300 275 253 300 275 253 300 275 253 300 275 253 300 275 253 300 275 253 300 275 253 300 275 253 300 275 253 300 275 253 263 263 263 263 263 263 263 263 263 26	265 324 250 253 253 255 250 250 250 250 250 250 250 250 250	3 M 250 310 243 255 225 250 250 250 250 250 250 250 250 250 250 253 300 258 253 300 258 263 300 Previot 3 M 288	6 M 256 278 278 278 278 278 278 277 246 246 246 246 247 267 248 249 267 248 249 267 248 249 258 247 267 267 267 267 267 267 267 26	214 214 214 214 214 214 214 214 214 214	(+/- 55%) I M 	(+/-10%) 3 M 	(+/-10%) 6 M - - - - - - - - - - - - - - - - - - -	(+/-10%) Pre-Crisis © © © © © © © © © © © © ©
Oil (Vegetable)	Abyan Abyan Addaleh Addaleh Al Idoileda Al Idoileda Al Idoileda Al Idoileda Al Idoileda Al Mahweet Amran Dhamar Haldramout Haldramout Haldramout Haldramout Haldramout Haldramout San'a cithy Shabva Soala Sana'a Cithy Shabva Soalac	Month 348 353 325 358 359 384 330 311 324 339 388 363 366 361 355 388 380	313 310 300 315 330 350 350 350 310 310 314 298 290 328 333 336 350 300 300 300 318 350 338	3 M 300 293 298 300 300 300 300 305 300 305 300 304 300 304 300 300 313 338 350 288 335 288 330 348 333 Previou 3 M	6 M 385 384 306 413 376 413 383 383 383 391 391 391 391 393 391 393 393	341 341 341 341 341 341 341 341 341 341	(*/- 5%) I M © © © 0 0 0 0 0 0 0 0 0 0 0 0 0	(+/-10%) 3 M 2 2 2 2 3 M 2 2 2 2 2 3 M 3 M	(+/-105) 6 M - - - - - - - - - - - - - - - - - - -	(+/-10%) Pre-Crisis 	Sugar	Abyan Abyan Addaleh Addaleh Al davif Al Iddieda Al Javif Al Hodieda Al Jawi Al Mahveet Amran Dhamar Hadramout Hadramout Haja Ibb Laheg Mareb Eayma Sa'ada Sana'a Sana'a City Shabva Soqatra Taiz	Month 270 327 250 280 265 239 250 250 259 257 253 259 257 253 259 257 253 259 257 253 259 257 253 259 257 251 253 269 260 300 Current Month	265 324 250 253 253 250 250 250 250 250 250 250 250 250 250	3 M 250 310 243 255 225 250 250 250 250 250 255 250 250	6 M 278 278 278 278 278 278 278 278	214 214 214 214 214 214 214 214 214 214	(+/- 5%) I M 	(+/-10%) 3 M 	(+/-10%) 6 M - - - - - - - - - - - - - - - - - - -	(+/-10%) Pre-Crisis © © © © © © © © © © © © ©
Oil (Vegetable)	Abyan Advaleh Addaleh Addaleh Aleman'a Cityan Addaleh Al Hodieda Al Jawf Al Mahweet Amran Dhamar Hadramout Hajja Ibb Ibb Ibb Ibb Ibb Ibb Ibb Ibb Ibb Ib	Month 348 353 325 388 359 381 350 311 324 339 338 319 338 319 338 319 345 360 361 366 361 358 380 Current Month 171 170 180	313 310 300 315 330 369 350 310 310 310 310 314 298 290 314 298 290 314 298 290 314 298 290 314 298 290 300 300 300 300 300 300 311 4 10 310 310 310 310 310 310 310 310 310	3 M 300 293 298 300 350 280 300 300 300 300 300 300 300 3	6 M 385 384 306 376 413 376 413 361 383 391 400 350 383 391 400 350 383 391 405 383 391 405 383 391 405 383 391 405 415 383 391 405 413 391 400 400 400 400 400 400 400 40	341 341 341 341 341 341 341 341 341 341	(+/- 5%) I M © 0 0 0 0 0 0 0 0 0 0 0 0 0	(+/-10%) 3 M 0 0 0 0 0 0 0 0 0 0 0 0 0	(+/-105) 6 M - - - - - - - - - - - - - - - - - - -	(+/-10%) Pre-Crisis 	Sugar	Abyan Abyan Addaleh Addaleh Al davif Al Hodieda Al Javif Al Hodieda Al Jawif Al Mahveet Al Mahveet Amran Dhamar Hadramout Hajja Ibb Laheg Mareb Eayma Sa'ada Sana'a city Shabva Soqatra Taiz Covernorati Abyan Addaleh Aden Al Baldha	Month 270 327 250 280 265 280 250 253 259 257 253 259 257 253 259 257 253 259 257 253 259 260 300 275 251 253 260 300 275 251 253 260 300 275 251 253 260 300 275 251 253 260 300 275 251 253 260 260 200 231	265 324 250 253 253 255 250 250 250 250 250 250 250 250 250	3 M 250 310 243 255 255 250 250 250 250 250 250	6 M 256 278 278 278 278 278 278 278 278	214 217 217 217 217 217	(+/- 55%) I M 	(+/-10%) 3 M 	(+/-10%) 6 M - - - - - - - - - - - - - - - - - - -	(+/-10%) Pre-Crisis © © © © © © © © © © © © ©
Oil (Vegetable)	Abyan Abyan Addaleh Addaleh Al Iddied Al Javif Al Mahra Al Mahra Al Mahra Dhamar Hadramout Hadja Dhb Laheg Mareb Rayma Sa'ada Sana'a city Shabva Soqatra Taiz Governorate Abyan Addaleh Aden Al Baidha Al Hodieda	Month 348 353 325 358 359 300 311 324 349 339 338 339 338 339 338 366 361 363 366 361 353 345 358 380 Current Month 171 170 187 170 187 190 158	313 310 300 315 330 350 280 310 314 298 298 298 298 330 310 314 298 299 328 333 336 350 300 318 350 300 318 350 300 318 350 300 318 350 300 318 350 300 318 350 300 318 350 300 318 350 300 318 310 310 310 310 310 310 310 310 310 310	3 M 300 293 298 300 350 280 300 300 300 300 300 300 300 3	6 M 385 384 306 376 413 366 413 383 383 400 350 383 383 383 383 383 383 383 38	341 341 >3137	(+/- 5%) I M © 0 0 0 0 0 0 0 0 0 0 0 0 0	(+/-10%) 3 M 0 0 0 0 0 0 0 0 0 0 0 0 0	(+/-105) 6 M - - - - - - - - - - - - - - - - - - -	(+/-10%) Pre-Crisis 	Sugar	Abyan Abyan Addaleh Aldaleh Al addich Al awf Al Molieda Al Jawf Al Mahra Al Mahra Al Mahra Al Mahra Al Marba Rayma Sa'ada Sana'a City Shabva Soqatra Taiz Governorati Abyan Addaleh Addaleh Addaleh Al Molieda	Month 270 327 250 280 265 239 250 250 259 257 253 293 270 300 275 251 253 293 270 300 275 251 253 269 260 300	265 324 250 250 253 255 250 250 250 250 250 250 250 250 250	3 M 250 310 243 255 255 255 250 250 250 250 250	6 M 276 278 278 234 246 246 247 247 247 247 247 247 247 247	214 217 217 217 217 217	(+/- 5%) I M 	(+/-10%) 3 M 	(+/-10%) 6 M - - - - - - - - - - - - - - - - - - -	(+/-10%) Pre-Crisis P P P P P P P P P P P P P
Oil (Vegetable)	Abyan Advaleh Addaleh Addaleh Aleman'a Cityan Addaleh Al Hodieda Al Jawf Al Mahweet Amran Dhamar Hadramout Hajja Ibb Ibb Ibb Ibb Ibb Ibb Ibb Ibb Ibb Ib	Month 348 353 325 388 359 381 350 311 324 339 338 319 338 319 338 319 345 360 361 366 361 358 380 Current Month 171 170 180	313 310 300 315 330 369 350 310 310 310 310 314 298 290 314 298 290 314 298 290 314 298 290 314 298 290 300 300 300 300 300 300 311 4 10 310 310 310 310 310 310 310 310 310	3 M 300 293 298 303 300 350 360 305 305 300 304 300 304 300 313 338 288 288 288 333 7 Previot 3 M 153 143 176 178	6 M 385 384 306 376 413 376 413 361 383 391 400 350 383 391 400 350 383 391 405 383 391 405 383 391 405 383 391 405 415 383 391 405 413 391 400 400 400 400 400 400 400 40	341 341 341 341 341 341 341 341 341 341	(+/- 5%) I M © 0 0 0 0 0 0 0 0 0 0 0 0 0	(+/-10%) 3 M 0 0 0 0 0 0 0 0 0 0 0 0 0	(+/-105) 6 M - - - - - - - - - - - - - - - - - - -	(+/-10%) Pre-Crisis 	Sugar	Abyan Abyan Addaleh Addaleh Al davif Al Hodieda Al Javif Al Hodieda Al Jawif Al Mahveet Al Mahveet Amran Dhamar Hadramout Hajja Ibb Laheg Mareb Eayma Sa'ada Sana'a city Shabva Soqatra Taiz Covernorati Abyan Addaleh Aden Al Baldha	Month 270 327 250 280 265 280 250 253 259 257 253 259 257 253 259 257 253 259 257 253 259 260 300 275 251 253 260 300 275 251 253 260 300 275 251 253 260 300 275 251 253 260 300 275 251 253 260 260 200 231	265 324 250 253 253 255 250 250 250 250 250 250 250 250 250	3 M 250 310 243 255 255 250 250 250 250 250 250	6 M 256 278 278 278 278 278 278 278 278	214 217 217 217 217 217	(+/- 55%) I M 	(+/-10%) 3 M 	(+/-10%) 6 M 	(+/-10%) Pre-Crisis © © © © © © © © © © © © ©
Oil (Vegetable)	Abyan Abyan Addaleh Addaleh Al Ididied Al Jawf Al Mahra Al Mahra Al Mahra Sa'ad Sana'a city Sa'ad Sana'a city Shabwa Soqatra Taiz Governorate Abyan Addaleh Aden Al Baidha Al Haidha Al Mahra Al Mahra	Month 348 353 325 358 359 300 311 324 349 339 338 339 338 339 338 345 366 361 353 366 361 353 345 358 380 Current Month 171 170 187 170 187 197 158 155 163 155 165 165 165 165	313 310 300 315 330 350 280 310 314 298 298 298 298 330 310 314 298 299 328 333 336 350 300 318 350 300 318 350 300 318 350 300 318 350 300 318 350 300 315 310 315 315 328 338 328 338 328 338 328 328 338 328 338 328 338 328 338 328 339 328 338 328 338 328 339 328 338 328 338 328 338 328 338 328 338 328 338 33	3 M 300 293 298 300 350 280 300 300 300 300 300 300 300 3	6 M 385 384 206 376 413 376 413 383 383 400 350 383 383 383 383 383 383 383 38	341 341 >3137	(+/- 5%) I M	(+/-10%) 3 M 0 0 0 0 0 0 0 0 0 0 0 0 0	(+/-103) 6 M - - - - - - - - - - - - - - - - - - -	(+/-10%) Pre-Crisis 	Sugar	Abyan Abyan Addaleh Addaleh Al daich Al Baitha Al Holieda Al Jawf Al Mahra Al Mahra Al Mahra Al Marba Rayma Sa'ada	Month 270 327 250 280 265 250 250 250 257 253 253 253 273 275 251 263 200 275 251 260 260 300 275 251 253 260 260 300 275 251 253 260 260 260 260 260 260 260 260 260 260	265 324 250 270 253 255 250 250 250 250 250 250 250 250 250	3 M 250 310 243 255 255 255 250 250 250 250 250	6 M 276 278 278 234 246 246 247 247 247 247 247 247 247 247	214 217 217 217 217 217 217 217	(+/- 5%) I M 	(+/-10%) 3 M 	(+/-10%) 6 M - - - - - - - - - - - - - - - - - - -	(+/-10%) Pre-Crisis
Oil (Vegetable)	Abyan Abyan Aladaleh Aladialeh Al Baidha Al Jawf Al Mahra Al Mahra Al Mahra Al Mahra Hadramout Hadja Dbb Laheg Hadja Hbb Laheg Hadja Hbb Laheg Rayma Sa'ada Sana'a Sana'a Sana'a Sana'a Sana'a Chyan Shabwa Soqatra Taiz Bovernorate Abyan Adaleh Adaleh Adaleh Adaleh Adaleh Adaleh Adaleh Adaleh Adaleh Adaleh Adaleh Al Hodieda Al Hodieda	Month 348 353 325 388 359 380 311 324 339 338 319 338 319 349 339 343 345 360 361 355 360 361 358 380 Current Month 171 170 180 155 163	313 310 300 315 330 350 280 310 310 314 298 290 328 333 330 328 333 350 300 300 300 300 300 300 300 318 350 338 350 338 350 300 300 300 300 300 300 300 300 300	3 M 300 293 298 300 300 300 300 300 300 300 30	6 M 385 384 306 413 376 413 376 413 376 413 383 383 383 383 383 383 383 3	341 341	(+/- 5%) I M © 0 0 0 0 0 0 0 0 0 0 0 0 0	(+/-10%) 3 M 0 0 0 0 0 0 0 0 0 0 0 0 0	(+/-105) 6 M - - - - - - - - - - - - - - - - - - -	(+/-10%) Pre-Crisis 	Lee Ban S	Abyan Abyan Addaleh Addaleh Al Idolieda Al Isolieda Al Isolieda Al Isolieda Al Mahveet Amran Dhamar Hadramout Hajja Ibb Laheg Mareb Rayma Sana'Sana'	Month 270 327 250 280 255 255 255 255 255 255 255 255 255 25	265 324 250 250 253 250 250 250 250 250 250 250 250 250 250	3 M 250 310 243 255 255 250 250 250 250 250 250	6 M 278 278 278 278 278 278 277 267 267 267 267 267 267 267	214 217 217 217 217 217 217 217 217	(+/- 55%) I M 	(+/-10%) 3 M 	(+/-10%) 6 M 	(+/-10%) Pre-Crisis © © © © © © © © © (+/-10%) Pre-Crisis = = = © © © © © © © © © © © © ©
Oil (Vegetable)	Abyan Abyan Addaleh Addaleh Al Ididied Al Jawf Al Mahra Al Mahra Al Mahra Sa'ad Sana'a city Sa'ad Sana'a city Shabwa Soqatra Taiz Governorate Abyan Addaleh Aden Al Baidha Al Haidha Al Mahra Al Mahra	Month 348 353 325 358 359 300 311 324 349 339 338 339 338 339 338 345 366 361 353 366 361 353 345 358 380 Current Month 171 170 187 170 187 197 158 155 163 155 165 165 165 165	313 310 300 315 330 350 280 310 314 298 298 298 298 330 310 314 298 299 328 333 336 350 300 318 350 300 318 350 300 318 350 300 318 350 300 318 350 300 315 310 315 315 328 338 328 338 328 338 328 328 338 328 338 328 338 328 338 328 339 328 338 328 338 328 339 328 338 328 338 328 338 328 338 328 338 328 338 33	3 M 300 293 298 300 350 280 300 300 300 300 300 300 300 3	6 M 385 384 206 376 413 376 413 383 383 400 350 383 383 383 383 383 383 383 38	341 341 >3137	(+/- 5%) I M	(+/-10%) 3 M 9 9 9 9 9 9 9 9 9 9 9 9 9	(+/-103) 6 M - - - - - - - - - - - - - - - - - - -	(+/-10%) Pre-Crisis 	Lee Ban S	Abyan Abyan Addaleh Addaleh Al daich Al Baitha Al Hoideda Al Jawf Al Mahra Al Mahra Al Mahra Al Marba Rayma Sa'ada	Month 270 327 250 280 265 250 250 250 257 253 253 253 273 275 251 263 200 275 251 260 260 300 275 251 253 260 260 300 275 251 253 260 260 260 260 260 260 260 260 260 260	265 324 250 270 253 255 250 250 250 250 250 250 250 250 250	3 M 250 310 243 255 255 255 250 250 250 250 250	6 M 276 278 278 234 246 246 247 247 247 247 247 247 247 247	214 217 217 217 217 217 217 217	(+/- 55%) I M 	(+/-10%) 3 M 	(+/-10%) 6 M - - - - - - - - - - - - - - - - - - -	(+f-10%) Pre-Crisis © © © © © © © © (+f-10%) Pre-Crisis = = = = = = = = = = = = =
Oil (Vegetable)	Abyan Abyan Abyan Addaleh Aladi Aladi Aladi Aladi Aladi Aladi Aladi Bahweet Amran Dhamar Hadramout Hajja Ibb Laheg Hajja Ibb Laheg Hajja Ibb Laheg Rayma Sa'ada Sana'a city Shabwa Sana'a city Abyan Addaleh Aden Al Baidha Al Hodieda Al Hodieda Al Mahweat Hadramout Hajja	Month 348 353 325 388 359 380 311 324 339 338 319 345 360 363 366 361 353 345 360 363 366 361 353 363 366 361 353 363 366 361 353 363 364 353 363 364 353 363 364 37 380 Current Month 170 187 190 155 160 155 166 <td>313 310 300 315 330 350 280 310 310 314 298 290 328 333 330 328 333 330 300 300 300 300 300 300 300 30</td> <td>3 M 300 293 298 300 350 360 360 300 300 300 300 304 300 300 30</td> <td>6 M 385 384 305 376 413 366 413 361 400 350 339 391 406 405 339 391 391 405 383 391 391 391 391 391 391 393 391 391</td> <td>341 341</td> <td>(+/- 5%) I M</td> <td>(+/-10%) 3 M 0 0 0 0 0 0 0 0 0 0 0 0 0</td> <td>(+/-105) 6 M - - - - - - - - - - - - - - - - - - -</td> <td>(+/-10%) Pre-Crisis </td> <td>Lee Ban S</td> <td>Abyan Abyan Addaleh Addaleh Al lodieda Al lodieda Al lodieda Al lodieda Al Mahveet Anran Dhamar Hajia Ibb Laheg Mareb Hadramout Hajia Ibb Laheg Mareb Rayma Sana'A Sana'a Sana'Sana'</td> <td>Month 270 327 250 253 253 253 253 253 253 253 253 253 253</td> <td>265 324 250 270 253 250 250 250 250 250 250 250 250 250 250</td> <td>3 M 250 310 243 255 255 250 250 250 250 250 250</td> <td>6 M 278 278 278 278 278 278 278 278</td> <td>214 217 217 217 217 217 217 217 217</td> <td>(+/- 5%) I M </td> <td>(+/-10%) 3 M </td> <td>(+/-10%) 6 M - - - - - - - - - - - - - - - - - - -</td> <td>(+/-10%) Pre-Crisis Pre</td>	313 310 300 315 330 350 280 310 310 314 298 290 328 333 330 328 333 330 300 300 300 300 300 300 300 30	3 M 300 293 298 300 350 360 360 300 300 300 300 304 300 300 30	6 M 385 384 305 376 413 366 413 361 400 350 339 391 406 405 339 391 391 405 383 391 391 391 391 391 391 393 391 391	341 341	(+/- 5%) I M	(+/-10%) 3 M 0 0 0 0 0 0 0 0 0 0 0 0 0	(+/-105) 6 M - - - - - - - - - - - - - - - - - - -	(+/-10%) Pre-Crisis 	Lee Ban S	Abyan Abyan Addaleh Addaleh Al lodieda Al lodieda Al lodieda Al lodieda Al Mahveet Anran Dhamar Hajia Ibb Laheg Mareb Hadramout Hajia Ibb Laheg Mareb Rayma Sana'A Sana'a Sana'Sana'	Month 270 327 250 253 253 253 253 253 253 253 253 253 253	265 324 250 270 253 250 250 250 250 250 250 250 250 250 250	3 M 250 310 243 255 255 250 250 250 250 250 250	6 M 278 278 278 278 278 278 278 278	214 217 217 217 217 217 217 217 217	(+/- 5%) I M 	(+/-10%) 3 M 	(+/-10%) 6 M - - - - - - - - - - - - - - - - - - -	(+/-10%) Pre-Crisis Pre
Oil (Vegetable)	Abyan Abyan Addaleh Aldaleh Al Itodieda Al Itodieda Al Itodieda Al Mahveet Amran Dhamar Hadramout Hajja Ibb Laheg Mareb Rayma Sada Sana'a city Shabwa Sana'a city Shabwa Sana'a city Shabwa Sana'a city Shabwa Sana'a city Shabwa Sana'a city Shabwa Sana'a city Shabwa Soqatra Taiz Governorate Abyan Addaleh Addal	Month 348 353 325 388 359 384 339 349 339 349 339 345 360 361 355 363 364 365 366 361 358 380 Current Month 171 170 187 190 155 163 155 163 155 163 155 163 155 166 184 185	313 310 300 315 330 350 280 310 314 298 290 328 331 310 314 298 290 328 333 336 350 300 318 350 300 318 350 300 318 350 300 318 350 300 318 350 300 315 310 315 328 333 338 328 338 328 328 333 328 328	3 M 300 293 298 303 300 350 360 305 300 305 300 304 300 304 300 290 313 338 288 288 288 288 288 288 333 70 280 344 330 350 280 304 300 300 300 300 300 300 30	6 M 385 387 387 376 377 376 413 360 413 360 383 383 383 391 391 391 391 391 391 391 39	341 341 341	(+/- 5%) I M © 0 0 0 0 0 0 0 0 0 0 0 0 0	(+/-10%) 3 M 9 9 9 9 9 9 9 9 9 9 9 9 9	(+/-103) 6 M - - - - - - - - - - - - - - - - - - -	(+/-10%) Pre-Crisis 	Sugar	Abyan Abyan Addaleh Addaleh Al Idodieda Al Idodieda Al Idodieda Al Mahveet Al Mahveet Al Mahveet Al Mahveet Hadramout Hajja Ibb Laheg Mareb Laheg Mareb San'a city Shabva San'a city Adaleh Adaleh Adaleh Adaleh Adaleh Adaleh Adaleh Adan Al Javí Al Javí Al Javí Al Javí Al Javí Hajja Dhamar	Month 270 327 250 280 250 253 259 257 253 259 257 253 293 270 300 275 251 253 293 270 300 275 251 253 293 270 300 275 251 253 293 270 300 275 251 253 293 270 300 275 251 253 293 270 300 275 251 253 293 270 300 275 251 253 293 270 300 275 251 253 293 260 300 275 251 253 293 260 300 275 251 253 293 260 300 275 251 253 293 260 200 201 21 25 25 25 25 25 25 25 25 25 25 25 25 25	265 324 250 253 250 250 250 250 250 250 250 250 250 250	3 M 250 310 243 255 225 250 250 250 250 250 250	6 M 6 M 278 278 278 278 278 278 278 278	214 217 217 217 217 217 217 217 217 217 217 217 217 217 217	(+/- 5%) I M 	(+/-10%) 3 M 	(+/-10%) 6 M - - - - - - - - - - - - - - - - - - -	(+f-10%) Pre-Crisis P P P P P P P P P P P P P
Oil (Vegetable)	Abyan Abyan Abyan Addaleh Aladi Aladi Aladi Aladi Aladi Aladi Aladi Bahweet Amran Dhamar Hadramout Hajja Ibb Laheg Hajja Ibb Laheg Hajja Ibb Laheg Rayma Sa'ada Sana'a city Shabwa Sana'a city Abyan Addaleh Aden Al Baidha Al Hodieda Al Hodieda Al Mahweat Hadramout Hajja	Month 348 353 325 388 359 380 311 324 339 338 319 345 360 363 366 361 353 345 360 363 366 361 353 363 366 361 353 363 366 361 353 363 364 353 363 364 353 363 364 37 380 Current Month 170 187 190 155 160 155 166 <td>313 310 300 315 330 269 350 280 310 314 298 290 328 333 336 350 300 300 300 300 300 300 300 300 300</td> <td>3 M 300 293 298 300 350 360 360 300 300 300 300 304 300 300 30</td> <td>6 M 385 384 306 376 376 376 376 376 376 376 37</td> <td>341 341 341 341 341 341 341 341</td> <td>(+/- 5%) I M</td> <td>(+/-10%) 3 M 9 9 9 9 9 9 9 9 9 9 9 9 9</td> <td>(+/-105) 6 M - - - - - - - - - - - - - - - - - - -</td> <td>(+/-10%) Pre-Crisis </td> <td>Lee Ban S</td> <td>Abyan Abyan Addaleh Addaleh Al alodiéd Al Isoliéda Al Isoliéda Al Isoliéda Al Mahveet Anran Dhamar Hadramout Hajja Ibb Laheg Mareb Sanda Sana'Sana'</td> <td>Month 270 327 250 280 255 255 255 255 255 255 255 255 255 25</td> <td>265 324 250 250 253 250 250 250 250 250 250 250 250 250 250</td> <td>3 M 250 310 243 255 255 255 250 250 250 250 250</td> <td>6 M 276 278 278 234 246 247 246 247 247 247 247 247 247 247 247</td> <td>214 217 217 217 217 217 217 217 217</td> <td>(+/- 5%) I M </td> <td>(+/-10%) 3 M </td> <td>(+/-10%) 6 M - - - - - - - - - - - - - - - - - - -</td> <td>(+/-10%) Pre-Crisis Pre</td>	313 310 300 315 330 269 350 280 310 314 298 290 328 333 336 350 300 300 300 300 300 300 300 300 300	3 M 300 293 298 300 350 360 360 300 300 300 300 304 300 300 30	6 M 385 384 306 376 376 376 376 376 376 376 37	341 341 341 341 341 341 341 341	(+/- 5%) I M	(+/-10%) 3 M 9 9 9 9 9 9 9 9 9 9 9 9 9	(+/-105) 6 M - - - - - - - - - - - - - - - - - - -	(+/-10%) Pre-Crisis 	Lee Ban S	Abyan Abyan Addaleh Addaleh Al alodiéd Al Isoliéda Al Isoliéda Al Isoliéda Al Mahveet Anran Dhamar Hadramout Hajja Ibb Laheg Mareb Sanda Sana'Sana'	Month 270 327 250 280 255 255 255 255 255 255 255 255 255 25	265 324 250 250 253 250 250 250 250 250 250 250 250 250 250	3 M 250 310 243 255 255 255 250 250 250 250 250	6 M 276 278 278 234 246 247 246 247 247 247 247 247 247 247 247	214 217 217 217 217 217 217 217 217	(+/- 5%) I M 	(+/-10%) 3 M 	(+/-10%) 6 M - - - - - - - - - - - - - - - - - - -	(+/-10%) Pre-Crisis Pre
Oil (Vegetable)	Abyan Abyan Addaleh Addaleh Al Baidha Al Hodieda Al Jawf Al Moliveat Anran Dhamar Hadramout Hajja Libe Sada Sana'a Sana'a City Shabwa Soqatra Taiz Soqatra Taiz Soqatra Taiz Addaleh Adden Al Baidha Al Holiveat Al Moliveat Al Moliveat Anran Dhamar Hadramout Hajja Libe Sada Sana'a Sana'a City Shabwa Soqatra Taiz Shabwa Soqatra Shabwa Soqatra Taiz Shabwa Soqatra Taiz Shabwa Soqatra Taiz Shabwa Shabwa Shabwa Shaba Sha	Month 348 353 325 388 359 384 339 349 339 388 363 366 361 355 363 366 361 353 366 361 353 366 361 353 363 366 361 353 363 366 361 353 363 364 365 366 361 358 380 Current Month 171 170 187 190 155 163 155 163 155 </td <td>313 310 300 315 330 280 310 310 314 298 290 328 333 336 350 300 300 300 300 300 300 300 300 300</td> <td>3 M 3 00 293 298 300 300 350 300 300 300 300 300</td> <td>6 M 385 387 387 376 377 376 413 360 413 360 383 383 383 380 391 391 391 391 391 393 393 393</td> <td>341 341 341 341 341 341 341 341</td> <td>(+/- 5%) I M © 0 0 0 0 0 0 0 0 0 0 0 0 0</td> <td>(+/-10%) 3 M 9 9 9 9 9 9 9 9 9 9 9 9 9</td> <td>(+/-105) 6 M - - - - - - - - - - - - - - - - - - -</td> <td>(+/-10%) Pre-Crisis </td> <td>Lee Ban S</td> <td>Abyan Abyan Addaleh Addaleh Al daidh Al Iadida Al Iawf Al Mahra Al Mahra Al Mahra Al Mahra Al Mahra Labeg Mareb Sa'ada Sana'a city Shabwa Sana'a city Shabwa Sana'a city Shabwa Sana'a city Shabwa Sana'a city Shabwa Sana'a city Shabwa Sana'a city Adyan Addaleh Adaleh Adaleh Adaleh Adaleh Adaleh Adaleh Adaleh Adaleh Adaleh Adaleh Adaleh Adaleh Adaleh Adaleh Adana Al Jawf Al Baidha Al Jawf Al Baidha Al Jawf Al Baidha Al Jawf Al Baidha Al Jawf Anran Dhamar</td> <td>Month 270 327 250 280 250 253 259 257 253 259 257 253 293 270 300 275 251 253 293 270 300 275 251 253 293 270 300 275 251 253 293 270 300 275 251 253 293 270 300 275 251 253 293 270 300 275 251 253 293 270 300 275 251 253 293 270 300 275 251 253 293 260 300 275 251 253 293 260 300 275 251 253 293 260 300 275 251 253 293 260 200 201 21 25 25 25 25 25 25 25 25 25 25 25 25 25</td> <td>265 324 250 253 250 250 250 250 250 250 250 250 250 250</td> <td>3 M 250 310 243 255 225 250 250 250 250 250 250</td> <td>6 M 6 M 278 278 278 278 278 278 278 278</td> <td>Pre-Crisis 214 217 217 217 217 217 217 217 217 217 217 217 217 217 217 217 217 <td>(+/- 5%) I M </td><td>(+/-10%) 3 M </td><td>(+/-10%) 6 M </td><td>(+/-10%) Pre-Crisis Pre</td></td>	313 310 300 315 330 280 310 310 314 298 290 328 333 336 350 300 300 300 300 300 300 300 300 300	3 M 3 00 293 298 300 300 350 300 300 300 300 300	6 M 385 387 387 376 377 376 413 360 413 360 383 383 383 380 391 391 391 391 391 393 393 393	341 341 341 341 341 341 341 341	(+/- 5%) I M © 0 0 0 0 0 0 0 0 0 0 0 0 0	(+/-10%) 3 M 9 9 9 9 9 9 9 9 9 9 9 9 9	(+/-105) 6 M - - - - - - - - - - - - - - - - - - -	(+/-10%) Pre-Crisis 	Lee Ban S	Abyan Abyan Addaleh Addaleh Al daidh Al Iadida Al Iawf Al Mahra Al Mahra Al Mahra Al Mahra Al Mahra Labeg Mareb Sa'ada Sana'a city Shabwa Sana'a city Shabwa Sana'a city Shabwa Sana'a city Shabwa Sana'a city Shabwa Sana'a city Shabwa Sana'a city Adyan Addaleh Adaleh Adaleh Adaleh Adaleh Adaleh Adaleh Adaleh Adaleh Adaleh Adaleh Adaleh Adaleh Adaleh Adaleh Adana Al Jawf Al Baidha Al Jawf Al Baidha Al Jawf Al Baidha Al Jawf Al Baidha Al Jawf Anran Dhamar	Month 270 327 250 280 250 253 259 257 253 259 257 253 293 270 300 275 251 253 293 270 300 275 251 253 293 270 300 275 251 253 293 270 300 275 251 253 293 270 300 275 251 253 293 270 300 275 251 253 293 270 300 275 251 253 293 270 300 275 251 253 293 260 300 275 251 253 293 260 300 275 251 253 293 260 300 275 251 253 293 260 200 201 21 25 25 25 25 25 25 25 25 25 25 25 25 25	265 324 250 253 250 250 250 250 250 250 250 250 250 250	3 M 250 310 243 255 225 250 250 250 250 250 250	6 M 6 M 278 278 278 278 278 278 278 278	Pre-Crisis 214 217 217 217 217 217 217 217 217 217 217 217 217 217 217 217 217 <td>(+/- 5%) I M </td> <td>(+/-10%) 3 M </td> <td>(+/-10%) 6 M </td> <td>(+/-10%) Pre-Crisis Pre</td>	(+/- 5%) I M 	(+/-10%) 3 M 	(+/-10%) 6 M 	(+/-10%) Pre-Crisis Pre
Oil (Vegetable)	Abyan Abyan Abyan Addaleh Aldaleh Al Isdiida Al Isdiida Al Isdiida Al Isdiida Al Mahra Al Mahra Admark Bayna Sa'ada Sana'a city Shabva Sayatra Taiz Governorate Abyan Addaleh Adaen Al Hadida Al Hadida Al Haida Al Haidra March Labeg Abyan Addaleh Adaen Al Haidra Al Haidra	Month 348 348 353 325 350 350 311 324 349 339 338 339 338 345 366 361 353 366 361 353 365 368 365 361 171 170 187 170 187 170 187 170 187 155 163 155 163 155 166 188 185 165 165 165 200 157 211	313 310 300 315 330 350 280 310 314 298 290 328 331 310 314 298 290 328 333 336 350 300 300 318 350 300 318 350 300 318 350 300 318 350 300 315 328 333 338 350 300 315 328 333 338 350 300 315 328 333 338 350 300 315 328 333 338 350 300 315 328 333 338 350 300 315 328 333 336 328 333 336 328 333 336 328 337 300 328 333 336 350 300 315 328 333 336 350 300 315 328 333 336 350 300 315 328 333 336 350 300 315 328 333 338 350 300 315 328 333 338 350 300 300 318 350 300 318 350 300 318 350 300 318 350 300 318 350 300 318 350 300 318 350 300 318 350 300 318 350 300 318 350 300 318 350 300 318 350 310 318 350 300 318 350 310 318 350 310 318 350 310 318 350 315 315 315 315 315 315 315 315 315 315	3 M 300 293 298 303 300 350 360 360 300 300 300 313 338 288 288 288 288 288 330 288 288 333 350 288 288 333 350 288 350 300 313 3350 280 300 300 313 3350 280 300 300 300 300 300 313 3350 280 300 300 300 300 300 300 300 3	6 M 385 384 306 376 413 366 413 366 413 360 377 383 391 400 350 383 391 400 350 383 391 400 350 383 391 405 383 391 405 383 391 405 383 391 405 383 391 405 383 391 405 383 391 405 383 391 405 415 383 391 405 415 383 391 405 415 383 391 405 415 383 391 405 415 383 391 405 415 383 383 385 383 385 385 385 38	341 341 341 341 341 341 341 341	(4/- 5%) I M	(+/-10%) 3 M 9 9 9 9 9 9 9 9 9 9 9 9 9	(+/-105) 6 M - - - - - - - - - - - - - - - - - - -	(+/-10%) Pre-Crisis 	Lee Ban S	Abyan Abyan Addaleh Addaleh Al alodied Al Isolieda Al Isolieda Al Isolieda Al Mareb Hadramout Hajja Ibb Laheg Mareb Rayma Sana'Sana'	Month 270 327 250 280 265 250 250 250 257 253 259 257 253 253 293 270 300 275 251 203 200 275 251 203 200 275 251 203 200 200 200 200 200 200 103 200 163 163 163 163 163 163 163 163 163 163	265 324 250 270 253 250 250 250 250 250 250 250 250 250 250	3 M 250 310 243 255 255 250 250 250 250 250 250	6 M 256 278 278 278 278 278 278 278 278	214 217 217 217 217 217 217 217 217 217 217 217 217 217 217	(+/- 5%) I M 	(+/-10%) 3 M 	(+/-10%) 6 M 	(+f-10%) Pre-Crisis Pre
Oil (Vegetable)	Abyan Abyan Addaleh Addaleh Al Hoidida Al Jawf Al Mahra Sa'ada Sana'a City Shabwa Sociatra Teiz Covernorate Adyan Addaleh Aden Al Baidha Al Hoidida Al Jawf Al Mahra	Month 348 353 325 388 359 384 339 349 339 388 363 366 361 355 363 366 361 353 366 361 353 366 361 353 363 366 361 353 363 366 361 353 363 364 365 366 361 358 380 Current Month 171 170 187 190 155 163 155 163 155 </td <td>313 310 300 315 330 280 310 310 314 298 290 328 333 336 350 300 300 300 300 300 300 300 300 300</td> <td>3 M 3 00 293 298 300 300 350 300 300 300 300 300</td> <td>6 M 385 387 387 376 377 376 413 360 413 360 383 383 383 380 391 391 391 391 391 393 393 393</td> <td>341 341 341 341 341 341 341 341</td> <td>(+/- 5%) I M © 0 0 0 0 0 0 0 0 0 0 0 0 0</td> <td>(+/-10%) 3 M 9 9 9 9 9 9 9 9 9 9 9 9 9</td> <td>(+/-105) 6 M - - - - - - - - - - - - - - - - - - -</td> <td>(+/-10%) Pre-Crisis </td> <td>Lee Ban S</td> <td>Abyan Advaleh Addaleh Addaleh Aldaleh Aldaleh Aldaleh Al Hodidod Al Jawf Al Mahra Al Marah Sa'ada Sana'a city Shabwa Soqatra Taiz Covernorati Al Baidha Al Mahra Hadramout Hajja Hadramout Hajja Laheg Mareb Rayma Sa'ada</td> <td>Month 270 327 250 280 255 255 257 253 253 293 277 253 293 270 300 275 251 203 200 275 251 203 200 275 251 203 200 275 251 203 200 275 251 203 200 275 251 203 200 200 201 201 200 200 200 200 200 200</td> <td>265 324 250 250 253 250 250 250 250 250 250 250 250 250 250</td> <td>3 M 250 310 243 255 225 250 250 250 250 250 250</td> <td>6 M 6 M 278 278 278 278 278 278 278 278</td> <td>Pre-Crisis 214 217 217 217 217 217 217 217 217 217 217 217 217 217 217 217 217 <td>(+/- 5%) I M </td><td>(+/-10%) 3 M </td><td>(+/-10%) 6 M </td><td>(+/-10%) Pre-Crisis Pre</td></td>	313 310 300 315 330 280 310 310 314 298 290 328 333 336 350 300 300 300 300 300 300 300 300 300	3 M 3 00 293 298 300 300 350 300 300 300 300 300	6 M 385 387 387 376 377 376 413 360 413 360 383 383 383 380 391 391 391 391 391 393 393 393	341 341 341 341 341 341 341 341	(+/- 5%) I M © 0 0 0 0 0 0 0 0 0 0 0 0 0	(+/-10%) 3 M 9 9 9 9 9 9 9 9 9 9 9 9 9	(+/-105) 6 M - - - - - - - - - - - - - - - - - - -	(+/-10%) Pre-Crisis 	Lee Ban S	Abyan Advaleh Addaleh Addaleh Aldaleh Aldaleh Aldaleh Al Hodidod Al Jawf Al Mahra Al Marah Sa'ada Sana'a city Shabwa Soqatra Taiz Covernorati Al Baidha Al Mahra Hadramout Hajja Hadramout Hajja Laheg Mareb Rayma Sa'ada	Month 270 327 250 280 255 255 257 253 253 293 277 253 293 270 300 275 251 203 200 275 251 203 200 275 251 203 200 275 251 203 200 275 251 203 200 275 251 203 200 200 201 201 200 200 200 200 200 200	265 324 250 250 253 250 250 250 250 250 250 250 250 250 250	3 M 250 310 243 255 225 250 250 250 250 250 250	6 M 6 M 278 278 278 278 278 278 278 278	Pre-Crisis 214 217 217 217 217 217 217 217 217 217 217 217 217 217 217 217 217 <td>(+/- 5%) I M </td> <td>(+/-10%) 3 M </td> <td>(+/-10%) 6 M </td> <td>(+/-10%) Pre-Crisis Pre</td>	(+/- 5%) I M 	(+/-10%) 3 M 	(+/-10%) 6 M 	(+/-10%) Pre-Crisis Pre
Oil (Vegetable)	Abyan Abyan Addaleh Aldaleh Al Itodieda Al Jawf Al Mahra Al Mahra Dhamar Hadramout Hajja Ibb Labeg Mareb Sa'ada San'a city Shabwa San'a city Shabwa	Month 348 353 325 358 359 360 311 324 339 338 339 338 339 338 360 363 366 361 353 345 363 366 361 363 365 363 365 363 364 363 365 363 365 363 364 365 363 364 370 380 380 380 380 381 355 363 355 360 355 363	313 310 300 315 330 350 280 310 314 298 290 328 331 310 314 298 290 328 333 336 350 300 318 350 300 318 350 300 318 350 300 318 350 300 318 350 300 315 350 300 315 328 333 338 350 300 315 328 333 338 350 300 315 328 333 338 350 300 315 328 333 338 350 300 315 328 333 338 350 300 315 328 333 338 350 300 315 328 333 338 350 300 315 328 333 338 350 300 315 328 333 338 350 300 315 300 310 311 314 350 300 315 300 315 300 315 300 311 314 350 300 300 318 350 300 318 350 300 318 350 300 318 350 300 318 350 300 318 350 300 318 350 300 318 350 300 318 350 300 318 350 300 318 350 300 318 350 300 318 350 300 318 350 300 318 350 300 318 350 300 318 350 300 318 350 300 318 350 310 3118 350 300 318 350 310 3118 350 300 318 350 310 318 350 310 318 350 318 350 300 318 350 318 350 317 318 350 300 318 350 318 350 317 318 350 318 350 318 350 317 317 317 317 317 317 317 317 317 317	3 M 300 293 298 303 300 350 360 360 305 300 300 304 300 304 300 311 338 288 288 288 288 288 333 288 288	6 M 385 385 387 376 376 376 376 376 376 376 37	341 341 341 341 341 341 341 341	(+/- 5%) I M © 0 0 0 0 0 0 0 0 0 0 0 0 0	(+/-10%) 3 M 9 9 9 9 9 9 9 9 9 9 9 9 9	(+/-105) 6 M - - - - - - - - - - - - - - - - - - -	(+/-10%) Pre-Crisis 	Lee Ban S	Abyan Abyan Adalaeh Adalaeh Al david Al Javif Al Hodieda Al Javif Al Mahveet Amran Dhamar Hadramout Hajja Ibb Laheg Rayma Sa'ada Sana'a city Shabwa Sana'a city Shabwa	Month 270 327 250 280 255 259 257 253 259 257 253 293 270 300 275 251 253 209 260 300 275 251 253 209 260 300 275 251 251 253 209 260 300 275 251 251 251 251 251 251 251 251 251 25	265 324 250 250 253 250 250 250 250 250 250 250 250 250 250	3 M 250 310 243 255 225 250 250 250 250 250 250	6 M 256 278 278 278 278 278 278 278 278	214 217 217 217 217 217 217 217 217 217 217 217 217 217 217 217	(+/- 5%) I M 	(+/-10%) 3 M 	(+/-10%) 6 M - - - - - - - - - - - - - - - - - - -	(+/-10%) Pre-Crisis © © © © © © © © © © © © ©
Oil (Vegetable)	Abyan Advaleh Advaleh Advaleh Advaleh Alaidha Al Hodidad Al Jawf Al Hodidad Al Jawf Al Molweet Amran Dhamar Hadramout Hajja Ibb Laheg Mareb Rayma Sana'a City Shawa Soqatra Taiz Sana'a Addah Adah A	Month 348 353 325 358 359 384 339 344 339 388 319 345 363 366 361 355 363 366 361 363 366 361 353 380 Current Month 171 170 187 190 155 163 155 163 155 163 155 163 155 163 155 163 188 185 165 200 157 2117	313 310 300 315 330 350 280 310 310 314 298 298 298 298 328 330 300 300 318 350 300 300 318 350 300 300 318 350 300 300 318 350 300 300 318 350 300 300 315 328 338 350 300 315 328 338 350 300 300 315 328 338 350 300 300 315 328 338 350 300 315 328 338 350 300 315 328 338 350 300 315 328 338 350 300 315 328 338 350 300 300 315 328 338 350 300 300 315 328 338 350 300 300 310 310 310 311 314 298 298 328 333 338 350 300 300 300 300 300 300 300 300 300	3 M 3 00 293 298 300 300 350 300 300 300 300 300	6 M 385 384 306 376 376 376 376 376 376 376 37	341 341 341 341 341 341 341 341	(+/- 5%) I M © 0 0 0 0 0 0 0 0 0 0 0 0 0	(+/-10%) 3 M 9 9 9 9 9 9 9 9 9 9 9 9 9	(+/-105) 6 M - - - - - - - - - - - - - - - - - - -	(+/-10%) Pre-Crisis 	Lee Ban S	Abyan Abyan Addaleh Addaleh Al daidh Al Hodieda Al Hodieda Al Hodieda Al Mahweet Amran Dhamar Hadramout Hajja Ibb Laheg Mareb Sa'ada Sana'a city Shabwa Sana'a city Shabwa Sana'a city Shabwa Sana'a city Abyan Addaleh Aden Al Javí Adaleh Adar Adaleh Adar Al Javí Adaleh Adar Al Javí Adar Al Javí Al Javí Al Javí Al Javí Al Javí Al Javí Al Javí Al Javí Al Javí Al Javí Anran Dhamar	Month 270 327 250 280 250 253 259 257 253 259 257 253 253 270 300 275 251 253 270 300 275 251 253 263 260 300 275 251 253 260 300 275 251 253 260 300 275 251 253 260 300 275 251 253 260 300 275 251 253 260 300 275 251 253 260 300 275 250 300 20 20 163 163 200 250 300	265 324 250 253 250 250 250 250 250 250 250 250 250 250	3 M 250 310 243 255 225 250 250 250 250 250 250	6 M 6 M 278 278 278 278 278 278 277 267 267 248 269 267 248 269 267 267 267 267 267 267 267 267	214 217 217 217 217 217 217 217 217 217 217 217 217 217 217	(+/- 5%) I M 	(+/-10%) 3 M 	(+/-10%) 6 M 	(+/-10%) Pre-Crisis Pre



Yemen Market Watch Report

Issue No. 9

January 2017

Page 7